

LISTING PROSPECTUS

Listing of EUR 30,000,000 4.25 per cent Bonds due 2023

Baltic Horizon Fund

(a closed-ended contractual investment fund registered in the Republic of Estonia)

On 8 May 2018, Baltic Horizon Fund (the "Issuer" or the "Fund") issued unsecured fixed rate bonds with an aggregate amount of EUR 30,000,000 (the "Bonds") to eligible counterparties and professional clients (each as defined in Directive 2014/65/EU, as amended). The Bonds were offered in a minimum subscription amount of EUR 100,000 and they are represented by units in denominations of EUR 1,000. The Bonds carry a fixed rate interest of 4.25 per cent per annum. The ISIN code of the Bonds is EE3300111467. This document (this document and the documents incorporated herein by reference jointly referred to as the "Listing Prospectus") has been prepared solely for the purpose of the admission of the Bonds to trading on the official list of Nasdaq Tallinn AS ("Nasdaq Tallinn") and does not constitute any offering of the Bonds.

This Listing Prospectus has been drawn up in accordance with the Securities Market Act of Estonia and the Commission Regulation (EC) No 809/2004 of 29 April 2004 implementing the Prospectus Directive, as amended (the "Prospectus Regulation"), in application of the Annexes V, XV and XXII thereof. This Listing Prospectus has been approved as such under the registration number 4.3-4.9/3764 by the Estonian Financial Supervisory Authority (Finantsinspektsioon) (the "EFSA"), in its capacity as the competent authority in the Republic of Estonia. Registration of the Listing Prospectus in the EFSA does not mean that the EFSA has controlled the correctness of the information presented in this Listing Prospectus.

Application has been made for the Bonds to be admitted to trading on a regulated market on Nasdaq Tallinn (the "Listing") and the Listing is expected to take place on or about 30 August 2018.

Besides filing this Listing Prospectus with the EFSA and the application to Nasdaq Tallinn, neither the Issuer nor the Sole Bookrunner (defined hereafter) has taken any action, nor will it take any action to render the public offer of the Bonds or their possession, or the distribution of this Listing Prospectus or any other documents relating to the Bonds admissible in any other jurisdiction than Estonia requiring special measures to be taken for the purpose of public offer.

The Bonds have not been, and will not be, registered under the U.S. Securities Act 1933, as amended (the "Securities Act") or with any securities regulatory authority of any state of the United States. The Bonds may not be offered, sold, pledged or otherwise transferred directly or indirectly within the United States or to, or for the account or benefit of, U.S. Persons (as defined in Regulation S under the Securities Act ("Regulation S")), except to a person which is not a U.S. Person (as defined in Regulation S) in an offshore transaction pursuant to Regulation S.

As at the date of this Listing Prospectus, the Issuer is rated MM3 by S&P Global Ratings and the Bonds are rated MM3 by S&P Global Ratings, which is established in the European Union and registered under Regulation (EC) No 1060/2009, as amended (the "CRA Regulation"). A rating is not a recommendation to buy, sell or hold securities and may be subject to suspension, reduction or withdrawal at any time by the assigning rating agency.

An investment in the Bonds involves certain risks. Prospective investors should read this entire Listing Prospectus and, in particular "Risk Factors" when considering an investment in the Bonds.

The date of this Listing Prospectus is 15 August 2018

TABLE OF CONTENTS

1	. SUMMARY	3
	RISK FACTORS	
3	. PERSONS RESPONSIBLE FOR THE LISTING PROSPECTUS	
4	. GENERAL INFORMATION	24
	4.1. Definitions	
	4.2. Information incorporated by reference	26
	4.3. Documents on display and available information	26
	4.4. Cautionary Note Regarding Forward-Looking Statements	26
	4.5. Presentation of Financial Information	
5	. TERMS AND CONDITIONS OF THE BONDS	
6	. ADDITIONAL INFORMATION ON THE ISSUE OF THE BONDS	53
7	. INFORMATION ABOUT THE ISSUER	55
	7.1. Selected Financial Information	55
	7.2. General Information	59
	7.3. Investment Objective and Policy	60
	7.4. Investment Restrictions	61
	7.5. Units and Rights of the Unitholders	63
	7.6. Governance Structure of the Issuer	
	7.7. Fees and Expenses	
	7.8. Valuation	
	7.9. Asset Portfolio	72
	7.10. Investment Pipeline	
	7.11. Custody of the Issuer's Assets	
	7.12. Operating and Financial Review	
	7.13. Dividends and Dividend Policy	
	7.14. Financing	
	7.15. Related Party Transactions	
	7.16. Intragroup Loan Agreements	
_	7.17. Legal and Arbitration Proceedings	
8	B. FINANCIAL AND TREND INFORMATION	
	8.1. Historical financial information	
	8.2. Significant changes in financial or trading position	
	8.3. Trend information	
_	8.4. Future outlook	
9	. INDUSTRY AND MARKET OVERVIEW	
	9.1. MACROECONOMIC OVERVIEW'	
	9.2. PROPERTY MARKETS	
1	0. SERVICE PROVIDERS	
	10.1. General Information	
	10.2. The Management Company	
	10.3. The Depositary	
	10.4. Fund Administration	
	10.5. Registrar	
	10.6. Euroclear Sweden	
	10.7. Appraiser	
	10.8. Property Management Service	
	10.9. Statutory Auditors	
1	1. ESTONIAN TAXATION	

APPENDICES

APPENDIX A: Fund Rules	. A-1
APPENDIX B: Condensed Valuation Reports	. B-1

1. SUMMARY

This Summary is made up of disclosure requirements known as "Elements" in accordance with the Annex XXII (Disclosure Requirements in Summaries) of the Prospectus Regulation. These elements are numbered in Sections A - E (A.1 - E.7) below. This Summary contains all the Elements required to be included in a summary for this type of securities and issuer. Because some Elements are not required to be addressed, there may be gaps in the numbering sequence of the Elements. Even though an Element may be required to be inserted in the Summary because of the type of securities and issuer, it is possible that no relevant information can be given regarding the Element. In this case a short description of the Element is included in the Summary with the mention 'not applicable'.

Section A - Introduction and Warnings

A.1	Warning	This summary should be read as an introduction to the Listing Prospectus. The summary information set out below is based on, should be read in conjunction with, and is qualified in its entirety by, the full text of this Listing Prospectus, including the financial information presented herein. Any consideration to invest in the Bonds should be based on consideration of the Listing Prospectus as a whole by the investor. Where a claim relating to the information contained in the Listing Prospectus is brought before a court, the plaintiff investor might, under the applicable law, have to bear the costs of translating the Listing Prospectus in the course of the legal proceedings or before such proceedings are initiated. No person assumes civil liability for this summary or the information herein, unless it is misleading, inaccurate or inconsistent when read together with the other parts of the Listing Prospectus, or does not provide key information to allow investment decision making.
A.2	Consent by the issuer	Not applicable

Section B - Issuer

B.1	Legal and	Baltic Horizon Fund
	commercial	
	name	
B.2	Domicile, legal	The Issuer is a public closed-ended contractual investment fund. The Issuer is a real estate fund.
	form and	
	legislation	The Issuer is registered in the Republic of Estonia.
B.5	Group	Not applicable. The Issuer is a contractual fund and not a legal person. The term Group for the purposes
		of this Listing Prospectus is used in the meaning of consolidation group as defined in the Estonian Accounting Act.
B.6	Unitholders	Holdings in the Issuer are not notifiable under Estonian law.
		All Units rank pari passu without preference or priority among themselves.
		To the extent known to the Management Company, no Unit-holder holds majority of the Units and controls the Issuer.
B.7	Selected	At the end of 2017, the GAV increased from EUR 154.9 million to EUR 215.8 million as compared to the
	historical kev	end of 2016. The increase is mainly related to new acquisitions during the year and the increase in cash
	financial	as a result of the latest secondary public offering in November. The Fund completed the acquisition of
	information	the Postimaja Shopping Centre on 13 February 2018 and thus has deployed most of the new capital raised in November 2017.
		During 2017, the Issuer's NAV increased from EUR 76.8 million to EUR 107 million as compared to the end of 2016. The increase is related to new equity raised and the Group's operational performance over the year. The Fund raised EUR 25.6 million net equity during the June and November public offerings and generated EUR 9.4 million in net profit. The Fund also distributed dividends of EUR 5.1 million.
		In 2017, the net profit of the Group increased from EUR 5.8 million to EUR 9.4 million as compared to 2016. During the year, the Group recorded a EUR 3.7 million fair value gain (EUR 2.7 million during 2016).

The Issuer expects to publish the unau 30 June 2018 during week 35 of this					
continuance of similar tendencies as in	Q1 2018.				
Table 1: Consolidated income stateme	ent of the Issu	ier, EUR th	ousand	01.01.2017-	
EUR'000	2015	2016	2017	31.03.2017 (restated)*	01.01.20 31.03.2
Rental income	6,073	7,874	11,839	2,727	3,0
Service charge income	2,062	2,594	3,692	358	-
Cost of rental activities	-2,796	-3,315	-4,763	-559	-
Net rental income	5,339	7,153	10,768	2,526	3,4
Administrative expenses	-984	-2,190	-2,774	-730	-6
Other operating income	267	97	14	13	
Valuation gains/losses on investment properties	-10	2,562	3,676	-	
Valuation gains/losses on investment properties under construction	2886	175	-	-	
Operating profit	7,498	7,797	11,684	1,809	2,7
Financial income	17	14	47	41	
Financial expenses	-1,100	-1,253	-1,528	-332	-4
Profit before tax	-1,083	6,558	10,203	1,518	2,2
Income tax charge	-890	-798	-759	-568	-6
Profit for the period	5,525	5,760	9,444	950	1,6
Net gains (losses) on cash flow hedges		-113	273	138	-3
Termination of interest rate swap agreement reclassified to profit or loss	-23	-	57	-	
Recognition of initial interest rate cap costs		-	-43	-	
Income tax relating to net gains (losses) on cash flow hedges	18	18	-49	-17	
Other comprehensive income/ (expense), net of tax, that is or may be reclassified to profit or loss in subsequent periods	-5	-95	238	121	-2
Total comprehensive income for the period, net of tax	5520	5,665	9,682	1,071	1,4
	23.1	0.12	0.15	0.02	0

Source: audited consolidated financial statements of the Issuer for year 2017 and audited consolidated financial statements of BOF for years 2015-2017

86,810 - 263 87,073 840 81 1,677 2,598 89,671 25,674 - 199 6,218 31,693	141,740 1,580 	189,317 89 146 189,552 1,568 108 24,557 26,233 215,785 91,848 -56 15,184	223,961 - 94 140 224,195 1,720 281 8,290 10,291 234,486 94,198 94,198
87,073 840 81 1,677 2,598 89,671 25,674 - - 199 6,218	- 288 143,608 1,269 178 9,883 11,330 154,938 66,224 -8 -294 10,887	146 189,552 1,568 24,557 26,233 215,785 91,848 91,848 556	140 224,195 1,720 281 8,290 10,291 234,486 94,198 -326
87,073 840 81 1,677 2,598 89,671 25,674 - - 199 6,218	143,608 1,269 178 9,883 11,330 154,938 66,224 -8 -294 10,887	146 189,552 1,568 24,557 26,233 215,785 91,848 91,848 556	140 224,195 1,720 281 8,290 10,291 234,486 94,198 -326
87,073 840 81 1,677 2,598 89,671 25,674 - - 199 6,218	143,608 1,269 178 9,883 11,330 154,938 66,224 -8 -294 10,887	189,552 1,568 108 24,557 26,233 215,785 91,848 -56	224,195 1,720 281 8,290 10,291 234,486 94,198 -326
840 81 1,677 2,598 89,671 25,674 - 199 6,218	1,269 178 9,883 11,330 154,938 666,224 -8 -294 10,887	1,568 108 24,557 26,233 215,785 91,848 56	1,720 281 8,290 10,291 234,486 94,198 -326
81 1,677 2,598 89,671 25,674 - 199 6,218	178 9,883 11,330 154,938 666,224 -8 -294 10,887	108 24,557 26,233 215,785 91,848 91,848	281 8,290 10,291 234,486 94,198 -326
1,677 2,598 89,671 25,674 - 199 6,218	9,883 11,330 154,938 666,224 -8 -294 10,887	24,557 26,233 215,785 91,848 - 556	8,290 10,291 234,486 94,198 -326
2,598 89,671 25,674 - -199 6,218	11,330 154,938 66,224 -8 -294 10,887	26,233 215,785 91,848 -56	10,291 234,486 94,198 -326
89,671 25,674 -199 6,218	154,938 66,224 -8 -294 10,887	215,785 91,848 - -56	234,486 94,198 -326
25,674 - -199 6,218	66,224 -8 -294 10,887	91,848 - -56	94,198 -326
25,674 - -199 6,218	66,224 -8 -294 10,887	91,848 - -56	94,198 -326
-199 6,218	-8 -294 10,887	- -56	-326
6,218	-294 10,887		
6,218	10,887		
		15,184	15,087
31,693	76 000		
	76,809	106,976	108,959
39,586	58,981	96,497	114,225
3,673	4,383	5,206	5,295
215	345	88	423
451	935	859	874
43,925	64,644	102,650	120,817
11,608	10,191	1,590	1,973
2,036	2,876	4,202	1,944
112	46	14	467
17	-	15	-
280	372	338	326
14,053	13,485	6,159	4,710
57,978	78,129	108,809	125,527
80 671	154 029	215 785	234,486
	3,673 215 451 43,925 11,608 2,036 112 17 280 14,053 57,978 89,671	3,673 4,383 215 345 451 935 43,925 64,644 11,608 10,191 2,036 2,876 112 46 17 - 280 372 14,053 13,485 57,978 78,129 89,671 154,938 I statements of the Issuer	3,673 4,383 5,206 215 345 888 451 935 859 43,925 64,644 102,650 11,608 10,191 1,590 2,036 2,876 4,202 112 46 14 17 - 15 280 372 338 14,053 13,485 6,159 57,978 78,129 108,809 89,671 154,938 215,785 I statements of the Issuer for year 2017 3

Table 3: Consolidated statement of cash flows of the Issuer, EUR thousand
Tuble 5. consolidated statement of cash nows of the issuer, continousand

EUR'000	00 2015 2016 2		2017	01.01.2017- 31.03.2017	01.01.2018- 31.03.2018
Operating activities					
Profit before tax	6,415	6,558	10,203	1,518	2,288

Adjustments for non-cash items:			I		
Value adjustment of investment properties	-	-2,562	-3,676	-	
Value adjustment of investment properties under construction	-2886	-175	-	-	
Gain/loss on disposal of investment property	10	-	-	-	
Value adjustment of derivative finance instruments	18	-	-	-	
Change in allowance for bad debts	22	17	45	3	
Financial income	-17	-14	-47	-41	
Financial expenses	1,100	1,253	1,528	332	
Working capital adjustments:					
Decrease/-increase in trade and other accounts receivables	-156	-204	-241	-55	-
-Increase/decrease in other current assets	-82	-106	-39	-61	
-Decrease/increase in other non- current liabilities	120	69	-150	19	
Increase/-decrease in trade and other accounts payable	69	-398	-100	-503	-
-Decrease/increase in other current liabilities	407	-50	-6	10	
Refunded/-paid income tax	-54	-103	-42	-11	
Net cash flow from operating activities	4,966	4,285	7,475	1,211	2,
		.,	.,	_,	_,-
Investing activities					
Investing activities Interest received	17	.,	8	3	
Investing activities Interest received Acquisition of subsidiaries, net of cash acquired					
Investing activities Interest received Acquisition of subsidiaries, net of cash	17	14	8		
Investing activities Interest received Acquisition of subsidiaries, net of cash acquired	17	14	8	3	
Investing activities Interest received Acquisition of subsidiaries, net of cash acquired Acquisition of investment properties Disposal of investment properties Advance payment on investment property	17 -6,324	14	8	3	
Investing activities Interest received Acquisition of subsidiaries, net of cash acquired Acquisition of investment properties Disposal of investment properties Advance payment on investment property Investment property development expenditure	17 -6,324	14 -20,098 -15,454 -	8	3	-34,4
Investing activities Interest received Acquisition of subsidiaries, net of cash acquired Acquisition of investment properties Disposal of investment properties Advance payment on investment property Investment property development	17 -6,324 990	14 -20,098 -15,454 - -200	8 -8,614 -14,362 - -	3 -14,349 -	
Investing activities Interest received Acquisition of subsidiaries, net of cash acquired Acquisition of investment properties Disposal of investment properties Advance payment on investment property Investment property development expenditure Capital expenditure on investment	17 -6,324 990	14 -20,098 -15,454 - -200 -1,660	8 -8,614 -14,362 - - - 3,996	3 -14,349 - - -491	
Investing activitiesInterest receivedAcquisition of subsidiaries, net of cash acquiredAcquisition of investment propertiesDisposal of investment propertiesAdvance payment on investment propertyInvestment property development expenditureCapital expenditure on investment propertiesNet cash flow from investing	17 -6,324 990 - -2,213	14 -20,098 -15,454 - -200 -1,660 -380	8 -8,614 -14,362 - - - - 3,996 -1,163	3 -14,349 - -491 -129	-:
Investing activitiesInterest receivedAcquisition of subsidiaries, net of cash acquiredAcquisition of investment propertiesDisposal of investment propertiesAdvance payment on investment propertyInvestment property development expenditureCapital expenditure on investment propertiesNet cash flow from investing activities	17 -6,324 990 - -2,213	14 -20,098 -15,454 - -200 -1,660 -380	8 -8,614 -14,362 - - - 3,996 -1,163 -28,127	3 -14,349 - -491 -129 -14,966	-1,
Investing activitiesInterest receivedAcquisition of subsidiaries, net of cash acquiredAcquisition of investment propertiesDisposal of investment propertiesAdvance payment on investment propertyInvestment property development expenditureCapital expenditure on investment propertiesNet cash flow from investing activitiesFinancing activities	17 -6,324 990 - -2,213 - -7,530	14 -20,098 -15,454 - -200 -1,660 -380 -380 -37,778	8 -8,614 -14,362 - - - - 3,996 -1,163	3 -14,349 - -491 -129	-1 -34,4 -1,7 -1
Investing activitiesInterest receivedAcquisition of subsidiaries, net of cash acquiredAcquisition of investment propertiesDisposal of investment propertiesAdvance payment on investment propertyInvestment property development expenditureCapital expenditure on investment propertiesNet cash flow from investing activitiesFinancing activitiesProceeds from bank loans, net of fees	17 -6,324 990 - -2,213 - -7,530 4,804	14 -20,098 -15,454 -200 -1,660 -380 -380 -37,778	8 -8,614 -14,362 - - 3,996 -1,163 -28,127 40,343	3 -14,349 - -491 -129 -14,966 14,730	-1,7 -34,4 -1,7 -1 -36,5 25,5
Investing activities Interest received Acquisition of subsidiaries, net of cash acquired Acquisition of investment properties Disposal of investment properties Advance payment on investment property Investment property development expenditure Capital expenditure on investment properties Net cash flow from investing activities Financing activities Proceeds from bank loans, net of fees Repayment of bank loans	17 -6,324 990 - -2,213 - -7,530 4,804 -2,684	14 -20,098 -15,454 - -200 -1,660 -380 -380 -37,778 8,084 -4,722	8 -8,614 -14,362 - - - 3,996 -1,163 -28,127 40,343 -24,112	3 -14,349 - -491 -129 -14,966 14,730	
Investing activitiesInterest receivedAcquisition of subsidiaries, net of cash acquiredAcquisition of investment propertiesDisposal of investment propertiesAdvance payment on investment propertyInvestment property development expenditureCapital expenditure on investment propertiesNet cash flow from investing activitiesFinancing activitiesProceeds from bank loans, net of fees Repayment of bank loansProceeds from issue of units	17 -6,324 990 - -2,213 - -7,530 4,804 -2,684	14 -20,098 -15,454 -200 -1,660 -380 -380 -37,778 8,084 -4,722 40,550	8 -8,614 -14,362 - - - 3,996 -1,163 -28,127 40,343 -24,112	3 -14,349 - -491 -129 -14,966 14,730 -501	
Investing activitiesInterest receivedAcquisition of subsidiaries, net of cash acquiredAcquisition of investment propertiesDisposal of investment propertiesAdvance payment on investment propertyInvestment property development expenditureCapital expenditure on investment propertiesNet cash flow from investing activitiesFinancing activitiesProceeds from bank loans, net of fees Repayment of bank loansProceeds from issue of unitsRepurchase of units	17 -6,324 990 - -2,213 - - 7,530 4,804 -2,684 3,160	14 -20,098 -15,454 - -200 -1,660 -380 -380 -37,778 8,084 -4,722 40,550 -8	8 -8,614 -14,362 - -3,996 -1,163 -28,127 40,343 -24,112 25,632 - -	3 -14,349 - -491 -129 -129 -14,966 14,730 -501 -501 - 1374	

Net change in cash and	cash	384	8,206	14,674	-1,242	-16,267
equivalents		504	0,200	14,074	1,272	10,207
Cash and cash equivaler beginning of the year		1,293	1,677	9,883	9,883	24,557
Cash and cash equivale of the year	nts at the end	1,677	9,883	24,557	8,641	8,290
Source: audited consolide statements of BOF for year		ments of the	Issuer fo	r year 2017 an	d audited consolio	dated financial
Table 4: Key indicators	s of the Issuer				01.01.2017-	01.01.2018-
		20	15 2	016 202	31.03.2017	31.03.2018
Property-related						
Value of investment pro	perties, EUR'000	86,8	10 141,	740 189,32	158,756	223,961
Number of properties, p	eriod end		5	8 1	10 9	11
Rentable area, sqm:						
Period end		48,6	51 75.	107 96,24	15 83,591	105,386
Period average ¹		44,7		936 83,73		
Vacancy rate:		,,				
Period end		2	0% 2	.6% 2.2	% 4.9%	2.7%
Period average ²				.2% 2.2		
Net initial yield ³				.8% 6.8	,.	
		,.	1/0 0	.070 0.0	70 0.071	
Financial						
EPRA NAV per unit ^{4,5} , EL	IR	1	48	L.48 1.4	17 1.48	1.47
NAV per unit ⁴ , EUR	~:+4.6 FUD					
Adjusted earnings per u	nit [%] , EUK			0.14 0.1		
Adjusted ROE ⁷		19.		.8% 12.28		
Adjusted cash earnings ⁸				656 6,48		
Adjusted cash earnings	per unit⁴, EUR			0.10 0.0		
Adjusted cash ROE ⁹		12.		.5% 6.15		
Dividends per unit ⁴ , EUR		0.0	0.0	50 ¹⁰ 0.084		
Interest coverage ratio ¹⁴	1		4.3	4.4 5	.6 5.5	
LTV ¹⁵		59.	0% 48	.8% 51.8	% 53.3%	51.9%
Weighted average nu issued ⁴ , '000		23,9	15 47,	351 62,27	71 57,262,887	78,154,221
Number of units issued	d at period end ⁴ ,	25,0	17 57,	265 77,44	1 77,440,638	79,157,094
Source: ratios and indicat audited consolidated fina have neither been audited ¹ Computed as average of	ancial statements and nor reviewed by ir	nd internal m ndependent a	anagemen uditors.	t reports. The	ratios and indicate	ors themselves
income / value of investme with BOF and took over al 1:100 (1 unit of BOF was e numbers of units prior to th recalculated numbers or un NAV, proposed by Europ companies. It is designed t as the fair value of financi statements + derivative fir	nt properties. Calcul I assets and liabilitie exchanged into 100 of e Merger were recald nits were used to con- ean Public Real Es- o exclude assets and al derivatives and de- nancial instruments	ated as averages of BOF. Un units of the Fu culated by mul mpute comparistate Associar d liabilities tha eferred taxes liability net of	e of month ts of BOF nd). To ensi iplying the able <i>per u</i> ion (EPRA are not ex on property related de	ly estimates. ⁴ (were converted sure the compain n by 100 to refle <i>nit</i> figures. ⁵ EPI)) and widely u pected to crystar v valuation gain: ferred tax asse	On 30 June 2016 th into units of the Fu ability of historical ct the effect of the of RA NAV is a measu used by listed Euru lilise in normal circu s. EPRA NAV = NA t + deferred tax lia	e Fund merged ind at a ratio of <i>per unit</i> figures, conversion. The ure of long term opean property mstances such AV per financial bility related to
investment property fair an one-off expenses related to adjusted to exclude EUR 20 ⁷ Adjusted return on averag = (NAV per unit at the beg before tax - valuation gains construction - net gains or to exclude EUR 938 thousa 637 thousand one-off expel	public offerings. No 637 thousand one-of 02 thousand one-off ge equity (ROE) = ad inning of the period 4 s or losses on invest losses on disposals and one-off expense	adjustments v ff expenses rela- justed earning NAV per unit tment properti- of investment s related to pu	vere perforn elated to public ed to public s per unit / at the end es - valuati properties - blic offering	ned for year 20 ublic offerings. Is c offerings. No a average NAV pe of the period) / on gains or loss paid income taz gs. A figure for 2	15. Earnings per un Earning per unit for djustments were ma er unit; where avera 2. ⁸ Adjusted cash e es on investment p es. A figure for 201 2017 was adjusted f	it for 2017 were Q1 2017 were ade for Q1 2018 ge NAV per unit earnings = profit roperties under 6 was adjusted to exclude EUR

B.8	Pro forma	ROE = adjusted cash earnings per unit / average NAV per unit; where average NAV per unit = (NAV per unit at the beginning of the period + NAV per unit at the end of the period) / 2. ¹⁰ Represents two quarterly dividends for 2016 profit: EUR 0.026 per unit for Q3 2016 profit, announced on 12 October 2016 and paid on 28 October 2016, and EUR 0.024 per unit for Q4 2016 profit, announced on 20 January 2017 and paid on 7 February 2017. ¹¹ Represents four quarterly dividends: EUR 0.023 per unit for Q1 2017 profit, announced on 28 April 2017 and paid on 18 May 2017, EUR 0.018 per unit for Q2 2017 profit, announced on 28 April 2017, EUR 0.023 per unit for Q3 2017 profit, announced on 24 August 2017, EUR 0.023 per unit for Q3 2017 profit, announced on 31 October 2017 and paid on 17 November 2017, and EUR 0.023 per unit for Q4 2017 profit, announced on 31 January 2018 and paid on 19 February 2018. ¹² Represents one quarterly dividends: EUR 0.023 per unit, for Q1 2017 profit announced on 28 April 2017 and paid on 18 May 2017. ¹³ Represents one quarterly dividends: EUR 0.024 per unit, for Q1 2018 profit announced on 4 May 2018. ¹⁴ Interest coverage ratio = (operating profit - valuation gains or losses on investment properties) / interest on bank loans. ¹⁵ Loan-to-value (LTV) = total interest bearing loans and borrowings / value of investment properties.
D.0	financial information	
B.9	Profit forecast	Not applicable. A profit forecast information is not provided in the Listing Prospectus.
B.10	Qualifications in audit reports	All financial statements provided in this Listing Prospectus received unqualified opinions from independent auditors.
B.17	Credit ratings	The Issuer is rated MM3 mid-market evaluation (MME) by S&P Global Ratings. The rating was assigned on 24 April 2018. The same MM3 rating was assigned to the Bonds. A credit rating is not a recommendation to buy, sell or hold securities and may be subject to suspension, reduction or withdrawal at any time by the assigning rating agency.
B.34	Investment objective and policy	The objective of the Issuer is to provide its unit-holders with consistent and above average risk-adjusted returns by acquiring high quality cash flow generating commercial properties with the potential for adding value through active management, thereby creating a stable income stream of high yielding current income combined with capital gains. The focus of the Issuer is to invest, directly or indirectly, in real estate located in Estonia, Latvia, and Lithuania, with a particular focus on the capitals - Tallinn, Riga, and Vilnius - and a preference for city centres within or near the central business districts.
		At least 80% of the Issuer's gross asset value must be invested in real estate and securities relating to real estate in accordance with the investment objectives and policy of the Issuer. Up to 20% of the Issuer's gross asset value may be invested in the deposits and financial instruments. The assets of the Issuer may be invested in derivative instruments only for the purpose of hedging the property loan risks. The Issuer shall meet the following risk diversification requirements: • up to 50% of the gross asset value of the Issuer may be invested in any single real estate property, or in any single real estate fund; • the annual rental income from one single tenant shall not form more than 30% of the total
B.35	Borrowing and/or leverage limits	annual net rental income of the Issuer. The Management Company has, on account of the Issuer, the right to guarantee an issue of securities, provide surety, take a loan, issue debt securities, enter into repurchase or reverse repurchase agreements, and conclude other securities borrowing transactions. Subject to the discretion of the Management Company, the Issuer aims to leverage its assets and targets a debt level of 50% of the value of its assets. At no point in time may the Issuer's leverage exceed 65% of the value of its assets. Loans may be taken for periods of up to 30 years.
B.36	Regulatory status and the name of a regulator	The Issuer is registered with, and is regulated by the Estonian Financial Supervision Authority (Finantsinspektsioon).
B.37	Profile of a typical investor	A typical investor of the Issuer is either an institutional or a retail investor seeking to have a medium or long term indirect exposure to commercial real estate property. Investors should be ready to accept investment risk generally inherent to real estate markets. Provided that Issuer's investments are made with a long term perspective with a view to gain both from the increase of the property value over economic cycles and through continuous cash flow generation, also investors are expected to invest with a long term view. Furthermore, investors who expect regular distributions out of cash flows (e.g. dividends, interests) should consider an investment in the Issuer. Any investor, who has had no or very little experience in investing in real estate funds or directly in commercial real estate property, should consult their professional adviser in order to learn about the characteristics and risks associated with such investments.
B.38	Identity of assets in which the Issuer invested more	The Issuer has not invested more than 20% of its gross asset value in any single real estate property, or in any single real estate fund.

	then 200/ -f !	
	than 20% of its	
	gross asset	
B.39	value Identity of collective	The Issuer has no investments in other collective investment undertakings.
	investment	
	undertakings in	
	which the Fund	
	invested more	
	than 40% of its	
	gross asset value	
B.40	Service	The main service providers to the Issuer are the Management Company and the Depositary. See Element
D.40	providers and	B.41 below.
	fees	D.41 DEIOW.
	1663	For the fund management services, the Management Company is paid a management fee and a
		performance fee on account of the Issuer.
		According to the Fund Rules, the management fee shall be calculated as follows:
		• the management fee shall be calculated quarterly based on the 3-month average market capitalisation of the Issuer. After each quarter, the management fee shall be calculated on the first banking day of the following quarter.
		• the management fee shall be calculated based on the following rates and in the following
		tranches:
		 1.50% of the market capitalisation below EUR 50 million; 1.25% of the part of the market capitalisation that is equal to an exceeds EUR 50 million and is
		- 1.25% of the part of the market capitalisation that is equal to or exceeds EUR 50 million and is
		below EUR 100 million;
		- 1.00% of the part of the market capitalisation that is equal to or exceeds EUR 100 million and is
		 below EUR 200 million; 0.75% of the part of the market capitalisation that is equal to or exceeds EUR 200 and is below EUR 300 million;
		- 0.50% of the part of the market capitalisation that is equal to or exceeds EUR 300 million.
		 the management fee shall be calculated after each quarter as follows:
		- the market capitalisation as calculated on the fee calculation date, split into the tranches and
		each tranche of the market capitalisation (MCapt) multiplied by
		- respective fee rate (Fn) applied to the respective tranche, then the aggregate of the fees from
		each tranches multiplied by
		- the quotinent of the actual number of days in the respective quarter (Actualq) divided by 365
		days per calendar year, as also indicated in the formula below
		((MCap1 x F1)++(MCap5 x F5)) x (Actualq / 365)
		• in case the market capitalisation is lower than 90% of the net asset value, the amount equal to
		90% of the net asset value shall be used for the Management Fee calculation instead of the market
		capitalisation. In this case, the net asset value means the average quarterly net asset value and such
		management fee adjustments shall be calculated and paid annually after the annual report of the Fund
		for the respective period(s) has been audited.
		For each year, if the annual adjusted funds from operations of the Issuer divided by the average paid in
		capital during the year (calculated on a monthly basis) exceeds 8% per annum, the Management Company is entitled to a performance fee in the amount of 20% of the amount exceeding 8%.
		The performance for is calculated annually by the Management Company and is assured to the
		The performance fee is calculated annually by the Management Company and is accrued to the performance fee reserve. Once the performance fee reserve becomes positive, the performance fee can
		be paid to the Management Company. However, the performance fee for the year shall not exceed 0.4% of the Eurod's average pet asset value per year (upper performance fee limit). Negative performance Fee
		of the Fund's average net asset value per year (upper performance fee limit). Negative performance Fee
		shall not be less than -0.4% of the Issuer's average net asset value per year (lower performance fee limit).

		-	ormance fee for the fir ecomes payable in the	-					
		Depos	epositary shall be pai itary Fee will be 0.03%	of the gros	s asset value	of the Issuer, b	out the fee sh	all not be	less than EUR
) per annum. In additions of the trans					fees and	out-of-pocket
			es and other expenses /alue of the Issuer per (cluding out of S	SPVs) shall no	t exceed	30% of the net
B.41	Investment manager	Northe	ern Horizon Capital AS, nd management compa	registry co	de 11025345,			Tallinn, E	stonia, acts as
		for the	oank AS, registry code 3 e Issuer. The depositar gulations and the Fund	y may dele	gate its tasks	to third party			
B.42	Net asset value		et asset value of the Issi				banking day o	of each ca	lendar month.
	calculation and		net asset value of t						
	communication		baltichorizon.com), via any on the 15th day of		-		egistered off	ice of the	Management
B.43	Cross liabilities	-	plicable. The Issuer is r			e investment u	ndertaking ar	nd it has n	o investments
	in the case of	in othe	er collective investmen	t undertaki	ngs.				
	umbrella								
	collective investment								
	undertaking								
B.45	Description of	On 31	March 2018, the Issue	er's proper	ty portfolio co	onsisted of 11	properties in	the Balti	c capitals. The
	the Fund's		lue of the properties a						
	portfolio	Issuer	took over BOF's portfo	olio of 5 bu	uildings as a r		erger with BO	OF on 30	June 2016. By
			ing proceeds from the i		-		-	-	-
		and 20)17 the Issuer acquired	further pr	operties. The	portfolio reach	ed current si	ze on 13	February 2018
		and 20 when t)17 the Issuer acquired the acquisition of Post	further pro imaja was	operties. The closed. In the	portfolio reach e table below o	ed current si overview of t	ze on 13 he prope	February 2018 rty Domus Pro
		and 20 when t has be	017 the Issuer acquired the acquisition of Post en indicated separate	further pro imaja was ly for the	operties. The closed. In the retail park ar	portfolio reach e table below o nd office in ord	ed current si overview of t	ze on 13 he prope	February 2018 rty Domus Pro
		and 20 when t has be)17 the Issuer acquired the acquisition of Post	further pro imaja was ly for the	operties. The closed. In the retail park ar	portfolio reach e table below o nd office in ord	ed current si overview of t	ze on 13 he prope	February 2018 rty Domus Pro
		and 20 when t has be overvie	017 the Issuer acquired the acquisition of Post een indicated separate ew of the occupancy ra	further pro imaja was ly for the ate and yiel	operties. The closed. In the retail park ar d of the prop	portfolio reach e table below o nd office in ord erty.	ed current si overview of t	ze on 13 he prope	February 2018 rty Domus Pro
		and 20 when t has be overvie	017 the Issuer acquired the acquisition of Post een indicated separate ew of the occupancy ra 5: the Issuer's propert	further pro- imaja was ly for the ate and yiel y portfolio,	operties. The closed. In the retail park ar d of the prop , 31 March 20	portfolio reach table below o d office in ord erty. 18	ed current si overview of t ler to provid	ze on 13 he prope e more c	February 2018 rty Domus Pro omprehensive
		and 20 when t has be overvie	017 the Issuer acquired the acquisition of Post een indicated separate ew of the occupancy ra	further pro imaja was ly for the ate and yiel	operties. The closed. In the retail park ar d of the prop	portfolio reach e table below o nd office in ord erty.	ed current si overview of t	ze on 13 he prope	February 2018 rty Domus Pro
		and 20 when t has be overvie	017 the Issuer acquired the acquisition of Post een indicated separate ew of the occupancy ra 5: the Issuer's propert	further pro- imaja was ly for the ate and yiel y portfolio,	operties. The closed. In the retail park ar d of the prop , 31 March 20 Market	portfolio reach e table below o nd office in ord erty. 118 Rentable	ed current si overview of t ler to provid Direct	ze on 13 he proper e more c Net	February 2018 rty Domus Pro omprehensive Occupancy
		and 20 when t has be overvie	017 the Issuer acquired the acquisition of Post een indicated separate ew of the occupancy ra 5: the Issuer's propert	further pro- imaja was ly for the ate and yiel y portfolio,	operties. The closed. In the retail park ar d of the prop , 31 March 20 Market value1	portfolio reach e table below o nd office in ord erty. 118 Rentable	ed current si overview of t ler to provid Direct property	ze on 13 he proper e more c Net initial	February 2018 rty Domus Pro omprehensive Occupancy rate for
		and 20 when t has be overvie Table !	 D17 the Issuer acquired the acquisition of Post the indicated separate ew of the occupancy ratio 5: the Issuer's propert Property name 	further pro- imaja was ly for the ate and yiel y portfolio, City	operties. The closed. In the retail park ar d of the prop , 31 March 20 Market value1 <i>Euro'000</i>	portfolio reach e table below o nd office in ord erty. 118 Rentable area, sqm	ed current si overview of t ler to provid Direct property yield2	ze on 13 he proper e more c Net initial yield3	February 2018 rty Domus Pro omprehensive Occupancy rate for Q1 2018
		and 20 when that be overvia Table !	017 the Issuer acquired the acquisition of Post een indicated separate ew of the occupancy ra 5: the Issuer's propert Property name Duetto I	further pro- imaja was ly for the ate and yiel y portfolio, City Vilnius	operties. The closed. In the retail park ar d of the prop , 31 March 20 Market value1 <i>Euro'000</i> 16,210	portfolio reach e table below o nd office in ord erty. 118 Rentable area, sqm 8,327	Direct property yield2 7.5%	ze on 13 he proper e more c Net initial yield3 6.9%	February 2018 rty Domus Pro omprehensive Occupancy rate for Q1 2018 100.0%
		and 20 when the second	017 the Issuer acquired the acquisition of Post een indicated separate ew of the occupancy ra 5: the Issuer's propert Property name Duetto I Pirita SC	further pro- imaja was ly for the ate and yiel y portfolio, City Vilnius Tallinn	operties. The closed. In the retail park ar d of the prop , 31 March 20 Market value1 <i>Euro'000</i> 16,210 11,630	portfolio reach e table below o nd office in ord erty. 118 Rentable area, sqm 8,327 5,436	Direct property yield2 7.5% 7.4%	ze on 13 he proper e more c Net initial yield3 6.9% 7.7%	February 2018 rty Domus Pro omprehensive Occupancy rate for Q1 2018 100.0%
		and 20 when the second	017 the Issuer acquired the acquisition of Post een indicated separate ew of the occupancy ra 5: the Issuer's propert Property name Duetto I Pirita SC Upmalas Biroji BC	further pro- imaja was ly for the ate and yiel y portfolio, City Vilnius Tallinn Riga	perties. The closed. In the retail park ar d of the prop , 31 March 20 Market value1 <i>Euro'000</i> 16,210 11,630 24,269 16,570 39,600	portfolio reach e table below o id office in ord erty. 18 Rentable area, sqm 8,327 5,436 10,419	Direct property yield2 7.5% 7.4% 7.0%	ze on 13 he proper e more c Net initial yield3 6.9% 7.7% 6.8% 7.1% 5.8%	February 2018 rty Domus Pro omprehensive Occupancy rate for Q1 2018 100.0% 100.0% 99.8%
		and 20 when the has be overvie Table ! 1 2 3 4	017 the Issuer acquired the acquisition of Post een indicated separate ew of the occupancy ra 5: the Issuer's propert Property name Duetto I Pirita SC Upmalas Biroji BC G4S Headquarters Europa SC Domus Pro Retail Park	further pro- imaja was ly for the ate and yiel y portfolio, City Vilnius Tallinn Riga Tallinn Vilnius Vilnius	operties. The closed. In the retail park ar d of the prop , 31 March 20 Market value1 <i>Euro'000</i> 16,210 11,630 24,269 16,570 39,600 17,280	portfolio reach e table below o od office in ord erty. 118 Rentable area, sqm 8,327 5,436 10,419 8,363 16,856 11,247	Direct property yield2 7.5% 7.4% 7.6% 6.3% 7.7%	ze on 13 he proper e more c Net initial yield3 6.9% 7.7% 6.8% 7.1% 5.8% 7.0%	February 2018 rty Domus Pro omprehensive Occupancy rate for Q1 2018 100.0% 99.8% 100.0% 95.8% 98.4%
		and 20 when thas be overvie Table ! 1 2 3 4 5 6	017 the Issuer acquired the acquisition of Post een indicated separate ew of the occupancy ra 5: the Issuer's propert Property name Duetto I Pirita SC Upmalas Biroji BC G4S Headquarters Europa SC Domus Pro Retail Park Domus Pro Office	further pro- imaja was ly for the ate and yiel y portfolio, City Vilnius Tallinn Riga Tallinn Vilnius Vilnius Vilnius	operties. The closed. In the retail park ar d of the prop , 31 March 20 Market value1 <i>Euro'000</i> 16,210 11,630 24,269 16,570 39,600 17,280 7,150	portfolio reach e table below o ad office in ord erty. 118 Rentable area, sqm 8,327 5,436 10,419 8,363 16,856 11,247 4,759	Direct property yield2 7.5% 7.4% 7.6% 6.3% 7.7% 6.8%	ze on 13 he proper e more c Net initial yield3 6.9% 7.7% 6.8% 7.1% 5.8% 7.0% 6.1%	February 2018 rty Domus Pro omprehensive Occupancy rate for Q1 2018 100.0% 99.8% 100.0% 95.8% 98.4% 89.5%
		and 20 when thas be overvie Table ! 1 2 3 4 5 6 7	017 the Issuer acquired the acquisition of Post een indicated separate ew of the occupancy ra 5: the Issuer's propert Property name Duetto I Pirita SC Upmalas Biroji BC G4S Headquarters Europa SC Domus Pro Retail Park Domus Pro Office CC Plaza	further pro- imaja was ly for the ate and yiel y portfolio, City Vilnius Tallinn Riga Tallinn Vilnius Vilnius Vilnius Tallinn	operties. The closed. In the retail park ar d of the prop , 31 March 20 Market value1 <i>Euro'000</i> 16,210 11,630 24,269 16,570 39,600 17,280 7,150 13,240	portfolio reach e table below o nd office in ord erty. 118 Rentable area, sqm 8,327 5,436 10,419 8,363 16,856 11,247 4,759 8,664	Direct property yield2 7.5% 7.4% 7.0% 7.6% 6.3% 7.7% 6.8% 8.3%	ze on 13 he proper e more c Net initial yield3 6.9% 7.7% 6.8% 7.1% 5.8% 7.0% 6.1% 7.5%	February 2018 rty Domus Pro omprehensive Occupancy rate for Q1 2018 100.0% 99.8% 100.0% 95.8% 98.4% 89.5% 100.0%
		and 20 when the has be overvie Table ! 1 2 3 4 5 6 7 8	017 the Issuer acquired the acquisition of Post een indicated separate ew of the occupancy ra 5: the Issuer's propert Property name Duetto I Pirita SC Upmalas Biroji BC G4S Headquarters Europa SC Domus Pro Retail Park Domus Pro Office CC Plaza Sky SC	further pro- imaja was ly for the ate and yiel y portfolio, City Vilnius Tallinn Riga Tallinn Vilnius Vilnius Vilnius Vilnius Riga	operties. The closed. In the retail park ar d of the prop , 31 March 20 Market value1 <i>Euro'000</i> 16,210 11,630 24,269 16,570 39,600 17,280 7,150 13,240 5,448	portfolio reach e table below o id office in ord erty. 118 Rentable area, sqm 8,327 5,436 10,419 8,363 16,856 11,247 4,759 8,664 3,263	Direct property yield2 7.5% 7.4% 7.6% 6.3% 7.7% 6.8% 8.3% 8.3%	ze on 13 he proper e more c Net initial yield3 6.9% 7.7% 6.8% 7.1% 5.8% 7.1% 5.8% 7.0% 6.1% 7.5% 7.6%	February 2018 rty Domus Pro omprehensive Occupancy rate for Q1 2018 100.0% 99.8% 100.0% 95.8% 98.4% 89.5% 100.0% 99.3%
		and 20 when 1 has be overvie Table ! 1 2 3 4 5 6 7 8 9	017 the Issuer acquired the acquisition of Post een indicated separate ew of the occupancy ra 5: the Issuer's propert Property name Duetto I Pirita SC Upmalas Biroji BC G4S Headquarters Europa SC Domus Pro Retail Park Domus Pro Office CC Plaza Sky SC Lincona	further pro- imaja was ly for the ate and yiel y portfolio, City Vilnius Vilnius Vilnius Vilnius Vilnius Vilnius Vilnius Tallinn Riga Tallinn Riga Tallinn	operties. The closed. In the retail park ar d of the prop , 31 March 20 Market value1 <i>Euro'000</i> 16,210 11,630 24,269 16,570 39,600 17,280 7,150 13,240 5,448 16,050	portfolio reach e table below o nd office in ord erty. 118 Rentable area, sqm 8,327 5,436 10,419 8,363 16,856 11,247 4,759 8,664 3,263 10,859	Direct property yield2 7.5% 7.4% 7.6% 6.3% 7.7% 6.8% 8.3% 8.3% 7.6%	ze on 13 he proper e more c Net initial yield3 6.9% 7.7% 6.8% 7.1% 5.8% 7.1% 5.8% 7.0% 6.1% 7.5% 7.6% 7.6% 7.4%	February 2018 rty Domus Pro omprehensive Occupancy rate for Q1 2018 100.0% 99.8% 100.0% 95.8% 98.4% 89.5% 100.0% 99.3% 94.1%
		and 20 when 1 has be overvie Table 5 1 2 3 4 5 6 7 8 9 10	117 the Issuer acquired the acquisition of Post een indicated separate ew of the occupancy ra 5: the Issuer's propert Property name Duetto I Pirita SC Upmalas Biroji BC G4S Headquarters Europa SC Domus Pro Retail Park Domus Pro Office CC Plaza Sky SC Lincona Vainodes I	further pro- imaja was ly for the ate and yiel y portfolio, City Vilnius Tallinn Riga Tallinn Riga Tallinn Riga Tallinn Riga	operties. The closed. In the retail park ar d of the prop , 31 March 20 Market value1 <i>Euro'000</i> 16,210 11,630 24,269 16,570 39,600 17,280 7,150 13,240 5,448 16,050 21,870	portfolio reach e table below o nd office in ord erty. 118 Rentable area, sqm 8,327 5,436 10,419 8,363 16,856 11,247 4,759 8,664 3,263 10,859 8,052	Direct property yield2 7.5% 7.4% 7.6% 6.3% 7.7% 6.8% 8.3% 8.3% 7.6% 6.8%	ze on 13 he proper e more c Net initial yield3 6.9% 7.7% 6.8% 7.1% 5.8% 7.0% 6.1% 7.5% 7.6% 7.6% 7.4% 6.6%	February 2018 rty Domus Pro omprehensive Occupancy rate for Q1 2018 100.0% 99.8% 100.0% 95.8% 98.4% 89.5% 100.0% 99.3% 94.1% 100.0%
		and 20 when 1 has be overvie Table ! 1 2 3 4 5 6 7 8 9	117 the Issuer acquired the acquisition of Post een indicated separate ew of the occupancy ra 5: the Issuer's propert Property name Duetto I Pirita SC Upmalas Biroji BC G4S Headquarters Europa SC Domus Pro Retail Park Domus Pro Office CC Plaza Sky SC Lincona Vainodes I Postimaja	further pro- imaja was ly for the ate and yiel y portfolio, City Vilnius Vilnius Vilnius Vilnius Vilnius Vilnius Vilnius Tallinn Riga Tallinn Riga Tallinn	operties. The closed. In the retail park ar d of the prop , 31 March 20 Market value1 <i>Euro'000</i> 16,210 11,630 24,269 16,570 39,600 17,280 7,150 13,240 5,448 16,050 21,870 34,400	portfolio reach e table below o nd office in ord erty. 118 Rentable area, sqm 8,327 5,436 10,419 8,363 16,856 11,247 4,759 8,664 3,263 10,859 8,052 9,141	Direct property yield2 7.5% 7.4% 7.6% 6.3% 7.7% 6.8% 8.3% 8.3% 7.6% 6.8% 4.7%	ze on 13 he proper e more c Net initial yield3 6.9% 7.7% 6.8% 7.1% 5.8% 7.0% 6.1% 7.5% 7.6% 7.6% 7.6% 5.0%	February 2018 rty Domus Pro omprehensive Occupancy rate for Q1 2018 100.0% 99.8% 100.0% 95.8% 98.4% 89.5% 100.0% 99.3% 94.1% 100.0% 95.6%
		and 20 when thas be overvior Table ! 1 2 3 4 5 6 7 8 9 10 11	017 the Issuer acquired the acquisition of Post een indicated separate ew of the occupancy ra 5: the Issuer's propert Property name Duetto I Pirita SC Upmalas Biroji BC G4S Headquarters Europa SC Domus Pro Retail Park Domus Pro Office CC Plaza Sky SC Lincona Vainodes I Postimaja Total portfolio	further pro- imaja was ly for the ate and yiel y portfolio, City Vilnius Tallinn Riga Tallinn Riga Tallinn Riga Tallinn Riga Tallinn Riga Tallinn	operties. The closed. In the retail park ar d of the prop , 31 March 20 Market value1 <i>Euro'000</i> 16,210 11,630 24,269 16,570 39,600 17,280 7,150 13,240 5,448 16,050 21,870 34,400 223,717	portfolio reach e table below o nd office in ord erty. 118 Rentable area, sqm 8,327 5,436 10,419 8,363 16,856 11,247 4,759 8,664 3,263 10,859 8,052 9,141 105,386	Direct property yield2 7.5% 7.4% 7.6% 6.3% 7.6% 6.3% 7.7% 6.8% 8.3% 8.3% 7.6% 6.8% 8.3% 6.8% 4.7% 6.9%	ze on 13 he proper e more c Net initial yield3 6.9% 7.7% 6.8% 7.1% 5.8% 7.1% 5.8% 7.0% 6.1% 7.6% 7.6% 7.6% 5.0% 6.6% 5.0% 6.4%	February 2018 rty Domus Pro omprehensive Occupancy rate for Q1 2018 100.0% 99.8% 100.0% 95.8% 98.4% 89.5% 100.0% 99.3% 94.1% 100.0%
		and 20 when thas be overvior Table ! 1 2 3 4 5 6 7 8 9 10 11	117 the Issuer acquired the acquisition of Post een indicated separate ew of the occupancy ra 5: the Issuer's propert Property name Duetto I Pirita SC Upmalas Biroji BC G4S Headquarters Europa SC Domus Pro Retail Park Domus Pro Office CC Plaza Sky SC Lincona Vainodes I Postimaja	further pro- imaja was ly for the ate and yiel y portfolio, City Vilnius Tallinn Riga Tallinn Riga Tallinn Riga Tallinn Riga Tallinn Riga Tallinn	operties. The closed. In the retail park ar d of the prop , 31 March 20 Market value1 <i>Euro'000</i> 16,210 11,630 24,269 16,570 39,600 17,280 7,150 13,240 5,448 16,050 21,870 34,400 223,717	portfolio reach e table below o nd office in ord erty. 118 Rentable area, sqm 8,327 5,436 10,419 8,363 16,856 11,247 4,759 8,664 3,263 10,859 8,052 9,141 105,386	Direct property yield2 7.5% 7.4% 7.6% 6.3% 7.6% 6.3% 7.7% 6.8% 8.3% 8.3% 7.6% 6.8% 8.3% 6.8% 4.7% 6.9%	ze on 13 he proper e more c Net initial yield3 6.9% 7.7% 6.8% 7.1% 5.8% 7.1% 5.8% 7.0% 6.1% 7.6% 7.6% 7.6% 5.0% 6.6% 5.0% 6.4%	February 2018 rty Domus Pro omprehensive Occupancy rate for Q1 2018 100.0% 99.8% 100.0% 95.8% 98.4% 89.5% 100.0% 99.3% 94.1% 100.0% 95.6%
		and 20 when thas be overvie Table ! 1 2 3 4 5 6 7 8 9 10 11 The eff	D17 the Issuer acquired the acquisition of Post the indicated separate ew of the occupancy rate 5: the Issuer's propert Property name Duetto I Pirita SC Upmalas Biroji BC G4S Headquarters Europa SC Domus Pro Retail Park Domus Pro Office CC Plaza Sky SC Lincona Vainodes I Postimaja Total portfolio fective occupancy rate	further pro- imaja was ly for the atte and yiel y portfolio, City Vilnius Tallinn Riga Tallinn Riga Tallinn Riga Tallinn Riga Tallinn Riga Tallinn Riga Tallinn	operties. The closed. In the retail park ar d of the prop , 31 March 20 Market value1 <i>Euro'000</i> 16,210 11,630 24,269 16,570 39,600 17,280 7,150 13,240 5,448 16,050 21,870 34,400 223,717	portfolio reach a table below o ad office in ord erty. 118 Rentable area, sqm 8,327 5,436 10,419 8,363 16,856 11,247 4,759 8,664 3,263 10,859 8,052 9,141 105,386 additional and additional anditional and additional and addition	Direct property yield2 7.5% 7.4% 7.0% 7.6% 6.3% 7.7% 6.8% 8.3% 7.6% 6.8% 8.3% 7.6% 6.8% 8.3% 7.6% 6.8% 8.3% 7.6% 6.8% 9.3% 0 a rental gua	ze on 13 he proper e more c Net initial yield3 6.9% 7.7% 6.8% 7.1% 5.8% 7.1% 5.8% 7.0% 6.1% 7.5% 7.6% 7.6% 7.6% 5.0% 6.6% 5.0% 6.4%	February 2018 rty Domus Pro omprehensive Occupancy rate for Q1 2018 100.0% 99.8% 100.0% 95.8% 98.4% 89.5% 100.0% 99.3% 94.1% 100.0% 95.6% 97.4%
		and 20 when thas be overvie Table ! 1 2 3 4 5 6 7 8 9 10 11 11 The eff The pr	017 the Issuer acquired the acquisition of Post een indicated separate ew of the occupancy ra 5: the Issuer's propert Property name Duetto I Pirita SC Upmalas Biroji BC G4S Headquarters Europa SC Domus Pro Retail Park Domus Pro Office CC Plaza Sky SC Lincona Vainodes I Postimaja Total portfolio	further pro- imaja was ly for the ate and yiel y portfolio, City Vilnius Tallinn Riga Tallinn Riga Tallinn Riga Tallinn Riga Tallinn ell diversifi	operties. The closed. In the retail park ar d of the prop , 31 March 20 Market value1 <i>Euro'000</i> 16,210 11,630 24,269 16,570 39,600 17,280 7,150 13,240 5,448 16,050 21,870 34,400 223,717 and Pirita SC ed both in ter	portfolio reach e table below o ad office in ord erty. 118 Rentable area, sqm 8,327 5,436 10,419 8,363 16,856 11,247 4,759 8,664 3,263 10,859 8,052 9,141 105,386 E is 100% due to rms of sectors a	Direct property yield2 7.5% 7.4% 7.6% 6.3% 7.7% 6.8% 8.3% 8.3% 7.6% 6.8% 4.7% 6.8% 4.7% 6.9% 0 a rental gua	ze on 13 he proper e more c Net initial yield3 6.9% 7.7% 6.8% 7.1% 5.8% 7.0% 6.1% 7.6% 7.6% 7.6% 7.6% 7.4% 6.6% 5.0% 6.4% rrantee.	February 2018 rty Domus Pro omprehensive Occupancy rate for Q1 2018 100.0% 99.8% 100.0% 95.8% 98.4% 89.5% 100.0% 99.3% 94.1% 100.0% 95.6% 97.4%
B.46	Most recent	and 20 when thas be overvie Table ! 1 2 3 4 5 6 7 8 9 10 11 11 The eff The pr	017 the Issuer acquired the acquisition of Post een indicated separate ew of the occupancy ra 5: the Issuer's propert Property name Duetto I Pirita SC Upmalas Biroji BC G4S Headquarters Europa SC Domus Pro Retail Park Domus Pro Office CC Plaza Sky SC Lincona Vainodes I Postimaja Total portfolio fective occupancy rate	further pro- imaja was ly for the ate and yiel y portfolio, City Vilnius Tallinn Riga Tallinn Riga Tallinn Riga Tallinn Riga Tallinn ell diversifi	operties. The closed. In the retail park ar d of the prop , 31 March 20 Market value1 <i>Euro'000</i> 16,210 11,630 24,269 16,570 39,600 17,280 7,150 13,240 5,448 16,050 21,870 34,400 223,717 and Pirita SC ed both in ter	portfolio reach e table below o ad office in ord erty. 118 Rentable area, sqm 8,327 5,436 10,419 8,363 16,856 11,247 4,759 8,664 3,263 10,859 8,052 9,141 105,386 E is 100% due to rms of sectors a	Direct property yield2 7.5% 7.4% 7.6% 6.3% 7.7% 6.8% 8.3% 8.3% 7.6% 6.8% 4.7% 6.8% 4.7% 6.9% 0 a rental gua	ze on 13 he proper e more c Net initial yield3 6.9% 7.7% 6.8% 7.1% 5.8% 7.0% 6.1% 7.6% 7.6% 7.6% 7.6% 7.4% 6.6% 5.0% 6.4% rrantee.	February 2018 rty Domus Pro omprehensive Occupancy rate for Q1 2018 100.0% 99.8% 100.0% 95.8% 98.4% 89.5% 100.0% 99.3% 94.1% 100.0% 95.6% 97.4%
B.46	Most recent net asset value	and 20 when thas be overvie Table ! 1 2 3 4 5 6 7 8 9 10 11 The eff The pr portfo	017 the Issuer acquired the acquisition of Post een indicated separate ew of the occupancy ra 5: the Issuer's propert Property name Duetto I Pirita SC Upmalas Biroji BC G4S Headquarters Europa SC Domus Pro Retail Park Domus Pro Office CC Plaza Sky SC Lincona Vainodes I Postimaja Total portfolio fective occupancy rate	further pro- imaja was ly for the ate and yiel y portfolio, City Vilnius Tallinn Riga Tallinn Riga Tallinn Riga Tallinn Riga Tallinn ell diversifi	operties. The closed. In the retail park ar d of the prop , 31 March 20 Market value1 <i>Euro'000</i> 16,210 11,630 24,269 16,570 39,600 17,280 7,150 13,240 5,448 16,050 21,870 34,400 223,717 and Pirita SC ed both in ter	portfolio reach e table below o ad office in ord erty. 118 Rentable area, sqm 8,327 5,436 10,419 8,363 16,856 11,247 4,759 8,664 3,263 10,859 8,052 9,141 105,386 E is 100% due to rms of sectors a	Direct property yield2 7.5% 7.4% 7.6% 6.3% 7.7% 6.8% 8.3% 8.3% 7.6% 6.8% 4.7% 6.8% 4.7% 6.9% 0 a rental gua	ze on 13 he proper e more c Net initial yield3 6.9% 7.7% 6.8% 7.1% 5.8% 7.0% 6.1% 7.6% 7.6% 7.6% 7.6% 7.4% 6.6% 5.0% 6.4% rrantee.	February 2018 rty Domus Pro omprehensive Occupancy rate for Q1 2018 100.0% 99.8% 100.0% 95.8% 98.4% 89.5% 100.0% 99.3% 94.1% 100.0% 95.6% 97.4%
B.46		and 20 when thas be overvie Table ! 1 2 3 4 5 6 7 8 9 10 11 The eff The pr portfo	017 the Issuer acquired the acquisition of Post een indicated separate ew of the occupancy ra 5: the Issuer's propert Property name Duetto I Pirita SC Upmalas Biroji BC G4S Headquarters Europa SC Domus Pro Retail Park Domus Pro Office CC Plaza Sky SC Lincona Vainodes I Postimaja Total portfolio fective occupancy rate	further pro- imaja was ly for the ate and yiel y portfolio, City Vilnius Tallinn Riga Tallinn Riga Tallinn Riga Tallinn Riga Tallinn ell diversifi	operties. The closed. In the retail park ar d of the prop , 31 March 20 Market value1 <i>Euro'000</i> 16,210 11,630 24,269 16,570 39,600 17,280 7,150 13,240 5,448 16,050 21,870 34,400 223,717 and Pirita SC ed both in ter	portfolio reach e table below o ad office in ord erty. 118 Rentable area, sqm 8,327 5,436 10,419 8,363 16,856 11,247 4,759 8,664 3,263 10,859 8,052 9,141 105,386 E is 100% due to rms of sectors a	Direct property yield2 7.5% 7.4% 7.6% 6.3% 7.7% 6.8% 8.3% 8.3% 7.6% 6.8% 4.7% 6.8% 4.7% 6.9% 0 a rental gua	ze on 13 he proper e more c Net initial yield3 6.9% 7.7% 6.8% 7.1% 5.8% 7.0% 6.1% 7.6% 7.6% 7.6% 7.6% 7.4% 6.6% 5.0% 6.4% rrantee.	February 201 rty Domus Pr omprehensiv Occupancy rate for Q1 2018 100.0% 99.8% 100.0% 95.8% 98.4% 89.5% 100.0% 99.3% 94.1% 100.0% 99.3% 94.1% 100.0% 95.6% 97.4%

Section C - Securities

C.1	Type and class of	
	securities	of a book-entry unit: EUR 1,000.
6.2	Common of	The ISIN code of the Bonds is EE3300111467.
C.2	Currency of securities issue	Euro
C.3	Number of securities issued	30 000
C.5	Restrictions on	Each Bond will be freely transferable after it has been registered into the respective book-entry
	transferability of securities	account.
C.8	Rights attached to the securities; ranking and limitations	The Bonds constitute direct, unsecured and unsubordinated obligations of the Issuer ranking pari passu among each other and with all other unsecured and unsubordinated indebtedness of the Issuer, save for such obligations as may be preferred by mandatory provisions of the Iaw.
		The Holders have the right to attend the Holders' Meeting or the procedure in writing. The Holders are entitled to repayment of the principal amount of the Bonds upon maturity and quarterly interest payments as stipulated in the Terms and Conditions of the Bond issue.
C.9	Interest and yield;	The issue date of the Bonds is 8 May 2018 (the "Issue Date"). The Bonds shall be repaid in full at
	name of the representative of debt security holders	their nominal principal amount on 8 May 2023 (the "Redemption Date") unless the Issuer has prepaid the Bonds. By subscribing for the Bonds, each initial holder of the Bonds, and, by acquiring the Bonds, each subsequent holder of the Bonds agrees to be bound by the Terms and Conditions of the Bond issue.
		The Bonds bear interest at the fixed rate of 4.25 per cent per annum. Interest shall be payable quarterly in arrears commencing on 8 August 2018 and thereafter on each 8 November, 8 February, 8 May and 8 August until the Redemption Date.
		The Issuer may have to redeem the Bonds on a date earlier than the Redemption Date upon an Event of Default (as defined in the Terms and Conditions of the Bond issue), in which case interest shall be payable until such earlier date. In addition, the Issuer may voluntarily redeem all but not only some, of the Bonds in full:
		(a) on any business day falling on or after the date falling two (2) years before the Redemption Date, at a price equal to one hundred and two (102.00) per cent. of the nominal principal amount together with accrued but unpaid interest; or
		(b) on any business day falling on or after the date falling one (1) year before the Redemption Date, at a price equal to one hundred and one (101.00) per cent. of the nominal principal amount together with accrued but unpaid interest.
		(c) on any business day falling on or after the date falling six (6) months before the Redemption Date, at a price equal to one hundred (100.00) per cent. of the nominal principal amount together with accrued but unpaid interest.
		The Bonds will bear interest at the interest rate applied to the nominal principal amount from, but excluding, the Issue Date up to and including the relevant Redemption Date. Interest shall be calculated on the basis of a 360-day year comprised of twelve months of 30 days each (30/360-days basis) and, in case of an incomplete month, the actual number of days elapsed.
		At the Issue Date, the yield to maturity of the Bonds at the issue price of 100 per cent, was 4.25 per cent per annum.
		The holders of the Bonds (the "Holders") are represented by the Holders' meeting or a procedure in writing.
C.10	Effect of the value of the underlying instrument on the interest amount	Not applicable. The Bonds have no underlying component that would affect the interest amount.
C.11	Listing and	The Management Company is planning to list the Bonds on Nasdaq Tallinn. Trading in the Bonds is
C.11	admission to trading	expected to commence on Nasdaq Tallinn on or about 30 August 2018.
	aumission to traumg	expected to commence on reasonal rammon of about 50 August 2016.

Section D - Risks

D.2	Key risks specific to	There are risks related to the Issuer and its business environment as wekk as to the Bonds					
0.2	the Issuer	which are listed below. The listing is not exhaustive, because there may be additional risks					
		and uncertainties not presently known to the Management Company, or risks that the					
		Management Company currently believes are immaterial, which could also impair the					
		Issuer's business, financial condition and results of operations and, thereby, the Issuer's					
		ability to fulfil its obligations under the Bonds and the value of the Bonds.					
		Macroeconomic fluctuations could negatively affect the rent rates, vacancy					
		levels, rental yields and cost of financing which, in turn, could have an adverse					
		effect of the Issuer's value of properties, financial position and cash flows.					
		 Imbalance of euro area could have material adverse effect on the Issuer's business, results of operations or financial condition. 					
		 The Issuer has a limited past performance, whereas also past performance is not 					
		a guarantee of the future performance of the Issuer.					
		• The successful implementation of the Issuer's investment strategy is subject to					
		risks such as limited availability of attractive commercial properties for sale,					
		unfavourable economic terms of potential investment targets, intensive					
		competition among investors for high quality properties and inability to raise debt financing at attractive terms.					
		 Newly acquired real estate assets could require unforeseen investments and/or 					
		demonstrate lower than expected performance and financial returns.					
		• If a tenant leaves, there is a risk that a new tenant may not be found at the					
		equivalent economic terms or at all for some time. There is also a risk that a tenant may not pay rent on time or at all.					
		 Increased competition in property industry may require the Issuer to invest in 					
		upgrading its properties and offer rent discounts to attract tenants.					
		• A fair value of the Issuer's property portfolio is subject to fluctuations.					
		• Investments in real estate are relatively illiquid and the Issuer may face					
		difficulties if required to dispose of investments.					
		 The Issuer employs a significant financial leverage when acquiring properties which also leads to interest rate risk, hedging risk and refinancing risk. 					
		 The Issuer may to a limited extent invest in development projects which typically 					
		involve greater risks than fully-developed properties.					
		• The Issuer is dependant of the performance of the Management Company.					
		The Issuer's insurance policies could be inadequate to compensate for losses					
		 associated with damage to its property assets, including loss of rent. The Issuer's properties could be subject to unidentified technical problems 					
		which could require significant capital investments.					
		• The Issuer may be drawn into legal disputes with tenants or counterparties in					
		real estate transactions.					
		 Use of external service providers involve risks related to the quality of services 					
		 and their cost. The Issuer could be held liable for environmental damage incurred in a property 					
		owned by the Issuer.					
		 Potential damage to the Issuer's reputation could affect its ability to attract and 					
		retain tenants at its properties as well as Management Company's ability to					
D 2	Kan siaha	retain personnel.					
D.3	Key risks specific to the securities	Risks related to the Bonds:					
	the securities	• The Bonds may not be suitable investment for all investors.					
		• The investors may loose the expected interest and their principle amount					
		invested.					
		 There is no guarantee or security provided, the Bonds will not constitute an 					
		 obligation to anyone else that the Issuer. Adverse change in the financial condition of the Issuer may cause decline in the 					
		 Adverse change in the financial condition of the Issuer may cause decline in the market price of the Bonds as well as illiquidity of the Bonds. 					
		 The Issuer may issue additional debt which may negatively affect the position 					
		the the Holders as the number of creditors and the amount of debt increase.					

•	The Issuer's inability to refinance its outstanding debt, including the Bonds, may have negative impact on the Issuer's operations and financial conditions and thus also on the chility to report the Bonds.
	thus also on the ability to repay the Bonds.
•	An active market for the Bonds may not develop.
•	The price of the fixed interest rate Bonds may decrease due to changes in the market interest rate.
•	Inflation may result in decline of the market price of the Bonds.
•	Investors whose financial activities are demoninated in other currencies than euro, may suffer from changing currency exchange rates.
•	The rating assigned to the Bonds by a credit rating agency may be withdrawn any time and this could adversely affect the trading price of the Bonds.
•	The Issuer's right to early redemption of the Bonds may cause the market price of the Bonds decrease.
•	The Holders have no voting rights in the Issuer and are not able to influence decisions by the Management Company.
•	Majority bondholders are in certain cases able to take decisions on behalf of all the Holders.
•	The Agent is acting as the representative of the Holders and the Holders will not be able to take direct actions against the Issuer.
•	Changes in legislation may have material adverse effect of the Issuer's business and financial condition.
•	Issuing agent may have conflicting interests.
	Investors are dependent on the functionality of Nasdaq CSD SE.
•	investors are dependent on the functionality of Nasuay CSD SE.

Section E - Offer

5.01		
E.2b	Reasons for the	Part of the proceeds from the issue of the Bonds have been or will be used to refinance a
	offer and use of	portion of existing bank loans in order to minimize the amortisation of bank loan principal
	proceeds	and rest of the proceeds will be used to finance the Group's investments.
E.3	Terms and	Issue date: 8 May 2018.
	conditions of the	Redemption Date: 8 May 2023.
	offering	Aggregate nominal value of the Bonds: EUR 30,000,000.
		Interest payment dates: quarterly in arrears on each 8 August, 8 November, 8 February
		and 8 May, with the first interest payment date on 8 August 2018.
		Interest: 4.25 per cent per annum.
		At the Issue Date, the yield to maturity of the Bonds at the Issue Price of 100% was 4.25
		per cent per annum.
		Redemption: at par, bullet, on the Redemption Date.
		Minimum subscription amount: EUR 100,000.
		Register of the Bonds: Nasdag CSD SE.
		Applicable law: Estonian law.
E.4	Material and	Interests of the Sole Bookrunner: Business interest customary in the financial markets. The
	conflicting interests	Sole Bookrunner will be paid a fee by the Issuer in respect of the issue of the Bonds. The
	J	Management Company is not aware of any conflicts of interests related to the Bonds.
E.7	Expenses charged	The Issuer will not charge any expenses to the investor with respect to issuance of the
	to the investor	Bonds. The Issuer shall pay any registration fee and other public fees accruing in
		connection with the Initial Bond Issue or a Subsequent Bond Issue, but not in respect of
		trading in the secondary market (except to the extent required by applicable law), and
		shall deduct at source any applicable withholding tax payable pursuant to law. The Issuer
		shall not be liable to reimburse any registration fee or public fee or to gross-up any
		payments under the Terms and Conditions of the Bonds by virtue of any withholding tax.
	1	payments and eliminate conditions of the bonds by write of any withholding tax.

2. RISK FACTORS

Any investment in the Bonds is subject to a number of risks. Accordingly, prior to making any investment decision, prospective investors should carefully consider all the information contained in the Terms and Conditions and, in particular, the risk factors described below. The Management Company considers the following risks to be material for prospective investors in the Issuer.

However, the following is not an exhaustive list or explanation of all risks that prospective investors may face when making an investment in the Bonds and should be used as guidance only. Additional risks and uncertainties not currently known to the Management Company, or that the Management Company currently deems immaterial, may also have an adverse effect on the Issuer's financial condition, business, prospects and/or results of operations. In such case, the market price of the Bonds could decline and investors may lose all or part of their investment. Investors should consider carefully whether an investment in the Bonds is suitable for them in light of the information in the Terms and Conditions and their personal circumstances. Investors should consult a competent independent professional advisor who specializes in advising on the acquisition of debt securities. The order in which risks are presented is not necessarily an indication of the likelihood of the risks actually materializing, of the potential significance of the risks or of the scope of any potential harm to the Issuer's business, financial condition, results of operations and prospects. Prospective investors should read this section in conjunction with the entire Terms and Conditions.

Risks related to the Issuer

Exposure to macroeconomic fluctuations

Real estate industry in general and the Issuer are materially exposed to macroeconomic fluctuations. Such factors as general business cycle, GDP growth, inflation, employment, wage growth and interest rates influence demand and supply in the property market. Economic downturn could negatively affect rent rates, vacancy levels, rental yields and cost of financing which, in turn, could have an adverse effect on the Issuer's value of properties, financial position and cash flows.

Real estate properties that the Issuer owns are all located in the Baltic States. The Issuer's investment strategy stipulates that all additions to the property portfolio will also be based in the Baltics. Hence, the Issuer is primarily exposed to the economic developments in Lithuania, Latvia and Estonia. However, since these economies are rather small and actively engaged in foreign trade, the Baltics are not immune to regional and global macroeconomic fluctuations. Baltic economies are closely linked with the health of the overall EU and the euro area - their main trading partner, a source of structural funds and, due to the adoption of single currency, a base for monetary policy. A slowdown in the EU may negatively affect economies of the Baltic States leading to an adverse effect on the Issuer's business operations.

Economic growth impacts employment which drives demand for office space. Employment and wage growth, also influenced by GDP expansion, affect retail trade – a basis for demand for retail space. Thus, GDP growth rate (as well as expectations for future growth) is an important factor in regards to formation of demand for commercial space.

Expansion rates of Baltic economies gathered pace in the course of 2017 with Estonian GDP adding 4.9%, Lithuanian 3.8% and Latvian 4.5%. In Estonia, The largest contributor to the GDP growth in Estonia was the construction sector, which remains highly dependent on public sector demand and, in turn, susceptible to fluctuations in the absorption EU funding. The employment level of 68.5% reached last year was the highest in the EU and also an all-time record in Estonia's modern history. The situation in Lithuanian and Latvian labour markets has also become tighter, mainly due to emigration and skill mismatches (the two respective levels unemployment were 7.1% and 8.7% in 2017). Trends in migration, last quarter of 2017 in Lithuania have started to turn with the number of people leaving the country finally falling, whereas immigration has started to increase. In Latvia, due to rising number of vacancies and demand for workers in construction, retail, and transport sectors, unemployment level is expected to drop to 7.2% this year and 6.4% in 2019.

GDP growth in all three Baltic countries is expected to slow down moderately (by 0.4-0.9 percentage points) in 2018, but still remain well above the last 5 years' average in the next couple of years. Extended periods of slower economic growth could put pressure on vacancy levels, rent rates and yield requirements that may negatively affect the Issuer's value of properties, financial position and cash flows.

The majority of the Issuer's lease agreements with tenants stipulate that rent rates are indexed to CPI. Low inflation or

deflation could result in slower than anticipated growth in rent rates and rental income. The European Central Bank (ECB), which sets the monetary policy for the Baltic States (as they are members of the euro zone), targets consumer price growth of slightly below 2%. In 2017, the rate of inflation in the Baltics increased well above the ECB target and was among the highest in EU-28 (prices increased 3.7% in both, Estonia and Lithuania, whereas in Latvia a more moderate rate of 2.9% was registered). In 2018-2019, price growth in all three countries is expected to slow, but to remain well above the 2% mark. More moderate price growth should ease the downward pressure on private consumption in the Baltics.

Imbalance of the EMU could have a material impact on the Issuer's business

All the countries where the Issuer holds its real estate property are member states of the EU as well as belong to the EMU, i. e. have euro as their currency. Financial risks related to the euro area and its member states may affect the Issuer's operating environment either directly or indirectly through the common currency and monetary policy. The prolonged and deep fiscal deficits, high indebtedness and unemployment rate in certain EMU member state constitute significant economic problems. If the normalization of the imbalances arisen in the economy of the euro area cannot be solved to a sufficient extent and confidence in the public economy of the euro area cannot be restored, this may have a material adverse on the Issuer's business, results of the operations, or financial condition.

Limited operating history of the Issuer

The Issuer was established in 2016 and has limited prior operating history upon which an investor can base his/her expectations for future success or failure. However, before formation of the Issuer the Management Company has been engaged in the management of Baltic Opportunity Fund which was merged into the Issuer. The Management Company has significant experience from managing the property that was assigned to the Issuer through the Merger. Therefore, the experience from managing of BOF and success in the business in general and in structuring and negotiating acquisitions and investments in particular can be used in the managing of the Issuer. Still, the past performance of these investments is not necessarily indicative of the future investment results of the Issuer.

Implementation of investment strategy

As at the date of this Listing Prospectus, the Issuer owns 11 commercial properties, representing a total rentable area of 105.5 thousand sqm. Using proceeds from the Bond issuance, the Issuer targets to refinance a portion of its real estate loans and use the proceeds for general corporate purposes including investment activities. Over long term the Issuer aims to expand the property portfolio substantially by acquiring attractive commercial, primarily office and retail, real estate assets at central and strategic locations in Lithuania, Latvia and Estonia. The successful implementation of the investment strategy is subject to risks such as limited availability of attractive commercial properties for sale, unfavourable economic terms of potential investment targets, intensive competition among investors for high quality properties and inability to raise debt financing at attractive terms.

Availability of properties for potential acquisitions depends on the total size of the real estate market, development activity of new projects, yield dynamics and general macroeconomic conditions. According to Colliers, in 2017 volume of property transactions in the Baltics reached EUR 0.9 bn of which office and retail properties accounted for ~70% (~0.66 bn). At the end of 2017 office stock amounted to ca. 2,0 million sqm GLA and space in shopping centers was 1,9 million sqm GLA in the capital cities of the Baltic States. Development of new projects has accelerated in recent years and most of new developments were successful in attracting tenants so far. Not all properties fall under the Issuer's selection criteria for investment targets. The Issuer is pursuing top-of-the-market assets at central and strategic locations and in high demand from tenants.

Availability of commercial properties is also determined by their owners' willingness to sell which tends to increase with declining yield requirements in the real estate market. However, this may result in assets being too highly priced and, hence, economically unattractive for investment. Property prices may also be pushed up by intensive competition among real estate investors. Competitors could have greater financial resources and lower cost of capital than the Issuer allowing them to pay higher prices.

In long term, the Issuer targets LTV ratio of 50%. Ability to borrow at attractive terms plays a major role in the investment strategy. Availability and attractiveness of debt financing are linked to interest rates and general situation in financial markets. Increased interest rates and a negative climate in the markets could limit the Issuer's ability to pursue its investment strategy.

The past performance is not a guarantee of the future performance of the Issuer

The Issuer is reliant on the Management Company to identify and manage prospective investments in order to create value for Issuer unit-holders and bondholders. The past performance of the Issuer is not indicative, or intended to be indicative, of the future performance or results of the Issuer. As a result, none of the historical information presented by the Issuer or available publicly is directly comparable to the Issuer's business or the returns which the Issuer may generate. In addition, the previous investments of the Issuer may not be directly comparable with the Issuer's proposed business.

Acquisition of properties and their performance

Any decision by the Issuer to acquire a property is based on thorough evaluation and due diligence of an asset. Numerous factors that the Issuer assesses include the technical shape of a property, operating and financial performance, tenants mix, future cash flow generation, rate of return and how an asset fits the Issuer's investment strategy and existing portfolio. However, there is a risk that the Issuer in its examination of potential investment target could fail to identify and address certain important factors and associated risks.

The Issuer aims to acquire full title to each property, however in some cases the Issuer may decide to acquire property in coownership with third parties. Thus, situations may arise where the Issuer may be prevented from the use of land on commercially acceptable terms due to the use of land or conditions set by other co-owners. For example, Europa SC is located on land plots in co-ownership with third persons. Although, Europa SPV is in the process of agreeing on specific land use and lease terms with the other co-owner, there is a risk in such situations that the Issuer may be obliged to pay unplanned rent for the use of the land (also retrospectively). In addition, disagreements or lack of agreements with other co-owners may restrict the Issuer to obtain relevant construction permits for reconstruction or repair the property. If the co-ownerships were to develop in a way that is disadvantageous to the Issuer, this could have a negative impact on the Issuer's operation, financial positions and earnings.

There is no guarantee that cash flow projections in property appraisals will resemble actual future cash flows. Hence, newly acquired real estate assets could require unforeseen investments and/or demonstrate lower than expected performance and financial return adversely affecting the Issuer's financial position and cash flows.

Specific investment risks

With respect to investments in the form of real estate property, the Issuer will incur the burden of ownership, which includes the paying of expenses, taxes, maintaining such property and any improvements thereon and ultimately disposing of such property. In order to meet demands from the market or government authorities or other legal requirements, maintenance costs may be substantial and unforeseen. In addition, certain of the mortgage financing is structured so that all or a substantial portion of the principal will not be paid until maturity, which increases the risk of default at that time. The risk of partial or a total loss of capital does exist and investors should not subscribe unless they can readily bear the consequences of such a loss.

Tenants and rental income

The Issuer's revenue will be mainly comprised of rents paid by tenants at its retail and office properties. If a tenant decides not to renew or extend a lease agreement, there is a risk that a new tenant may not be found at the equivalent economic terms or at all for some time adversely affecting rental income of the property. The Issuer seeks to minimize this risk by limiting concentration of tenants, signing long term lease agreements and scattering their ending dates over time horizon (to avoid many lease contracts ending at one point in time). There is also a risk that a tenant may not pay rent on time or at all failing to meet its contractual obligations to the Issuer. This risk increases in the times of economic downturn. Any decrease in rental income is likely to negatively affect the Issuer's value of properties, financial position and cash flows.

2 of the properties belonging to the Issuer - Coca Cola Plaza and G4S Headquarters in Tallinn - have a single tenant, Forum Cinemas and G4S respectively, occupying 100% of the properties. If they terminate their lease agreements, there is a risk involved with finding new tenants. Furthermore, the premises may have to be renovated and adjusted to serve new tenants, which could affect the Issuer's financial condition and returns negatively.

If tenants risk realizes, the Issuer's ability to comply with the loan agreements may be endangered. Should the Issuer breach the covenants of the loan agreements, additional financing costs may arise and accelerated debt repayments may be

demanded. That may lead to additional capital raisings by the Issuer or its restructuring.

Competition

Commercial real estate is a competitive industry. To maintain the attractiveness of its properties the Issuer has to react quickly to changes in the competitive environment. Possible responses to competitors' actions include upgrading properties with new features (for instance, smart technologies and environmental solutions), their refurbishment, rent discounts and greater promotion and marketing activities. These could result in unforeseen substantial expenses adversely affecting the Issuer's financial position and cash flows.

Supply of commercial premises increases with commissioning of newly developed properties. If additions to the supply are not matched by an increase in demand for commercial space, new properties could raise vacancy levels and reduce rent rates in the market, especially, for older and lower quality premises as tenants tend to prefer newer spaces. Therefore, elevated development activity in office and retail property markets in the Baltics may have an adverse effect on the Issuer's rental income and, in turn, on its value of properties, financial position and cash flows.

Fluctuations in value of property portfolio

The Issuer's properties will be recognized at fair value on the balance sheet while changes in this value are recorded on the income statement. The fair value of each property is estimated by an independent appraiser twice a year. Valuation is based on a discounted cash flow model which takes into account property-specific factors (rents, vacancy rates and operating costs) and industry-specific factors (costs of capital and exit yield). Since these factors are subject to variation over time, the fair value of the Issuer's properties could both appreciate and depreciate. Weakening characteristics of the property portfolio (declining rents and occupancy) and/or negative climate in the real estate industry (increased cost of capital and higher yield requirement) would result in the decrease in the fair value of the Issuer's assets adversely affecting its earnings and financial position.

Real estate investments are relatively illiquid

Investments in property can be relatively illiquid for reasons including but not limited to the long-term nature of leases, commercial properties being tailored to tenants' specific requirements and varying demand for commercial property. Such illiquidity may affect the Issuer's ability to vary its portfolio or dispose of properties in a timely fashion and/or at satisfactory prices in response to changes in economic, property market or other conditions. This may have a material adverse effect on the Issuer's business, financial condition, results of operations and prospects.

If the Issuer is required to dispose of investments at any time (for example due to a requirement of the lending bank), there can be no assurance that, at the time the Issuer seeks to dispose of assets (whether voluntarily or otherwise) relevant market conditions will be favourable or that the Issuer will be able to maximise the returns on such disposed assets. It may be especially difficult to dispose of certain types of real estate during recessionary times. To the extent that market conditions are not favourable, the Issuer may not be able to dispose of property assets at a gain and may even have to dispose of property assets at a loss. Furthermore, the Issuer may be unable to dispose of investments at all, which would tie up the capital invested in such assets and could impede the Issuer's ability to take advantage of other investment opportunities.

Interest rate risk

Debt is a significant source of financing for the Issuer. It targets 50% LTV ratio implying that half of the capital requires interest payments. The Issuer's cost of debt depends primarily on the market interest rates, margin demanded by credit providers and Issuer's targeted debt management strategy – weights of fixed and variable debt, duration of debt. Fluctuations in interest rates could adversely affect the Issuer's financial position, cash flows and its ability to acquire new properties.

Hedging Risks

In connection with certain investments the Management Company may employ hedging techniques designed to protect the Assets against adverse movements in for example interest rates. While such transactions may reduce certain risks, such transactions themselves may entail certain other risks. In case the derivative has to be terminated prematurely due prepayment of the loan ahead of its schedule, change of other financing terms or full repayment of the loan before its maturity, termination cost of hedging might be very high depending on interest rate on the market.

Thus, while the Issuer may benefit from the use of these hedging mechanisms, unanticipated changes in interest rates or currency exchange rates may result in a poorer overall performance for the Issuer than if it had not entered into such hedging transactions.

Refinancing risk

At maturity of the Issuer's debts, the Issuer will be required to refinance such debt. The Issuer's ability to successfully refinance such debt is dependent on the conditions of the financial markets in general at such time. As a result, the Issuer's access to financing sources at a particular time may not be available on favourable terms, or at all. The Issuer's inability to refinance its debt obligations on favourable terms could have a material adverse effect on the Issuer's business, financial condition and results of operations.

Credit risk

Credit risk is the risk that a counterparty is unable to fulfil its financial obligations to the Issuer. Credit risks exists e.g. in relation to the Issuer's tenants, when investing excess liquidity and when entering into loan agreements. Should these counterparties be unable to fulfil their financial obligations towards the Issuer, this could have a material adverse effect on the Issuer's business, financial condition and results of operations.

Liquidity risk

Liquidity risk is the risk that the Issuer cannot meet its payment obligations at the due date without the cost of obtaining means of payment increasing substantially. If the Issuer's sources of funding are not deemed sufficient, this may have a material adverse effect on the Issuer's business, financial condition and results of operations.

Property development risks

The Issuer may, to a limited extent, invest in distressed assets, undeveloped land and certain development properties. Such investments may also be made in companies or ventures, with a view to acquiring or leasing land upon which such coinvestors may become tenants on favourable terms. Undeveloped land and development properties typically involve greater risk than existing properties as they do not generate operating revenue while incurring costs, including construction and development costs, property taxes and insurance. Risks associated with development activities also include the risk of spending capital and resources on projects that may end up being abandoned, construction cost overruns, time delays and that occupancy levels and rental rates are lower than originally anticipated.

Moreover, if the Issuer's third party contractors fail to successfully perform the services for which they have been engaged, either as a result of their own fault or negligence, or due to the Issuer's failure to properly supervise any such contractors, this could have a material adverse effect on the Issuer's business, financial condition, results of operations and prospects.

Reliance on the performance of the Management Company

The Issuer's asset portfolio is to be externally managed and the Issuer will rely on the Management Company, and the experience, skill and judgment of the Management Company, in identifying, selecting and negotiating the acquisition of suitable investments. Furthermore, the Issuer will be dependent upon the Management Company's successful implementation of the Issuer's investment policy and investment strategies, and ultimately on its ability to create a property investment portfolio capable of generating desirable returns. There can be no assurance that the Management Company will be successful in achieving the Issuer's objectives.

The Management Company is also responsible for carrying out the day-to-day management and administration of the Issuer's affairs and, therefore, any disruption to the services of the Management Company could cause a significant disruption to the Issuer's operations until a suitable replacement is found. The Management Company holds an alternative investment fund manager license issued by EFSA. If due to any reason the license is revoked or suspended, the Management Company will not be allowed to manage the Issuer. In such case the management of the Issuer will be transferred to the Depositary of the Issuer, who will have to find a new management company, or start liquidation. During such period the Issuer will not have active management, which may have negative consequences for the financial results of the Issuer.

Moreover, there may be circumstances in which the members of the Management Board or Supervisory Council of the

Management Company have, directly or indirectly, a material interest in a transaction being considered by the Issuer or a conflict of interest with the Issuer. The Supervisory Board of the Issuer has the right to decide on the situations of conflict of interest.

The Issuer or its subsidiaries employ no staff. However, the Management Company of the Issuer needs personnel in order to facilitate management of the Issuer and provide related services. Therefore, the success of the Issuer's operations depends on its Management Company's ability to hire, motivate and retain professionals with required skills, knowledge and experience. An unexpected departure of a fund manager and delays in selection of a replacement may negatively affect the Issuer's operations, implementation of its strategy and financial results.

Insurance coverage

The Issuer's insurance policies could be inadequate to compensate for losses associated with damage to its property assets, including loss of rent. According to the Issuer's strategy, insurance of each property has to include rent coverage of at least 18 months in the case of fire, destruction or other events that could damage a property. Any losses exceeding amounts covered by insurance contracts may have an adverse effect on the Issuer's business operations, financial position and cash flows.

Technical risks

Although the Issuer invests in the maintenance of its existing properties and conducts a thorough technical examination of potential investment targets, its properties could be subject to technical problems such as construction defects, other hidden defects and contamination. Elimination of these problems could require substantial investments and, thus, have an adverse effect on Issuer's financial position and cash flow.

Changes in legislation and taxes

The Issuer's operations are regulated by the legislation of each country where itself or its SPVs operate. In addition, the Issuer's operations may be affected by regional or supranational regulations, such as EU legislation. In the view of the Management Company, the Issuer complies with all legislative requirements and other regulations as at the date of this Annex. Legislation and other regulations may, however, change, and the Management Company cannot guarantee that it would in such cases be able to comply immediately, without material measures, with the requirements of changed legislation or other regulations. For instance, changes in law and regulations or their interpretation or application practices concerning investment activities, environmental protection and taxation may have a material adverse effect on the Issuer's operations. Adapting the Issuer's operations to any of the changes described above may incur costs for the Issuer that are difficult to anticipate, which in turn may have a material adverse effect on the Issuer's business, results of operations, and financial condition.

Dispute risks

The Issuer has currently no ongoing tax or civil court cases or other issues that could have a significant negative impact on the Issuer's business, financial position and earnings.

The Issuer's business is investing in real estate properties whose space is leased out to tenants. There is a risk that the Issuer may be drawn into legal disputes with tenants or counterparties in real estate transactions. Negative outcome of such disputes could adversely affect Issuer's operations, financial position and cash flows. The Management Company uses its best endeavours to conclude agreements correctly and communicate in a respectful manner with all counterparties. All misunderstandings are tried to be settled by a mutual agreement. Nevertheless, the emergence of disputes cannot be excluded.

Use of external service providers

The Management Company utilises external service providers in its operations in connection with maintaining and constructing the Issuer's properties, generally in relation to the Issuer management, as well as in connection with the planning development projects. The availability, terms and conditions, price, and quality of these external services, as well as the possibility of transferring any increases in the cost of these services to the tenants, are material to the Issuer's business. The failure to procedure services or to transfer the increase in their costs to tenants may have a material adverse effect on

the Issuer's business, result of operations, and financial condition. Nevertheless, the Management Company does not regard this risk as a major risk, because firstly, the Management Company chooses service providers with due care, and secondly, in case of a failure of a service provider to provide a service, the Management Company is able to find a replacement or is able to provide the services itself.

Environmental liabilities

As the owner of real estate property, the Issuer could be held liable for possible environmental damage caused by operations carried out in such property if such operations have not been carried out in accordance with applicable regulations. Although in the Management Company's view properties that the Issuer targets to invest in are generally not used for operations that could be particularly harmful to the environment, it cannot be ruled out that the Issuer could be held liable for environmental damage incurred in a property owned by the Issuer. Such environmental liability could, if materialised, have a material adverse effect on the Issuer's business, results of operations, and financial condition.

Damage to the Issuer's reputation risk

The Issuer's ability to attract and retain tenants at its properties as well as Management Company's ability to retain personnel in its employment may suffer if the Issuer's reputation is damaged. Matters affecting the Issuer's reputation may include, among other things, the quality and safety of its properties and compliance with legislation and official regulations. Any damage to the Issuer's reputation may have a material adverse effect on the Issuer's business, results of operation, and financial condition.

Risks Related to the Bonds

The following risk factors are, among other things, material in order to assess the risks associated with the Bonds.

The Bonds may not be a suitable investment for all investors

The Bonds may not be a suitable investment for all investors. Thus, each potential investor in the Bonds must assess the suitability of that investment in light of their own circumstances. A potential investor should not invest in the Bonds unless it has the expertise (either personal or with the relevant support from a financial advisor) to evaluate how the Bonds will perform under changing conditions, the resulting effects on the value of the Bonds and the impact this investment will have on the potential investor's overall investment portfolio. In particular, each potential investor should:

- have a sufficient knowledge and experience to make a meaningful evaluation of the Bonds, the merits and risks of
 investing in the Bonds and the information contained or referred to in this Annex, the Terms and Conditions and
 documents attached to this Annex;
- have access to, and knowledge of, appropriate analytical tools to evaluate, in the context of its particular financial situation, an investment in the Bonds and the impact the Bonds will have on its overall investment portfolio;
- have sufficient financial resources and liquidity to bear all of the risks of an investment in the Bonds;
- understand thoroughly the terms of the Bonds and be familiar with the behaviour of any relevant financial markets; and
- be able to evaluate either independently or with the relevant support from a financial adviser possible scenarios
 for economic, interest rate and other factors that may affect its investment and its ability to bear the associated
 risk.

Possibility to forfeit interest and principle amount invested

Should the Issuer become insolvent, and insolvency proceedings of the Issuer are initiated during the term of the Bonds, an investor may forfeit interest payable on, and the principle amount of, the Bonds in whole or in part. An investor is always solely responsible for the economic consequences of its investment decisions.

No guarantee or security

The Bonds will not constitute an obligation of anyone other than the Issuer and they will not be guaranteed. No one other than the Issuer will accept any liability whatsoever in respect of any failure by the Issuer to pay any amount due under the Bonds.

The Bonds are unsecured debt instruments and the Holders would be unsecured creditors in the event of Issuer's insolvency. As of 31 December 2017, the secured creditors of the Issuer are AB SEB bankas, AS SEB Pank, AS SEB banka, Swedbank AB,

Nordea Bank AB and OP Corporate Bank Plc (total amount 98.3 million EUR). In the event of insolvency, the Issuer's assets will be used for settling the Holders' claims only after the claims of mentioned banks and other preferential creditors are satisfied.

The Bonds do not contain provisions designed to protect the Holders from a reduction in the creditworthiness of the Issuer.

Adverse change in the financial condition or prospects of the Issuer

Any adverse change in the financial condition or prospects of Issuer may have a material adverse effect on the liquidity of the Bonds, and may result in a material decline in their market price. Such adverse change may result in a reduced probability that the Holders will be fully repaid on time. This provision concerns for the principal and interest amounts and/or any other amounts and items payable to the Holders pursuant to the Terms and Conditions of the Bond issue from time to time.

No limitation on issuing additional debt

The Issuer is not prohibited from issuing further debt up to 65% leverage which is limited by the Issuer rules. If the Issuer incurs significant additional debt of an equivalent seniority with the Bonds, it will increase the number of claims that would be equally entitled to receive the proceeds, including those related to the Issuer's possible insolvency. Further, any provision which confers, purports to confer, or waives a right to create security interest in favour of third parties, such as a negative pledge, is ineffective against third parties since: (i) it is an issue of a contractual arrangement only being binding upon the parties to such contractual arrangement; (ii) there is no specific legislation in Estonia providing beneficiaries of negative pledge undertakings or covenants with a preferred position vis-a-vis the claims of third parties; and (iii) no registry or public record exists in Estonia through which negative pledge undertakings or covenants could be filed to obtain a preferred position. Should the Issuer breach its obligations under such undertakings and covenants and create a security interest in favour of a third party, such third party would obtain a valid and enforceable security interest over the pledged asset.

Refinancing risk

The Issuer may be required to refinance certain or all of its outstanding debt, including the Bonds. The Issuer's ability to successfully refinance its debt depends on the conditions of debt capital markets and its own financial condition. The Issuer's inability to refinance its debt obligations on favourable terms, or at all, could have a negative impact on the Issuer's operations, financial condition, earnings and on the Holders' recovery under the Bonds.

An active market for the Bonds may not develop

The Bonds constitute a new issue of securities by the Issuer. Prior to the admission to trading on the regulated market, there is no public market for the Bonds.

Although application will be made for the Bonds to be admitted to trading on Nasdaq Tallinn stock exchange, there is no assurance that such application(s) will be accepted and the Bonds will be admitted to trading. In addition, admission of the Bonds on a regulated market will not guarantee that a liquid public market for the Bonds will develop or, if such market develops, that it will be maintained, and neither the Issuer, nor the Sole Bookrunner or the Issuing Agent is under any obligation to maintain such market. If an active market for the Bonds does not develop or is not maintained, it may result in a material decline in the market price of the Bonds, and the liquidity of the Bonds may be adversely affected. In addition, the liquidity and the market price of the Bonds can be expected to vary along with the changes in market and economic conditions, the financial condition and the prospects of the Issuer, as well as many other factors that generally influence the market price for securities. Accordingly, due to such factors the Bonds may trade at a discount to the price at which the Holders purchased the Bonds. Therefore, investors may not be able to sell their Bonds at all or at a price that will provide them with a yield comparable to similar financial instruments that are traded on a developed and functioning secondary market. Further, if additional and competing financial instruments are introduced on the markets, this may also result in a material decline in the market price and value of the Bonds.

Risks related to interest rate and inflation

Investor to the Bonds with a fixed interest rate is exposed to the risk that the price of such security could fall as a result of changes in the market interest rate. Market interest rates follow the changes in general economic conditions, and are affected by, among many other things, demand and supply for money, liquidity, inflation rate, economic growth, central banks' benchmark rates, and changes and expectations related thereto.

While the nominal compensation rate of a security with a fixed interest rate is fixed during the term of such security or during a certain period of time, market interest rates typically change continuously. In case market interest rates increase, the market price of such a security typically falls, until the yield of such security provides competitive risk-adjusted return. If market interest rates fall, the price of a security with a fixed interest rate typically increases, until the yield of such a security provides competitive risk-adjusted return. Consequently, the Holders should be aware that movements of market interest rates may result in a material decline in the market price of the Bonds and can result in losses for the Holders if they sell the Bonds. Furthermore, past performance of the Bonds is not an indication of their future performance.

Also, inflation may result in a decline of the market price of the Bonds, as it decreases the purchasing power of a currency unit and respectively the received interest.

Exchange rate risk

The Issuer will pay principal and interest on the Bonds in EUR. This presents certain risks relating to currency conversions if an investor's financial activities are denominated principally in a currency or currency unit (the "**Investor's Currency**") other than EUR. These include the risk that exchange rates may significantly change (including changes due to evaluation of EUR or revaluation of the Investor's Currency) and the risk that authorities with jurisdiction over the Investor's Currency may impose or modify currency exchange controls. An appreciation in the value of the Investor's Currency relative to EUR would decrease the Investor's Currency-equivalent: (i) yield on the Bonds; (ii) value of the principal payable on the Bonds; and (iii) market value of the Bonds.

Credit ratings

While the Bonds are rated by a credit rating agency, such rating may not reflect the potential impact of all risks related to the structure, market, additional factors discussed above, or other factors that may affect the value of the Bonds. A credit rating is not a recommendation to buy, sell or hold securities and may be revised or withdrawn by the rating agency at any time. Any adverse change in an applicable credit rating of the Issuer could adversely affect the trading price of the Bonds.

Risks related to early redemption

The Terms and Conditions give the Issuer a right to redeem the Bonds early, which means that all, not only some, Bonds may be redeemed prior to agreed maturity date. There is a risk that such right entails that the market value of such Bonds will be lower. As long as the Issuer has such right, the market value of such Bonds will generally not increase substantially above the rate at which they can be redeemed.

As stated in the Terms and Conditions, the Issuer may due to a Delisting Event be obliged to repurchase the Bonds prior to the maturity date, therefore it may not be possible for Holders to reinvest such proceeds at an effective interest rate as high as the interest rate on the Bonds and may only be able to do so at a significantly lower rate. It is further possible that the Issuer will not have sufficient funds at the time of the mandatory prepayment to make the required redemption of Bonds.

No voting rights

The Bonds carry no voting rights. Consequently, the Holders cannot influence any decisions by the Issuer's management concerning, for instance, the capital structure of the Issuer.

Holders' meeting

The Terms and Conditions include certain conditions regarding Holders' meetings, or Written Procedures, that can be held in order to resolve matters relating to the Holders' interests. The Terms and Conditions allow for stated majorities to bind all Holders, including Holders who have not participated in and voted at the actual Holders' meeting, or Written Procedure, or have voted differently than the required majority, to decisions that have been taken at a duly convened and conducted Holders' meeting or through Written Procedure. This entails a risk that a Holder will be bound by a decision with which the Holder disagrees.

Amendments to the Bonds bind all Holders

The Terms and Conditions of the Bonds contain provisions for Holders to consider matters affecting their interests generally. The decisions of Holders (including amendments to the Terms and Conditions of the Bonds), subject to defined majorities requirements, will be binding to all Holders, including Holders who did not vote and Holders who voted in a manner contrary to the majority. This may cause financial losses, among other things, to all Holders, including the Holders who did not vote and Holders who voted in a manner contrary to the majority.

Holders' representation

The Agent will, in accordance with the Terms and Conditions, represent the Holders in respect of the Bonds. Thus, a Holder is not entitled to bring directly any actions against the Issuer relating to the Bonds. However, there is still a possibility that a Holder, in certain situations, brings own actions against the Issuer, which may adversely affect the accomplishment of actions against the Issuer, including acceleration of the Bonds. To enable the Agent to represent the Holders in court, the Holders may have to submit a written power of attorney for legal proceedings. Should such power of attorney not be submitted by all Holders, such legal proceedings could be negatively affected.

Under the Terms and Conditions a Holders interest protector (the Agent) has the right in some cases to make decisions and take measures that bind all Holders. Consequently, the actions of the Agent in such matters could impact a Holder's rights under the Terms and Conditions in a manner that would be undesirable for some of the Holders.

No assurance on change of laws or practices

The Bonds are governed by the laws of the Republic of Estonia. Estonian laws (including but not limited to tax laws) and regulations governing the Bonds may change during the life of the Bonds, and new judicial decisions can be issued and/or new administrative practices be adopted. No assurance can be given as to the impact of any of such possible changes of laws or regulations, or new judicial decision or administrative practice taking place after the date of the Bond issuance. Hence, such change may have a material adverse effect on the Issuer's business, financial condition, results of operations and/or future prospects and, thereby, the Issuer's ability to fulfil its obligations under the Bonds.

Adverse changes in the tax regime applicable in respect of transacting with the Bonds or receiving interest or principal payments based on the Bonds may result in an increased tax burden of the Holders and may therefore have adverse effect on the rate of return from the investment into the Bonds.

Certain material interests

The Issuing agent has engaged in, and may in the future engage in, investment banking and/or commercial banking or other services provided to the Issuer's Group in the ordinary course of business. Therefore, conflicts of interest may exist or may arise as a result of the Issuing Agent's current or future engagement in transactions with other parties, having multiple roles or carrying out other transactions for third parties with conflicting interests.

Nasdaq CSD SE

The Bonds will be affiliated to the account-based system of the Nasdaq CSD SE (Societas Europaea) – the regional central securities depository in the Baltics, and no physical Bonds will be issued. Clearing and settlement relating to the Bonds will be carried out within the depository's book-entry system as well as payment of interest and repayment of the principal. Investors are therefore dependent on the functionality of the Nasdaq CSD SE's account-based system.

Restrictions on the transferability of the Bonds

The Bonds have not been and will not be registered under the U.S. Securities Act of 1933, as amended, or any U.S. state securities laws. Subject to certain exemptions, a holder of the Bonds may not offer or sell the Bonds in the United States. The Issuer has not undertaken to register the Bonds under the U.S. Securities Act or any U.S. federal or state securities laws or to effect any exchange offer for the Bonds in the future. Furthermore, the Issuer has not registered the Bonds under any other country's securities laws, other than laws of the Republic of Estonia. Each potential investor should read the information under the heading "*Notice to Investors and Restrictions on Distribution*" for further information about the transfer restrictions that apply to the Bonds. It is the Holder's obligation to ensure that the offers and sales of Bonds comply with all applicable securities laws.

3. PERSONS RESPONSIBLE FOR THE LISTING PROSPECTUS

The information contained in this Listing Prospectus has been provided by the Management Company and received from other sources identified herein. It is prohibited to copy or distribute the Listing Prospectus or to reveal or use the information contained herein for any other purpose than considering an investment in the Bonds. The Management Company accepts responsibility for the information contained in this Listing Prospectus. To the best of the knowledge and belief of the Management Company, having taken all reasonable care to ensure that such is the case, the information contained in this Listing Prospectus is in accordance with the facts and contains no omission likely to affect its import.

Where information used in this Listing Prospectus has been sourced from a third party, this information has been accurately reproduced and that as far as the Management Company or the Sole Bookrunner are aware and have been able to ascertain from information published by that third party, no facts have been omitted which would render the reproduced information inaccurate or misleading. The contents of this Listing Prospectus are not to be construed as legal, business or tax advice. Each prospective investor should consult with its own legal adviser, business adviser or tax adviser as to legal, business and tax advice.

Tallinn, 15 August 2018

Northern Horizon Capital AS

/signed electronically/

/signed electronically/

/signed electronically/

Tarmo Karotam Member of the Management Board Ausra Stankevičienė Member of the Management Board Algirdas Vaitiekūnas Member of the Management Board

4. GENERAL INFORMATION

This Listing Prospectus has been prepared by the Management Company in connection with the listing of the Bond on the Nasdaq Tallinn in accordance with the Estonian laws implementing Directive 2003/71/EC of the European Parliament and of the Council of 4 November 2003 on the prospectus to be published when securities are offered to the public or admitted to trading and amending Directive 2001/34/EC, as amended, (the "Prospectus Directive") and in accordance with the Commission Regulation (EC) No 809/2004 of 29 April 2004 implementing the Prospectus Directive, as amended (the "Prospectus Regulation"). The Listing Prospectus has been prepared in accordance with Annexes V, XV and XXII of the Prospectus Regulation.

This Listing Prospectus constitutes a prospectus in the form of a single document within the meaning of the Prospectus Directive and the Securities Market Act of Estonia and has been approved as such under the registration number 4.3-4.9/3764 by the Estonian Financial Supervisory Authority (Finantsinspektsioon) (the "EFSA"), in its capacity as the competent authority in the Republic of Estonia. Registration of the Listing Prospectus in the EFSA does not mean that the EFSA has controlled the correctness of the information presented in this Listing Prospectus.

In case any new significant circumstances, mistakes or inaccuracies relating to the information included in the Listing Prospectus, capable of affecting the assessment of the Bonds, become known after the registration of the Listing Prospectus but before starting the trading of Bonds on a regulated market, a supplement to the Listing Prospectus (the "Prospectus Supplement") shall be prepared. The Prospectus Supplement shall be registered with the EFSA and made public in the same way and in accordance with at least the same arrangements as were applied when the Listing Prospectus was made public. Prospectus Supplement is an integral part of the Listing Prospectus.

No person has been authorized to give any information or to make any representation in connection with the Bonds other than as contained in this Listing Prospectus and, if given or made, such information or representation must not be relied upon as having been authorized by the Management Company or by the Sole Bookrunner. This Listing Prospectus does not constitute an offer to sell or a solicitation of an offer to buy any of the Bonds in any jurisdiction to any person to whom it is unlawful to make such an offer or solicitation in such jurisdiction. The distribution of this Listing Prospectus in certain jurisdictions is restricted by law. Persons into whose possession this Listing Prospectus may come are required by the Management Company and the Sole Bookrunner to inform themselves about and to observe such restrictions. The delivery of this Listing Prospectus shall, under no circumstances, create any implication that the information contained herein is correct as of any time subsequent to the date hereof or that the affairs of the Issuer have not since changed. The Management Company will update any information presented in this Listing Prospectus in accordance with the applicable provisions of the Estonian Securities Market Act.

THE BONDS HAVE NOT BEEN AND WILL NOT BE REGISTERED UNDER THE SECURITIES ACT AND MAY NOT BE OFFERED OR SOLD IN THE UNITED STATES OR TO, OR FOR THE ACCOUNT OR BENEFIT OF, U.S. PERSONS (AS DEFINED IN REGULATION S) EXCEPT PURSUANT TO AN EXEMPTION FROM, OR IN A TRANSACTION NOT SUBJECT TO, THE REGISTRATION REQUIREMENTS OF THE SECURITIES ACT.

Each prospective purchaser and subscriber of the Bonds must comply with all applicable laws and regulations in force in any jurisdiction in which it purchases, subscribes, offers or sells the Bonds or possesses or distributes this Listing Prospectus and must obtain any consent, approval or permission required by it for the purchase, offer or sale by it of the Bonds under the laws and regulations in force in any jurisdiction to which it is subject or in which it makes such purchases, subscriptions, offers or sales, and none of the Management Company and the Sole Bookrunner shall have any responsibility for these obligations.

The Listing Prospectus will be governed by and construed in accordance with Estonian law. Any disputes relating to the Listing Prospectus will be settled in Harju County Court.

Baltics	Estonia, Latvia and Lithuania
BOF	Baltic Opportunity Fund, a predecessor of Baltic Horizon Fund, a non-public closed-ended contractual real estate fund, was established under the laws of the Republic of Estonia and was managed by the Management Company (with a previous name BPT Baltic Opportunity Fund). Baltic Opportunity Fund merged into Baltic Horizon Fund.
Bond	The Issuer's debt obligation issued under the Terms and Conditions.
CBD	Central business district
Colliers	Colliers International Advisors OÜ and any of its affiliates belonging to the same consolidation group with it

4.1. DEFINITIONS

CPI	Consumer price index
Dividend	Cash distributions paid out of the cash flows of the Issuer in accordance with the Fund Rules
EC	The European Commission
EFSA	Estonian Financial Supervision Authority, which is the capital market regulatory authority of the Republic of Estonia
EMU	European Economic and Monetary Union
EPRA NAV	A measure of long term NAV, proposed by European Public Real Estate Association (EPRA) and widely used by listed European property companies. It is designed to exclude assets and liabilities that are not expected to crystallise in normal circumstances such as the fair value of financial derivatives and deferred taxes on property valuation gains.
EU	The European Union
EUR, €, euro	The lawful currency of the European Economic and Monetary Union
Euroclear Sweden	Euroclear Sweden AB
Group	The Issuer and the SPV-s collectively as a consolidation group as defined in the Estonian Accounting Act.
Holder	A Person who is a registered holder of a securities account where Bonds are registered or the person who's Bonds are registered on a nominee account
lssuer	Baltic Horizon Fund, a public closed-ended contractual real estate investment fund
Fund Rules	Fund rules of the Issuer as registered with the Estonian Financial Supervisory Authority on 23 May 2016 and appended to the Listing Prospectus as Appendix A
Gross leasable area (GLA)	Total floor space (measured in sqm) at a property including areas dedicated as public spaces or thoroughfares such as building service areas
IAS	The International Accounting Standards forming part of the IFRS
IFA	Investment Funds Act of Estonia
IFRS	The International Financial Reporting Standards as adopted by the European Union
Listing	Start of trading with the Bonds on Nasdaq Tallinn on or about 30 August 2018
LTV	Loan to value ratio. It is calculated as a ratio of interest bearing debt to the value of investment property
Management Company	Northern Horizon Capital AS, the management company of the Issuer
Member State	A member state of the European Economic Area
Merger	The merger of the Issuer and BOF on 30 June 2016. The Issuer took over all assets and liabilities of BOF. Units of BOF were converted into units of the Issuer at a ratio of 1:100 (1 unit of BOF was exchanged into 100 Units of the Issuer). At the time of the merger, the Issuer had no assets and liabilities of its own.
NAV	Net Asset Value of the Issuer or a Unit as calculated in accordance with the Fund Rules
Listing Prospectus	This listing prospectus, which is registered with EFSA on 15 August 2018
Prospectus Directive	Directive 2003/71/EC of the European Parliament and of the Council of 4 November 2003, on the prospectus to be published when securities are offered to the public or admitted to trading, and amending Directive 2001/34/EC and any relevant implementing measures, as amended
Prospectus Regulation	Commission Regulation (EC) no 809/2004 of 29 April 2004, implementing Directive 2003/71/EC of the European Parliament, and of the Council as regards information contained in prospectuses, as well as the format, incorporation by reference and publication of such prospectuses and dissemination of advertisements, as amended
Register, ERS	Estonian Register of Securities operated by Nasdaq CSD SE, the register of the Bonds
Registrar	Nasdaq CSD SE
Related Parties	As defined in the International Accounting Standard 24, Related Party Disclosures
Rentable area, leasable area, net leasable area (NLA)	Floor space (measured in sqm) at a property that can be leased out to tenants. It excludes areas dedicated as public spaces or thoroughfares such as building service areas
SC	Shopping center
Sole Bookrunner	AB SEB bankas, a bank organised and existing under the laws of the Republic of Lithuania, legal person code 112021238, Gedimino ave. 12, LT-01103 Vilnius, Lithuania
SSC	Shared services centre
SPA	Sale and Purchase Agreement

SPV	A special purpose vehicle established for the purposes of making and maintaining real estate investments for the benefit of the Issuer
sqm	Square meter
Summary	The summary of this Listing Prospectus presented on page 3
Unit	A unit of the Issuer
Unit-holder	A person holding Units of the Issuer and entitled to exercise rights attached to the Units in accordance with the Fund Rules
WAULT	Weighted average unused lease term calculated by weighting remaining terms of each lease contract by rental income
Website	www.baltichorizon.com, website of the Issuer

4.2. INFORMATION INCORPORATED BY REFERENCE

The Issuer's financial results for the three months ended 31 March 2018 and for the financial years ended 31 December 2017 and 31 December 2016 and BOF consolidated financial statement for the financial year ended 31 December 2015 are incorporated in and form part of the Listing Prospectus by reference. The referenced documents are available for inspection at the offices of the Management Company at Tornimäe 2 (24th floor) Tallinn, 10145 Estonia, as well as on the Issuer Website at https://www.baltichorizon.com/reports-and-financialcalendar/.

The documents incorporated by reference to this Listing Prospectus are presented below:

Document	Information incorporated by reference
Interim report Q1 2018, pages 19-45	Issuer's unaudited interim financial statements for January
	– March 2018
Annual Report 2017, pages 25-69	Issuer's IFRS financial statements for the year 2017
Annual Report 2017, pages 20-24	Auditor's report for the year 2017
Annual Report 2016, pages 20-62	Issuer's IFRS financial statements for the year 2016
Annual Report 2016, pages 15-19	Auditor's report for the year 2016
Annual Report 2015, pages 18-62	BOF consolidated IFRS financial statements for the year
	2015
Annual Report 2015, page 4	Auditor's report for the year 2015

4.3. DOCUMENTS ON DISPLAY AND AVAILABLE INFORMATION

In addition to the documents incorporated by reference and in accordance with the fund rules of the Issuer (the "Fund Rules") copies of the following documents will be available free of charge at the office of the Management Company at Tornimäe 2, Tallinn 10145, during the normal business hours and on the Website:

- the Fund Rules;
- internal rules and procedures of the Management Company for determination of the net asset value;
- the rules for the valuation of real estate;
- the rules for handling conflicts of interest;
- a description of the Issuer's liquidity risk management;
- the three most recent annual reports of the Management Company.

This Listing Prospectus has been published in an electronic form on the Website and on the website of the EFSA (www.fi.ee). Full versions of valuation reports regarding the property belonging to the Issuer, and prepared by independent property advisors at the request of the Management Company are available for inspection until the full redemption the Bonds the at the registered office of the Management Company.

The Management Company has disclosed and will disclose in the future also other information on the Webpage and also through stock exchange releases regarding the Issuer in accordance with the Fund Rules, applicable laws and regulations.

4.4. CAUTIONARY NOTE REGARDING FORWARD-LOOKING STATEMENTS

Certain statements in sections 1 "Summary", 2 "Risk Factors", 7.10 "Investment Pipeline", 7.12 "Operating and Financial Review" and elsewhere in this Listing Prospectus are forward-looking. Such forward-looking statements and information are based on the beliefs of the Management Company's management (the "Management") or are assumptions based on information available regarding the Issuer. When used in this document, the words "believe," "estimate", "target" and

"expect" and similar expressions, as they relate to the Issuer or the Management Company, are intended to identify forwardlooking statements. Such forward-looking statements reflect the current views of the Management Company or its management with respect to future events and are subject to certain risks, uncertainties and assumptions. Many factors could cause the actual results, performance or achievements of the Issuer to be materially different from any future results, performance or achievements that may be expressed or implied by such forward-looking statements, including, among others, risks or uncertainties associated with the Issuer's development, growth management, relations with tenants and suppliers and, more generally, general economic and business conditions, changes in domestic and foreign laws and regulations (including those of the EU), taxes, changes in competition and pricing environments, and other factors referenced in this document. Some of these factors are discussed in more detail in section 2 "Risk Factors." Should one or more of these risks or uncertainties materialize, or should underlying assumptions prove incorrect, actual results may vary materially from those described in this document as anticipated, believed, estimated or expected.

The Management Company does not intend, and does not assume any obligation, to update the forward-looking statements included in this Listing Prospectus as at the date set forth on the cover.

4.5. PRESENTATION OF FINANCIAL INFORMATION

Financial information presented in this Listing Prospectus

On 30 June 2016 the Issuer merged with BOF and took over all assets and liabilities of BOF. Units of BOF were converted into Units of the Issuer at a ratio of 1:100 (1 unit of BOF was exchanged into 100 Units of the Issuer). At the time of the Merger, the Issuer had no assets and liabilities of its own. Thus, historical financial and operational performance of BOF prior to the Merger is directly comparable the Issuer's performance after the Merger. In the Issuer's audited consolidated financial statements for the year ended 31 December 2016, BOF's financial results prior to the Merger are presented as those of the Issuer. For these reasons, in this Listing Prospectus past results of BOF are presented as results of the Issuer.

The Issuer prepares its financial statements in a consolidated form and according to international financial reporting standards as adopted by the EU ("IFRS").

Approximation of Numbers

Numerical and quantitative values in this Listing Prospectus (e. g. monetary values, percentage values, etc.) are presented with such precision which the Management Company deems sufficient in order to convey adequate and appropriate information on the relevant matter. From time to time, quantitative values have been rounded up to the nearest reasonable decimal or whole value in order to avoid excessive level of detail. As a result, certain values presented as percentages do not necessarily add up 100% due to effects of approximation. Exact numbers may be derived from the financial statements of the Issuer or BOF, to the extent that the relevant information is reflected therein.

Currencies

In this Listing Prospectus, financial information is presented in euro (EUR), i. e. the official currency of the EU Member States participating in the EMU. With respect to the state fees, taxes and similar country specific values, information may occasionally be presented in currencies to the state fees, taxes and similar country specific values information may be occasionally presented in currencies other that EUR. The exchange rates between such currencies and the euro may change from time to time.

Dating of Information

This Listing Prospectus has been drawn up based on the financial information valid for the Issuer's most recent reporting date of 31 March 2018 for which interim consolidated financial statements for the 3-month period were prepared.

Where not expressly indicated otherwise, all information presented in this Listing Prospectus (including the financial information of the Fund, information of Europa SPV, the facts concerning its operations and any information on the markets in which it operates) must be understood to refer to the state of affairs as at the aforementioned date. Information referring to the other than 31 March 2018 is identified either by specifying the relevant date through the use of such expressions as "the date of this Listing Prospectus", "to date", "until the date of this document" and other similar expressions, which must all be construed to mean the date of this Listing Prospectus.

5. TERMS AND CONDITIONS OF THE BONDS

TERMS AND CONDITIONS FOR BALTIC HORIZON FUND MAXIMUM EUR 50,000,000 UNSECURED FIXED RATE BONDS 2018/2023 ISIN: EE3300111467

First Issue Date: 8 May 2018

Other than the registration of the Bonds under Estonian law, no action is being taken in any jurisdiction that would or is intended to permit a public offering of the Bonds or the possession, circulation or distribution of this document or any other material relating to the Issuer or the Bonds in any jurisdiction where action for that purpose is required. The distribution of this document and the private placement of the Bonds in certain jurisdictions may be restricted by law. Persons into whose possession this document comes are required to inform themselves about, and to observe, such restrictions.

The Bonds have not been and will not be registered under the U.S. Securities Act of 1933, as amended, and are subject to U.S. tax law requirements. The Bonds may not be offered, sold or delivered within the United States of America or to, or for the account or benefit of, U.S. persons.

TABLE OF CONTENTS

TER	MS AND CONDITIONS OF THE BONDS	28
1.	Definitions and construction	30
2.	The amount of the bonds and undertaking to make payments	
3.	Status of the bonds	
4.	Use of proceeds	
5.	The bonds and transferability	
6.	Bonds in book-entry form	
7.	Right to act on behalf of a holder	
8.	Payments in respect of the bonds	
9.	Interest	
10.	Redemption and repurchase of the bonds	
11.	Special undertakings	
12.	Termination of the bonds	
13.	Distribution of proceeds	
14.	Decisions by holders	
15.	Holders' meeting	
16.	Written procedure	47
17.	Amendments and waivers	
18.	Appointment and replacement of the agent	
19.	Appointment and replacement of the issuing agent	50
20.	Appointment and replacement of the csd	50
21.	No direct actions by holders	50
22.	Notices and press releases	51
23.	Force majeure and limitation of liability	52
24.	Listing	52
25.	Governing law and jurisdiction	52

TERMS AND CONDITIONS FOR

BALTIC HORIZON FUND

MAXIMUM EUR 50,000,000

UNSECURED FIXED RATE BONDS 2018/2023

ISIN: EE3300111467

1. Definitions and construction

1.1 **DEFINITIONS**

In these terms and conditions (the "Terms and Conditions"):

"Account Operator" means AB SEB bankas, registry code 112021238, Gedimino ave 12, LT-01103 Vilnius, Lithuania.

"Accounting Principles" means the international financial reporting standards (IFRS) within the meaning of Regulation 1606/2002/EC (or as otherwise adopted or amended from time to time).

"Adjusted Nominal Amount" means the total aggregate Nominal Amount of the Bonds outstanding at the relevant time less the Nominal Amount of all Bonds owned by a Group Company or an Affiliate of a Group Company, irrespective of whether such Person is directly registered as owner of such Bonds.

"Affiliate" means any other Person, directly or indirectly, controlling or controlled by or under direct or indirect common control with such specified Person. For the purpose of this definition, "control" when used with respect to any Person means the power to direct the management and policies of such Person, directly or indirectly, whether through the ownership of voting securities, by contract or otherwise; and the terms "controlling" and "controlled" have meanings correlative to the foregoing.

"Agent" means the Holders' agent under these Terms and Conditions from time to time; initially Intertrust (Sweden) AB, reg. no.556625-5476, address Box 162 85, 103 25 Stockholm, Sweden.

"Agent Agreement" means the agreement entered into on or before the First Issue Date between the Issuer and the Agent, or any replacement agent agreement entered into after the First Issue Date between the Issuer and an Agent.

"**Bond**" means a debt obligation, for the Nominal Amount and of the type set forth in Section 2 (1) 2) of the Estonian Securities Market Act (in Estonian: *Väärtpaberituruseadus*), issued by the Issuer under these Terms and Conditions.

"Business Day" means a day other than a Saturday, Sunday, a national or a public holiday in Estonia.

"Business Day Convention" means the first following day that is a Business Day unless that day falls in the next calendar month, in which case that date will be the first preceding day that is a Business Day.

"Cash and Cash Equivalents" means cash and cash equivalents in accordance with the Accounting Principles.

"**Compliance Certificate**" means a certificate, in form and substance reasonably satisfactory to the Agent, signed by an authorised signatory of the Issuer certifying that so far as it is aware no Event of Default is continuing or, if it is aware that such event is continuing, specifying the event and steps, if any, being taken to remedy it and:

- (a) if provided in connection with a Financial Report being made available, including calculations and figures in respect of the financial covenants as set forth in Clause 11.3.1, that the financial covenants are met as per the last day of the quarter to which the Compliance Certificate refers to (and has not been breached since the last day of the relevant quarter to which the most recent Compliance Certificate refers to); or
- (b) if provided in connection with a Subsequent Bond Issue, that the financial covenants are met calculated *pro forma* including the Subsequent Bond Issue.

"CSD" means the Issuer's central securities depository and registrar in respect of the Bonds from time to time; initially Nasdaq CSD SE, reg. no. 40003242879, address Vaļņu iela 1, Riga LV-1050, Latvia. Clearstream Banking Luxembourg - Clearstream Banking S.A., 42 Avenue JF Kennedy, L-1855 Luxembourg, Luxembourg may act as a supplementary depository for the Holders but will not be treated as CSD under these Terms and Conditions.

"Debt Service Coverage Ratio" means EBITDA divided by the principal payments of interest-bearing debt obligations and the amount of interest expenses, based on a rolling twelve-month basis, calculated in accordance with the latest consolidated Financial Report.

"**De-listing Event**" means the situation where (i) the Issuer's fund units are no longer listed and admitted to trading on Nasdaq Tallinn or any other Regulated Market; or (ii) trading of the Issuer's listed fund units on the aforementioned stock exchanges is suspended for a period of fifteen (15) consecutive Business Days (when Nasdaq Tallinn or the relevant Regulated Market (as applicable) is at the same time open for trading); or (iii) the Bonds are not listed and admitted to trading on Nasdaq Tallinn or another Regulated Market; or (iv) trading in the Bonds of the Issuer on the relevant Regulated Market is suspended for a period of fifteen (15) consecutive Business Days (when Nasdaq Tallinn or the relevant Regulated Market (as applicable) is at the same time open for trading).

"EBITDA" means, in respect of Relevant Period, the operating profit of the Group determined in accordance with the Accounting Principles plus depreciation minus extraordinary incomes and valuations plus extraordinary expenses. "Equity" means the aggregate book value of the Group's total equity on a consolidated basis according to the latest Financial Report.

"Equity Ratio" means Equity adjusted for cash flow hedge reserve divided by Total Assets excluding financial assets and cash equivalents according to the Accounting Principles.

"EUR" means the lawful currency of Estonia.

"Event of Default" means an event or circumstance specified in Clause 12.1.

"Final Redemption Date" means 8 May 2023.

"Financial Indebtedness" means any indebtedness in respect of:

- (a) monies borrowed or raised, including Market Loans;
- (b) the amount of any liability in respect of any finance leases, to the extent the arrangement is or would have been treated as a finance lease in accordance with the Accounting Principles as applicable on the First Issue Date (a lease which in the accounts of the Group is treated as an asset and a corresponding liability), and for the avoidance of doubt, any leases treated as operating leases under the Accounting Principles as applicable on the First Issue Date shall not, regardless of any subsequent changes or amendments of the Accounting Principles, be considered as finance or capital leases;
- (c) receivables sold or discounted (other than on a non-recourse basis, provided that the requirements for derecognition under the Accounting Principles are met);
- (d) any amount raised under any other transaction having the commercial effect of a borrowing (including forward sale or purchase arrangements);
- (e) any derivative transaction entered into in connection with protection against or benefit from fluctuation in any rate or price (and, when calculating the value of any derivative transaction, only the mark to market value shall be taken into account);
- (f) any counter-indemnity obligation in respect of a guarantee, indemnity, bond, standby or documentary letter of credit or any other instrument issued by a bank or financial institution; and
- (g) (without double counting) any guarantee or other assurance against financial loss in respect of a type referred to in the above items (a) to (f).

For the avoidance of doubt, deferred tax liability shall not be treated as Financial Indebtedness.

"Financial Report" means the annual audited consolidated financial statements of the Group, the annual audited unconsolidated financial statements of the Issuer, the quarterly interim unaudited consolidated reports of the Group or the quarterly interim unaudited unconsolidated reports of the Issuer, which shall be prepared and made available according to item (a) and (b) under Clause 11.8 (*Financial reporting*).

"First Issue Date" means 8 May 2018.

"Force Majeure Event" has the meaning set forth in Clause 23.1.

"Group" means the Issuer and all the Subsidiaries from time to time (each a "Group Company").

"Holder" means the Person who is a registered holder of a Securities Account where Bonds are registered or the Person who's Bonds are registered on a nominee account.

"Holders' Meeting" means a meeting among the Holders held in accordance with Clause 15 (Holders' Meeting).

"Initial Bond" means any Bond issued on the First Issue Date.

"Initial Bond Issue" has the meaning set forth in Clause 2.1.

"Interest" means the interest on the Bonds calculated in accordance with Clauses 9.1 to 9.3.

"Interest Payment Date" means 8 August, 8 November, 8 February and 8 May each year or, to the extent such day is not a Business Day, the Business Day following from an application of the Business Day Convention (with the first Interest Payment Date on 8 August 2018 and the last Interest Payment Date being the Final Redemption Date).

"Interest Period" means each period beginning on (but excluding) the First Issue Date or any Interest Payment Date and ending on (and including) the next succeeding Interest Payment Date (or a shorter period if relevant) and, in respect of Subsequent Bonds, each period beginning on (but excluding) the Interest Payment Date falling immediately prior to their issuance and ending on (and including) the next succeeding Interest Payment Date (or a shorter period if relevant).

"Interest Rate" means a fixed rate of 4.25% per annum.

"Issue Date" means the First Issue Date and any subsequent date when issuance of Subsequent Bonds takes place.

"Issuer" means Baltic Horizon Fund, a public closed-ended contractual real estate investment fund registered in Estonia. Fund rules of the Issuer were registered with the Estonian Financial Supervisory Authority on 23 May 2016. Northern Horizon Capital AS, registry code 11025345, is acting as the management company of the Issuer and the management board members of the management company are acting as representatives of the Issuer.

"Issuing Agent" means AB SEB bankas, registry code 112021238, Gedimino ave. 12, LT-01103 Vilnius, Lithuania, or another party replacing it, as Issuing Agent, in accordance with these Terms and Conditions.

"Listing Failure" means a situation where the Bonds issued under the Initial Bond Issue have not been listed on the Baltic Bond List of Nasdaq Tallinn (or any other Regulated Market) within six (6) calendar months after the First Issue Date.

"Market Loan" means any loan or other indebtedness where an entity issues commercial paper, certificates, convertibles, subordinated debentures, bonds or any other debt securities (including, for the avoidance of doubt, medium term note programmes and other market funding programmes), provided in each case that such instruments and securities are or can be subject to trade on Nasdaq Tallinn or any other Regulated Market or unregulated recognised market place.

"Material Adverse Effect" means a material adverse effect on (i) the business, financial condition or operations of the Group taken as a whole, (ii) the Issuer's ability or willingness to perform and comply with its payment and other undertakings under these Terms and Conditions or (iii) the validity or enforceability of these Terms and Conditions.

"**Material Group Company**" means the Issuer or a Subsidiary representing more than five (5.00) per cent. of either (i) the total assets of the Group on a consolidated basis (for the avoidance of doubt, excluding any intra-group transactions) or (ii) the Net operating income of the Group according to the latest consolidated Financial Report.

"Nasdaq Tallinn" means the Regulated Market of Nasdaq Tallinn AS, reg. no. 10359206, Tartu mnt 2, 10145 Tallinn, Estonia.

"Net Interest Bearing Debt" means the aggregate interest bearing debt (excluding any interest bearing debt borrowed from any Group Company) less Cash and Cash Equivalents of the Group in accordance with the Accounting Principles.

"Net Proceeds" means the proceeds from the Initial Bond Issue or any Subsequent Bond Issue which, after deduction has been made for the transaction costs payable by the Issuer to the Issuing Agent and Sole Bookrunner for the services provided in relation to the placement and issuance of the Bonds, shall be transferred to the Issuer and used in accordance with Clause 4 (*Use of proceeds*).

"Nominal Amount" has the meaning set forth in Clause 2.1.

"**Person**" means any individual, corporation, partnership, limited liability company, joint venture, association, unincorporated organisation, contractual fund, government, or any agency or political subdivision thereof, or any other entity, whether or not having a separate legal personality.

"Permitted Debt" means any Financial Indebtedness:

- (a) incurred under or in connection with the Initial Bond Issue;
- (b) taken up from a Group Company;
- (c) incurred pursuant to any financial lending arrangements in the ordinary course of the Group's business, including but not limited for the purpose of acquiring new properties or refinancing activities;
- (d) incurred as a result of any Group Company acquiring another entity and which is due to such acquired entity holding indebtedness, provided that the financial covenants set forth in Clause 11.3.1 are met, tested *pro forma* including the acquired entity in question;
- (e) incurred in order to fully refinance the Bonds and provided further that such Financial Indebtedness is subject to an escrow arrangement up until the redemption of the Bonds (taking into account the rules and regulations of the CSD);
- (f) incurred by the Issuer if such Financial Indebtedness is incurred as a result of issuance of Subsequent Bonds by the Issuer under the Terms and Conditions or any future corporate bonds issued by the Issuer and provided that financial covenants set forth in Clause 11.3.1 tested and met *pro forma* including such incurrence.

"Profit Before Tax" means, for the Relevant Period, the Group's consolidated profit before tax according to the latest consolidated Financial Report.

"**Property Value**" means the aggregate fair value of the properties (land and buildings) held by the Group according to the latest consolidated Financial Report, adjusted for any investments in and depreciations of the properties, respectively, during the period starting on the day falling immediately after the last day of the period covered by the latest consolidated Financial Report and ending on the relevant Record Date.

"Quotation Day" means, in relation to (i) an Interest Period for which an Interest Rate is to be determined, two (2) Business Days before the immediately preceding Interest Payment Date (or in respect of the first Interest Period, two (2) Business Days before the Issue Date), or (ii) any other period for which an interest rate is to be determined, two (2) Business Days before the first day of that period.

"**Record Date**" means the fifth (5th) Business Day prior to (i) an Interest Payment Date, (ii) a Redemption Date, (iii) a date on which a payment to the Holders is to be made under Clause 13 (*Distribution of proceeds*) or (iv) another relevant date, or in each case such other Business Day falling prior to a relevant date if generally applicable on the Estonian bond market.

"**Redemption Date**" means the date on which the relevant Bonds are to be redeemed or repurchased in accordance with Clause 10 (*Redemption and repurchase of the Bonds*).

"Regulated Market" means any regulated market (as defined in Directive 2014/65/EU on markets in financial instruments).

"Relevant Period" means each period of twelve (12) consecutive calendar months.

"Securities Account" means the account for dematerialised securities maintained by the CSD pursuant to the Securities Register Maintenance Act in which (i) an owner of such security is directly registered as a holder of the securities account or (ii) an owner's holding of securities is registered in the name of a nominee in a nominee account.

"Securities Markets Act" means the Estonian Securities Markets Act (in Estonian: väärtpaberituruseadus).

"Securities Register Maintenance Act" means the Estonian Securities Register Maintenance Act (in Estonian: väärtpaberite registri pidamise seadus).

"Sole Bookrunner" means AB SEB bankas, registry code 112021238, Gedimino ave. 12, LT-01103 Vilnius, Lithuania.

"Subsequent Bond" means any Bond issued after the First Issue Date on one or more occasions.

"Subsequent Bond Issue" has the meaning set forth in Clause 2.5.

"Subsidiary" means, in relation to the Issuer, any legal entity, in respect of which the Issuer, directly or indirectly, (i) owns shares or ownership rights representing more than fifty (50.00) per cent. of the total number of votes held by the owners, (ii) otherwise controls more than fifty (50.00) per cent. of the total number of votes held by the owners, (iii) has the power to appoint and remove all, or the majority of, the members of the board of directors or other governing body or (iv) exercises control as determined in accordance with the Accounting Principles.

"Total Assets" means the aggregate book value of the Group's total assets on a consolidated basis according to the latest Financial Report.

"Transaction Costs" means all fees, costs and expenses incurred by the Issuer in connection with (i) the Initial Bond Issue or a Subsequent Bond Issue and (ii) the listing of the Bonds on Nasdaq Tallinn.

"Written Procedure" means the written or electronic procedure for decision making among the Holders in accordance with Clause 16 (Written Procedure).

1.2 CONSTRUCTION

- 1.2.1 Unless a contrary indication appears, any reference in these Terms and Conditions to:
 - (a) "assets" includes present and future properties, revenues and rights of every description;
 - (b) any agreement or instrument is a reference to that agreement or instrument as supplemented, amended, novated, extended, restated or replaced from time to time;
 - a "regulation" includes any regulation, rule or official directive (whether or not having the force of law) of any governmental, intergovernmental or supranational body, agency or department;
 - (d) a provision of law is a reference to that provision as amended or re-enacted; and
 - (e) a time of day is a reference to Estonian local time (EET and EEST respectively).
- 1.2.2 An Event of Default is continuing if it has not been remedied or waived.
- 1.2.3 When ascertaining whether a limit or threshold specified in EUR has been attained or broken, an amount in another currency shall be counted on the basis of the rate of exchange for such currency against EUR for the previous Business Day, as published by the European Central Bank on its website (<u>www.ecb.europa.eu</u>). If no such rate is available, the most recently published rate shall be used instead.
- 1.2.4 A notice shall be deemed to be sent by way of press release if it is made available to the public within Estonia promptly and in a non-discriminatory manner.
- 1.2.5 No delay or omission of the Agent or of any Holder to exercise any right or remedy under these Terms and Conditions shall impair or operate as a waiver of any such right or remedy.

2. THE AMOUNT OF THE BONDS AND UNDERTAKING TO MAKE PAYMENTS

- 2.1 The aggregate amount of the bond loan will be an amount of up to EUR 50,000,000 which will be represented by Bonds, each of a nominal amount of EUR 1,000 or full multiples thereof (the "Nominal Amount"). The maximum nominal amount of the Initial Bonds is EUR 30,000,000 ("Initial Bond Issue").
- 2.2 All Initial Bonds are issued on a fully paid basis at an issue price of one hundred (100.00) per cent of the Nominal Amount.
- 2.3 The ISIN for the Bonds is EE3300111467.
- 2.4 The minimum permissible investment in connection with the Initial Bond Issue is EUR 100,000.
- 2.5 The Issuer may at one or more occasions after the First Issue Date issue Subsequent Bonds under these Terms and Conditions (each such issue, a "**Subsequent Bond Issue**"), until the total amount under such Subsequent Bond Issue(s) and the Initial Bond Issue equals EUR 50,000,000 always provided that:
 - (A) A Compliance Certificate duly signed by the Issuer is provided to the Agent confirming that (i) no Event of Default is continuing, or would result from the Subsequent Bond Issue and (ii) the financial covenants as set forth in Clause 11.3.1 are met, calculated *pro forma* including the Subsequent Bond Issue; and (iii) the financial covenants set forth in Clause 11.3.1 are met.
 - (B) Such other documents and information as is agreed between the Agent and the Issuer are provided to the Agent.
- 2.6 Any Subsequent Bonds shall be issued subject to these same Terms and Conditions. The price of Subsequent Bonds may be set at the Nominal Amount, at a discount or at a higher price than the Nominal Amount.
- 2.7 The Issuer undertakes to repay the Bonds, to pay Interest and to otherwise act in accordance and comply with these Terms and Conditions.
- 2.8 The Bonds are denominated in EUR and each Bond is constituted by these Terms and Conditions.
- 2.9 By subscribing for Bonds, each initial Holder agrees that the Bonds shall benefit from and be subject to these Terms and Conditions and by acquiring Bonds each subsequent Holder confirms these Terms and Conditions.

3. STATUS OF THE BONDS

- 3.1 The Bonds constitute direct, general, unconditional, unsubordinated and unsecured obligations of the Issuer and shall at all times rank pari passu with all direct, general, unconditional, unsubordinated and unsecured obligations of the Issuer and without any preference among them, except as provided in Clause 3.2.
- 3.2 The Issuer hereby covenants and agrees that the satisfaction of the Group Companies claims under any credit agreement are expressly subordinated to the prior payment to the Holders in full and unconditionally of all Holders claims relating to the Bonds. The Issuer undertakes to ensure all claims arising from any credit agreements with Group Companies are subordinated to the claims of the Holders deriving from these Terms and Conditions.

4. USE OF PROCEEDS

The Net Proceeds from the Initial Bond Issue and any Subsequent Bond Issue shall be used towards refinancing existing loan obligations and general corporate purposes, including investment activities.

5. THE BONDS AND TRANSFERABILITY

- 5.1 Each Holder is bound by these Terms and Conditions without there being any further actions required to be taken or formalities to be complied with.
- 5.2 The Bonds are freely transferable. All Bond transfers are subject to these Terms and Conditions and these Terms and Conditions are automatically applicable in relation to all Bond transferees upon completed transfer.
- 5.3 Upon a transfer of Bonds, any rights and obligations under these Terms and Conditions relating to such Bonds are automatically transferred to the transferee.

- 5.4 No action is being taken in any jurisdiction that would or is intended to permit a public offering of the Bonds or the possession, circulation or distribution of any document or other material relating to the Issuer or the Bonds in any jurisdiction other than Estonia, where action for that purpose is required. Each Holder must inform itself about, and observe, any applicable restrictions to the transfer of material relating to the Issuer or the Bonds, (due to, *e.g.*, its nationality, its residency, its registered address or its place(s) of business). Each Holder must ensure compliance with such restrictions at its own cost and expense.
- 5.5 For the avoidance of doubt and notwithstanding the above, a Holder which allegedly has purchased Bonds in contradiction to mandatory restrictions applicable may nevertheless utilise its voting rights under these Terms and Conditions and shall be entitled to exercise its full rights as a Holder hereunder in each case until such allegations have been resolved.

6. BONDS IN BOOK-ENTRY FORM

- 6.1 The Bonds will be registered for the Holders on their respective Securities Accounts and no physical Bonds will be issued. Accordingly, the Bonds will be registered in accordance with the Securities Register Maintenance Act. Registration requests relating to the Bonds shall be directed to the Account Operator.
- 6.2 The Issuer (and the Agent when permitted under the CSD's applicable regulations) shall be entitled to obtain the list of the Holders from the Estonian register of securities kept by the CSD in respect of the Bonds. At the request of the Agent, the Issuer shall promptly obtain such information and provide it to the Agent.
- 6.3 For the purpose of or in connection with any Holders' Meeting or any Written Procedure, the Issuing Agent shall be entitled to obtain information from the Estonian register of securities kept by the CSD in respect of the Bonds. If the Agent does not otherwise obtain information from Estonian register of securities as contemplated under these Terms and Conditions, the Issuing Agent shall at the request of the Agent obtain information from the debt register and provide it to the Agent.
- 6.4 The Issuer shall issue any necessary power of attorney to such persons employed by the Agent, as notified by the Agent, in order for such individuals to independently obtain information directly from the Estonian register of securities kept by the CSD in respect of the Bonds. The Issuer may not revoke any such power of attorney unless directed by the Agent or unless consent thereto is given by the Holders.
- 6.5 At the request of the Agent, the Issuer shall promptly instruct the Issuing Agent to obtain information from the Estonian register of securities kept by the CSD in respect of the Bonds and provide it to the Agent.
- 6.6 The Issuer (and the Agent when permitted under the CSD's applicable regulations) may use the information referred to in Clause 6.2 only for the purposes of carrying out their duties and exercising their rights in accordance with these Terms and Conditions and shall not disclose such information to any Holder or third party unless necessary for such purposes.

7. RIGHT TO ACT ON BEHALF OF A HOLDER

- 7.1 If any Person other than a Holder wishes to exercise any rights under these Terms and Conditions, it must obtain a power of attorney (or, if applicable, a coherent chain of powers of attorney), a certificate from the authorised nominee or other sufficient proof of authorisation for such Person.
- 7.2 A Holder may issue one or several powers of attorney to third parties to represent it in relation to some or all of the Bonds held by it. Any such representative may act independently under these Terms and Conditions in relation to the Bonds for which such representative is entitled to represent the Holder.
- 7.3 The Agent shall only have to examine the face of a power of attorney or other proof of authorisation that has been provided to it pursuant to Clauses 7.1 and 7.2 and may assume that it has been duly authorised, is valid, has not been revoked or superseded and that it is in full force and effect, unless otherwise is apparent from its face.

8. PAYMENTS IN RESPECT OF THE BONDS

8.1 Any payment or repayment under these Terms and Conditions, or any amount due in respect of a repurchase of any Bonds, shall be made to such Person who is registered as a Holder on the Record Date prior to the relevant payment

date, or to such other Person who is registered with the CSD on such date as being entitled to receive the relevant payment, repayment or repurchase amount.

- 8.2 If a Holder has registered, through an Account Operator, that principal, Interest and any other payment that shall be made under these Terms and Conditions shall be deposited in a certain bank account; such deposits will be effectuated by the CSD on the relevant payment date. In other cases, payments will be transferred by the CSD to the Holder (directly or through its securities account manager) registered with the CSD on the Record Date. Should the CSD, due to a delay on behalf of the Issuer or some other obstacle, not be able to effectuate payments as aforesaid, the Issuer shall procure that such amounts are paid to the Persons who are registered as Holders on the relevant Record Date as soon as possible after such obstacle has been removed.
- 8.3 If, due to any obstacle for the CSD, the Issuer cannot make a payment or repayment, such payment or repayment may be postponed until the obstacle has been removed. Interest shall accrue in accordance with Clause 9.3 during such postponement.
- 8.4 If payment or repayment is made in accordance with this Clause 8, the Issuer and the CSD shall be deemed to have fulfilled their obligation to pay, irrespective of whether such payment was made to a Person not entitled to receive such amount, unless the Issuer or the CSD (as applicable) was aware of that the payment was being made to a Person not entitled to receive such amount.
- 8.5 The Issuer shall pay any registration fee and other public fees accruing in connection with the Initial Bond Issue or a Subsequent Bond Issue, but not in respect of trading in the secondary market (except to the extent required by applicable law), and shall deduct at source any applicable withholding tax payable pursuant to law. The Issuer shall not be liable to reimburse any registration fee or public fee or to gross-up any payments under these Terms and Conditions by virtue of any withholding tax.

9. INTEREST

- 9.1 The Bonds will bear Interest at the Interest Rate applied to the Nominal Amount from, but excluding, the Issue Date up to and including the relevant Redemption Date. Any Subsequent Bond will, however, carry Interest at the Interest Rate from, but excluding, the Interest Payment Date falling immediately prior to its issuance up to and including the relevant Redemption Date.
- 9.2 Interest accrues during an Interest Period. Payment of Interest in respect of the Bonds shall be made quarterly in arrears to the Holders on each Interest Payment Date for the preceding Interest Period.
- 9.3 Interest shall be calculated on the basis of a 360-day year comprised of twelve months of 30 days each (30/360-days basis) and, in case of an incomplete month, the actual number of days elapsed.
- 9.4 If the Issuer fails to pay any amount payable by it under these Terms and Conditions on its due date, default interest shall accrue on the overdue amount from, but excluding, the due date up to and including the date of actual payment at a rate which is 200 basis points higher than the Interest Rate. Accrued default interest shall not be capitalised. No default interest shall accrue where the failure to pay was solely attributable to the Agent or the CSD, in which case the Interest Rate shall apply instead.

10. REDEMPTION AND REPURCHASE OF THE BONDS

10.1 **REDEMPTION AT MATURITY**

The Issuer shall redeem all, but not only some, of the Bonds in full on the Final Redemption Date (or, to the extent such day is not a Business Day and if permitted under the CSD's applicable regulations, on the Business Day following from an application of the Business Day Convention, and otherwise on the first following Business Day) with an amount per Bond equal to the Nominal Amount together with accrued but unpaid Interest.

10.2 THE GROUP COMPANIES' PURCHASE OF BONDS

Each Group Company may, subject to applicable law, at any time and at any price purchase Bonds. Bonds held by a Group Company may at such Group Company's discretion be retained or sold, but not cancelled, except in connection with a full redemption of the Bonds or if repurchased in connection with De-Listing Event or Listing Failure in accordance with Clause 10.4.

10.3 EARLY VOLUNTARY REDEMPTION BY THE ISSUER (CALL OPTION)

- 10.3.1 The Issuer may redeem all, but not only some, of the Bonds in full:
 - (a) on any Business Day falling on or after the date falling two (2) years before the Final Redemption Date, at a price equal to one hundred and two (102.00) per cent. of the Nominal Amount together with accrued but unpaid Interest; or
 - (b) on any Business Day falling on or after the date falling one (1) year before the Final Redemption Date, at a price equal to one hundred and one (101.00) per cent. of the Nominal Amount together with accrued but unpaid Interest.
 - (c) on any Business Day falling on or after the date falling six (6) months before the Final Redemption Date, at a price equal to one hundred (100.00) per cent. of the Nominal Amount together with accrued but unpaid Interest.
- 10.3.2 Redemption in accordance with Clause 10.3.1 shall be made by the Issuer giving not less than fifteen (15) Business Days' notice to the Holders and the Agent. Any such notice shall state the Redemption Date and the relevant Record Date and is irrevocable but may, at the Issuer's discretion, contain one or more conditions precedent. Upon expiry of such notice and the fulfilment of the conditions precedent (if any), the Issuer is bound to redeem the Bonds in full at the applicable amounts.

10.4 MANDATORY REPURCHASE DUE TO A DE-LISTING EVENT OR LISTING FAILURE (PUT OPTION)

- 10.4.1 Upon a De-listing Event or a Listing Failure occurring, each Holder shall have the right to request that all or only some of its Bonds are repurchased (whereby the Issuer shall have the obligation to repurchase such Bonds) at a price per Bond equal to one hundred and one (101.00) per cent. of the Nominal Amount together with accrued but unpaid Interest during a period of thirty (30) calendar days following receipt of a notice from the Issuer of the relevant event pursuant to Clause 11.8.1 (e). The thirty (30) calendar days' period may not start earlier than upon the occurrence of the De-listing Event or Listing Failure.
- 10.4.2 The notice from the Issuer pursuant to Clause 11.8.1 (e) shall specify the repurchase date and include instructions about the actions that a Holder needs to take if it wants Bonds held by it to be repurchased. If a Holder has so requested, and acted in accordance with the instructions in the notice from the Issuer, the Issuer, or a Person designated by the Issuer, shall repurchase the relevant Bonds and the repurchase amount shall fall due on the repurchase date specified in the notice given by the Issuer pursuant to Clause 11.8.1 (e). The repurchase date must fall no later than twenty (20) Business Days after the end of the period referred to in Clause 10.4.1.
- 10.4.3 The Issuer shall comply with the requirements of any applicable securities laws or regulations in connection with the repurchase of Bonds. To the extent that the provisions of such laws and regulations conflict with the provisions in this Clause 10.4, the Issuer shall comply with the applicable securities laws and regulations and will not be deemed to have breached its obligations under this Clause 10.4 by virtue of the conflict.
- 10.4.4 Any Bonds repurchased by the Issuer pursuant to this Clause 10.4 may at the Issuer's discretion be disposed of in accordance with Clause 10.2 (*The Group Companies' purchase of Bonds*).
- 10.4.5 The Issuer shall not be required to repurchase any Bonds pursuant to this Clause 10.4, if a third party in connection with the occurrence of a De-listing Event or Listing Failure, as applicable, offers to purchase the Bonds in the manner and on the terms set out in this Clause 10.4 (or on terms more favourable to the Holders) and purchases all Bonds validly tendered in accordance with such offer. If the Bonds tendered are not purchased within the time limits stipulated in this Clause 10.4, the Issuer shall repurchase any such Bonds within five (5) Business Days after the expiry of the time limit.

11. SPECIAL UNDERTAKINGS

So long as any Bond remains outstanding, the Issuer undertakes to comply with the special undertakings set forth in this Clause 11.

11.1 LISTING OF BONDS

The Issuer shall ensure:

- (A) that the Bonds issued under the Initial Bond Issue are listed on the Baltic Bond List of Nasdaq Tallinn or, if such admission to trading is not possible to obtain or maintain, admitted to trading on another Regulated Market within six (6) months after the First Issue Date;
- (B) that the Bonds, once admitted to trading on the relevant Regulated Market, continue being listed thereon (however, taking into account the rules and regulations of the relevant Regulated Market and the CSD (as amended from time to time) preventing trading in the Bonds in close connection to the redemption of the Bonds); and
- (C) that, upon any Subsequent Bond Issue, the volume of Bonds listed on the relevant Regulated Market promptly, and not later than thirty (30) Business Days after the relevant Issue Date, is increased accordingly.

11.2 NATURE OF BUSINESS

The Issuer shall procure that no substantial change is made to the general nature of the business as carried out by the Group on the First Issue Date.

11.3 Financial covenants

- 11.3.1 The Issuer shall, during as long as any Bond is outstanding ensure compliance with the following financial covenants:
 - (a) the Equity Ratio of the Group is thirty five (35) per cent. or greater; and
 - (b) the Debt Service Coverage Ratio of the Group is one point twenty (1.20) or greater.
- 11.3.2 The financial covenants set forth in Clause 11.3.1 shall be tested as at the end of each quarter and published in the quarterly Financial Reports of the Group.
- 11.3.3 The Issuer may in its sole discretion choose to calculate the financial covenants in Clause 11.3.1 in accordance with the Accounting Principles as applicable on the Issue Date, or the Accounting Principles as otherwise adopted or amended from time to time.

11.4 **PROPERTY VALUATIONS**

- 11.4.1 The Issuer shall, at least once a year, procure that an external valuation report regarding the fair value of all of the properties (land and buildings) held by the Group is prepared by a reputable independent property advisor, such as Newsec Valuations, Colliers International Advisors, Oberhaus or any other reputable and licenced independent property advisor.
- 11.4.2 The Issuer shall further procure that the results of such valuation report as described in Clause 11.4.1, or (if available) any subsequent comparable valuation report(s) replacing such valuation report(s), are reflected in good faith and in accordance with the Group's valuation policy in the following Financial Report(s).

11.5 MAINTENANCE OF PROPERTIES

The Issuer shall, and shall procure that each Group Company will, keep the properties held by the Group in a good state of repair and maintenance subject to normal wear and tear and in accordance with normal market practice, and in such repair and condition as will enable the Issuer and each Group Company owning properties to comply in all material respects with the obligations under relevant rental agreements and in accordance with all applicable laws and regulations.

11.6 DISPOSALS OF ASSETS

The Issuer shall not, and shall procure that none of the Subsidiaries, sell or otherwise dispose of shares in any Group Company or of all or substantially all of its or any Group Company's assets or operations to any Person not being the Issuer or any of the wholly-owned Subsidiaries, unless the transaction (taken as a whole also taking into account any transaction ancillary or related thereto) is carried out at a price, which cannot be more than 5% lower than the fair

market value based on the valuation reports set forth in Clause 11.4.1 and on terms and conditions customary for such transaction and provided that the Issuer complies with the financial covenants as set in Clause 11.3 also after the intended disposal. The Issuer shall notify the Agent of any such transaction and provide the Agent with a confirmation regarding compliance with the financial covenants and copies of the relevant valuation reports. In case a Group Company wishes to dispose any of the substantial assets at a price more than 5% below fair market value a consent in the form of a decision by the Holders is required.

11.7 Compliance with laws

The Issuer shall, and shall procure that the other Group Companies:

- (A) comply in all material respects with all laws and regulations applicable from time to time, including but not limited to the rules and regulations of Nasdaq Tallinn or any other Regulated Market on which the Issuer's securities from time to time are listed; and
- (B) obtain, maintain, and in all material respects comply with, the terms and conditions of any authorisation, approval, licence or other permit required for the business carried out by a Group Company.

11.8 FINANCIAL REPORTING

- 11.8.1 The Issuer shall:
 - (a) prepare and make available the annual audited consolidated financial statements of the Group and the annual audited unconsolidated financial statements of the Issuer, including a profit and loss account, a balance sheet, a cash flow statement and management review, to the Agent and on its website not later than four (4) months after the expiry of each financial year;
 - (b) prepare and make available the quarterly interim unaudited consolidated reports of the Group and the quarterly interim unaudited unconsolidated reports of the Issuer, including a profit and loss account, a balance sheet, a cash flow statement and management review, to the Agent and on its website not later than two (2) months after the expiry of each relevant interim period;
 - (c) issue a Compliance Certificate to the Agent (i) when a Financial Report is made available, (ii) in connection with any other Subsequent Bond Issue, which requires that the financial covenants set forth in Clause 11.3.1 are tested and met, and (iii) at the Agent's reasonable request, within twenty (20) calendar days from such request;
 - (d) keep the latest version of these Terms and Conditions (including documents amending these Terms and Conditions) available on its website;
 - (e) promptly notify the Agent (and, as regards a De-listing Event or a Listing Failure, the Holders) upon becoming aware of the occurrence of a De-listing Event, a Listing Failure or an Event of Default, and shall provide the Agent with such further information as the Agent may request (acting reasonably) following receipt of such notice (including, for the avoidance of doubt, calculations, figures and supporting documents in respect of the financial covenants as set forth in Clause 11.3.1);
 - (f) prepare the Financial Reports in accordance with the Accounting Principles and make them available in accordance with the rules and regulations of Nasdaq Tallinn (or any other Regulated Market, as applicable) (as amended from time to time) and the Estonian Investment Funds Act (in Estonian: *investeerimisfondide seadus*) (as amended from time to time); and
 - (g) provide any other information to the Agent required by the rules and regulations of Nasdaq Tallinn.
- 11.8.2 The Issuer shall notify the Agent of any transaction referred to in Clause 11.6 (*Disposals of assets*) and shall, upon request by the Agent, provide the Agent with (i) any information relating to the transaction which the Agent deems necessary (acting reasonably), and (ii) a determination from the Issuer which states whether the transaction is carried out on an arm's length basis and on terms and conditions customary for such transaction or not and whether it has a

Material Adverse Effect or not. The Agent may assume that any information provided by the Issuer is correct, and the Agent shall not be responsible or liable for the adequacy, accuracy or completeness of such information. The Agent is not responsible for assessing if the transaction is carried out on an arm's length basis and on terms and conditions customary for such transaction and whether it has a Material Adverse Effect, but is not bound by the Issuer's determination under item (ii) above.

11.9 **NEGATIVE PLEDGE**

The Issuer shall not, as long as the Bonds are not redeemed in full, create or permit to subsist any security over all or part the present or future assets of the Group as security for any debt, unless the security is created in the course of Permitted Debt and the financial covenants set forth in Clause 11.3.1 are met.

11.10 AGENT AGREEMENT

- 11.10.1 The Issuer shall, in accordance with the Agent Agreement:
 - (a) pay fees to the Agent;
 - (b) indemnify the Agent for costs, losses and liabilities;
 - (C) furnish to the Agent all information reasonably requested by or otherwise required to be delivered to the Agent; and
 - (d) not act in a way which would give the Agent a legal or contractual right to terminate the Agent Agreement.
- 11.10.2 The Issuer and the Agent shall not agree to amend any provisions of the Agent Agreement without the prior consent of the Holders if the amendment would be detrimental to the interests of the Holders.

11.11 CSD RELATED UNDERTAKINGS

The Issuer shall keep the Bonds affiliated with a CSD and comply with all CSD regulations applicable to the Issuer from time to time.

11.12 GENERAL WARRANTIES AND UNDERTAKINGS

The Issuer warrants to the Holders and the Agent at the date of these Terms and Conditions and for as long as any of the Bonds are outstanding that:

- (a) The Issuer is a duly registered public closed-ended contractual real estate investment fund operating in compliance with the laws of Estonia;
- (b) All the Issuer's obligations assumed under the Terms and Conditions are valid and legally binding to the Issuer and performance of these obligations is not contrary to law or the fund rules of the Issuer;
- (c) The Issuer has all the rights and sufficient authorizations to and the Issuer has performed all the formalities required for issuing the Bonds;
- (d) All information that is provided by the Issuer to the Agent or the Holders is true, accurate, complete and correct as of the date of presenting the respective information and is not misleading in any respect;
- (e) The Issuer is solvent, able to pay its debts as they fall due, there are no liquidation or insolvency proceedings pending or initiated against the Issuer;
- (f) There are no legal or arbitration proceedings pending or initiated against the Issuer which may have, or have had significant effects on the Issuer's or Group's financial position or profitability;
- (g) There are no criminal or misdemeanour proceedings pending or initiated against the Issuer.

12. Termination OF THE BONDS

12.1 The Agent is entitled to, and shall following a demand in writing from a Holder (or Holders) representing at least twenty five (25.00) per cent. of the Adjusted Nominal Amount (such demand may only be validly made by a person who is a

Holder on the second Business Day following the day on which the demand is received by the Agent and shall, if made by several Holders, be made by them jointly) or following an instruction or decision pursuant to Clause 12.6 or 12.7, on behalf of the Holders, terminate the Bonds and to declare all, but not only some, of the Bonds due for payment immediately or at such later date as the Agent determines (such later date not falling later than twenty (20) Business Days from the date on which the Agent made such declaration), if:

- (a) Non-payment: The Issuer fails to pay an amount on the date it is due in accordance with these Terms and Conditions unless its failure to pay is due to technical or administrative error and is remedied within five (5) Business Days of the due date;
- (b) Other obligations: The Issuer does not comply with these Terms and Conditions in any other way than as set out under item (a) above, excluding with financial covenants as set out under item (c) below, unless the noncompliance is (i) capable of being remedied and (ii) remedied within thirty (30) calendar days of the earlier of the Agent giving notice and the Issuer becoming aware of the non-compliance (if the failure or violation is not capable of being remedied, the Agent may declare the Bonds payable without such prior written request);
- (c) Financial covenants: The Issuer does not comply with the financial covenants as set forth in Clause 11.3.1 unless the non-compliance is (i) capable of being remedied and (ii) remedied within forty five (45 calendar days of the earlier of the Agent giving notice and the Issuer becoming aware of the non-compliance;

(d) Cross- Default:

- (i) Any Financial Indebtedness of any Material Group Company is not paid when due nor within any originally applicable grace period or is declared to be or otherwise becomes due and payable prior to its specified maturity as a result of an event of default howsoever described under any document relating to Financial Indebtedness of any Material Group Company; or
- (ii) any security interest securing Financial Indebtedness over any asset of any Material Group Company is enforced,

provided however that the amount of Financial Indebtedness referred to under item (i) and/or (ii) above, individually or in the aggregate exceeds an amount corresponding to EUR 500,000 and provided that it does not apply to any Financial Indebtedness owed to a Group Company;

(e) Insolvency:

Any Material Group Company is unable or admits inability to pay its debts as they fall due or is declared to be unable to pay its debts under applicable law, suspends making payments on its debts generally or, by reason of actual or anticipated financial difficulties, commences negotiations with its creditors (other than under these Terms and Conditions) with a view to rescheduling its Financial Indebtedness.

- (f) Insolvency proceedings: Any corporate action, legal proceedings or other procedures are taken (other than (i) proceedings or petitions which are being disputed in good faith and are discharged, stayed or dismissed within thirty (30) calendar days of commencement or, if earlier, the date on which it is advertised and (ii), in relation to the Subsidiaries, voluntary liquidations) in relation to:
 - (i) winding-up, dissolution, administration or reorganisation (in Estonian: *saneerimine*) (by way of voluntary agreement, scheme of arrangement or otherwise) of any Material Group Company;
 - (ii) the appointment of a liquidator, receiver, administrator, administrative receiver or other similar officer in respect of any Material Group Company or any of its assets; or
 - (iii) any analogous procedure or step is taken in any jurisdiction in respect of any Material Group Company;

(g) Mergers and demergers:

(i) A decision is made that any Material Group Company (other than the Issuer) shall be merged or demerged into a company which is not a Group Company, unless the Agent has given its consent (not to be unreasonably withheld or delayed) in writing prior to the merger and/or demerger (where consent is not to be understood as a waiver of the rights that applicable law at the time assigns the concerned creditors); or

- the Issuer merges with any other Person or is subject to a demerger, with the effect that the Issuer is not the surviving entity;
- (h) Creditors' process: Any expropriation, attachment, sequestration, distress or execution or any analogous process in any jurisdiction affects any asset or assets of any Material Group Company having an aggregate value equal to or exceeding EUR 200,000 and is not discharged within thirty (30) calendar days;
- (i) Impossibility or illegality: It is or becomes impossible or unlawful for the Issuer to fulfil or perform any of the provisions of these Terms and Conditions or if the obligations under these Terms and Conditions are not, or cease to be, legal, valid, binding and enforceable; or
- (j) Continuation of the business: The Issuer or any other Material Group Company ceases to carry on its business, except if due to (i) a permitted merger or demerger as stipulated in paragraph (g) (Mergers and demergers) above, or (ii) a permitted disposal as stipulated in Clause 11.6 (Disposals of assets).
- (k) **Misrepresentation**: any representation or statement made or deemed to be made by the Issuer is or proves to have been materially incorrect or misleading when made or deemed to be made.
- 12.2 The Agent may not terminate the Bonds in accordance with Clause 12.1 by reference to a specific Event of Default if it is no longer continuing or if it has been decided, in accordance with these Terms and Conditions, to waive such Event of Default (temporarily or permanently).
- 12.3 If the right to terminate the Bonds is based upon a decision of a court of law or a government authority, it is not necessary that the decision has become enforceable under law or that the period of appeal has expired in order for cause of termination to be deemed to exist.
- 12.4 The Issuer is obliged to inform the Agent immediately if any circumstance of the type specified in Clause 12.1 should occur. Should the Agent not receive such information, the Agent is entitled to assume that no such circumstance exists or can be expected to occur, provided that the agent does not have knowledge of such circumstance. The Agent is under no obligations to make any investigations relating to the circumstances specified in Clause 12.1. The Issuer shall further, at the request of the Agent, provide the Agent with details of any circumstances referred to in Clause 12.1 and provide the agent with all documents that may be of significance for the application of this Clause 12.
- 12.5 The Issuer is only obliged to inform the Agent according to Clause 12.4 if informing the Agent would not conflict with any statute or the Issuer's registration contract with Nasdaq Tallinn (or any other Regulated Market, as applicable). If such a conflict would exist pursuant to the listing contract with Nasdaq Tallinn (or any other Regulated Market, as applicable) or otherwise, the Issuer shall however be obliged to either seek the approval from Nasdaq Tallinn (or any other Regulated Market, as applicable) or undertake other reasonable measures, including entering into a non-disclosure agreement with the Agent, in order to be able to timely inform the Agent according to Clause 12.4.
- 12.6 If the Agent has been notified by the Issuer or has otherwise determined that there is a default under these Terms and Conditions according to Clause 12.1, the Agent shall (i) notify, within five (5) Business Days of the day of notification or determination, the Holders of the default and (ii) decide, within twenty (20) Business Days of the day of notification or determination, if the Bonds shall be declared terminated. If the Agent has decided not to terminate the Bonds, the Agent shall, at the earliest possible date, notify the Holders that there exists a right of termination and obtain instructions from the Holders according to the provisions in Clause 14 (*Decisions by Holders*). If the Holders vote in favour of termination and instruct the Agent to terminate the Bonds, the Agent shall promptly declare the Bonds terminated. However, if the cause for termination according to the Agent's appraisal has ceased before the termination, the Agent shall not terminate the Bonds. The Agent shall in such case, at the earliest possible date, notify the Holders that the cause for termination has ceased. The Agent shall always be entitled to take the time necessary to consider whether an occurred event constitutes an Event of Default.
- 12.7 If the Holders, without any prior initiative to decision from the Agent or the Issuer, have made a decision regarding termination in accordance with Clause 14 (*Decisions by Holders*), the Agent shall promptly declare the Bonds terminated. The Agent is however not liable to take action if the Agent considers cause for termination not to be at

hand, unless the instructing Holders agree in writing to indemnify and hold the Agent harmless from any loss or liability and, if requested by the Agent in its discretion, grant sufficient security for such indemnity.

- 12.8 If the Bonds are declared due and payable in accordance with the provisions in this Clause 12, the Agent shall take every reasonable measure necessary to recover the amounts outstanding under the Bonds.
- 12.9 For the avoidance of doubt, the Bonds cannot be terminated and become due for payment prematurely according to this Clause 12 without relevant decision by the Agent or following instructions from the Holders' pursuant to Clause 14 (*Decisions by Holders*).
- 12.10 If the Bonds are declared due and payable in accordance with this Clause 12, the Issuer shall redeem all Bonds with an amount per Bond equal to one hundred and one (101.00) per cent. of the Nominal Amount together with accrued but unpaid Interest.

13. DISTRIBUTION OF PROCEEDS

- 13.1 If the Bonds have been declared due and payable in accordance with Clause 12 (*Termination of the Bonds*), all payments by the Issuer relating to the Bonds shall be distributed in the following order of priority, in accordance with the instructions of the Agent:
 - (a) first, in or towards payment pro rata of (i) all unpaid fees, costs, expenses and indemnities payable by the Issuer to the Agent, (ii) other costs, expenses and indemnities relating to the termination of the Bonds or the protection of the Holders' rights, (iii) any non-reimbursed costs incurred by the Agent for external experts, and (iv) any non-reimbursed costs and expenses incurred by the Agent in relation to a Holders' Meeting or a Written Procedure;
 - (b) *secondly*, in or towards payment *pro rata* of accrued but unpaid Interest under the Bonds (Interest due on an earlier Interest Payment Date to be paid before any Interest due on a later Interest Payment Date);
 - (C) thirdly, in or towards payment pro rata of any unpaid principal under the Bonds; and
 - (d) *fourthly*, in or towards payment *pro rata* of any other costs or outstanding amounts unpaid under these Terms and Conditions.

Any excess funds after the application of proceeds in accordance with items (a) to (d) above shall be paid to the Issuer. The application of proceeds in accordance with items (a) to (d) above shall, however, not restrict a Holders' Meeting or a Written Procedure from resolving that accrued Interest (whether overdue or not) shall be reduced without a corresponding reduction of principal.

- 13.2 If a Holder or another party has paid any fees, costs, expenses or indemnities referred to in Clause 13.1, such Holder or other party shall be entitled to reimbursement by way of a corresponding distribution in accordance with Clause 13.1.
- 13.3 Funds that the Agent receives (directly or indirectly) in connection with the termination of the Bonds constitute escrow funds and must be held on a separate interest-bearing account on behalf of the Holders and the other interested parties. The Agent shall arrange for payments of such funds in accordance with this Clause 13 as soon as reasonably practicable.
- 13.4 If the Issuer or the Agent shall make any payment under this Clause 13, the Issuer or the Agent, as applicable, shall notify the Holders of any such payment at least fifteen (15) Business Days before the payment is made. Such notice shall specify the Record Date, the payment date and the amount to be paid. Notwithstanding the foregoing, for any Interest due but unpaid the Record Date specified in Clause 8.1 shall apply.

14. DECISIONS BY HOLDERS

- 14.1 A request by the Agent for a decision by the Holders on a matter relating to these Terms and Conditions shall (at the option of the Agent) be dealt with at a Holders' Meeting or by way of a Written Procedure.
- 14.2 Any request from the Issuer or a Holder (or Holders) representing at least ten (10.00) per cent. of the Adjusted Nominal Amount (such request may only be validly made by a Person who is a Holder on the Business Day immediately following the day on which the request is received by the Agent and shall, if made by several Holders, be made by them jointly)

for a decision by the Holders on a matter relating to these Terms and Conditions shall be directed to the Agent and dealt with at a Holders' Meeting or by way of a Written Procedure, as determined by the Agent. The Person requesting the decision may suggest the form for decision making, but if it is in the Agent's opinion more appropriate that a matter is dealt with at a Holders' Meeting than by way of a Written Procedure, it shall be dealt with at a Holders' Meeting.

- 14.3 The Agent may refrain from convening a Holders' Meeting or instigating a Written Procedure if (i) the suggested decision must be approved by any Person in addition to the Holders and such Person has informed the Agent that an approval will not be given, or (ii) the suggested decision is not in accordance with applicable laws.
- 14.4 Only a Person who is, or who has been provided with a power of attorney or other proof of authorisation pursuant to Clause 7 (*Right to act on behalf of a Holder*) from a Person who is, registered as a Holder:
 - (a) on the Record Date prior to the date of the Holders' Meeting, in respect of a Holders' Meeting, or
 - (b) on the Business Day specified in the communication pursuant to Clause 16.3, in respect of a Written Procedure,

may exercise voting rights as a Holder at such Holders' Meeting or in such Written Procedure, provided that the relevant Bonds are included in the definition of Adjusted Nominal Amount.

- 14.5 The following matters shall require consent of Holders representing more than 2/3 of the Adjusted Nominal Amount for which Holders are voting at a Holders' Meeting or for which Holders reply in a Written Procedure in accordance with the instructions given pursuant to Clause 16.3:
 - (a) waive a breach of or amend an undertaking set out in Clause 11 (Special undertakings);
 - (b) a mandatory exchange of Bonds for other securities;
 - (c) reduce the principal amount, Interest Rate or Interest which shall be paid by the Issuer;
 - (d) amend any payment day for principal or Interest or waive any breach of a payment undertaking; or
 - (e) amend the provisions in this Clause 14.5.
- 14.6 Any matter not covered by Clause 14.5 shall require the consent of Holders representing more than fifty (50.00) per cent. of the Adjusted Nominal Amount for which Holders are voting at a Holders' Meeting or for which Holders reply in a Written Procedure in accordance with the instructions given pursuant to Clause 16.3. This includes, but is not limited to, any amendment to or waiver of these Terms and Conditions that does not require a higher majority (other than an amendment or waiver permitted pursuant to Clause 17.1 (a), (b) or (c)) or a termination of the Bonds.
- 14.7 Quorum at a Holders' Meeting or in respect of a Written Procedure only exists if a Holder (or Holders) representing at least twenty (20.00) per cent., or, if the matter to be resolved on includes any of the matters mentioned in Clause 14.5, fifty (50.00) per cent., of the Adjusted Nominal Amount:
 - (a) if at a Holders' Meeting, attend the meeting in person or by telephone conference (or appear through duly authorised representatives); or
 - (b) if in respect of a Written Procedure, reply to the request.
- 14.8 If a quorum does not exist at a Holders' Meeting or in respect of a Written Procedure, the Agent or the Issuer shall convene a second Holders' Meeting (in accordance with Clause 15.1) or initiate a second Written Procedure (in accordance with Clause 16.1), as the case may be, provided that the relevant proposal has not been withdrawn by the Person(s) who initiated the procedure for Holders' consent. The quorum requirement in Clause 14.7 shall not apply to such second Holders' Meeting or Written Procedure.
- 14.9 Any decision which extends or increases the obligations of the Issuer or the Agent, or limits, reduces or extinguishes the rights or benefits of the Issuer or the Agent, under these Terms and Conditions shall be subject to the Issuer's or the Agent's consent, as appropriate.
- 14.10 A Holder holding more than one Bond need not use all its votes or cast all the votes to which it is entitled in the same way and may in its discretion use or cast some of its votes only.

- 14.11 The Issuer may not, directly or indirectly, pay or cause to be paid any consideration to or for the benefit of any Holder for or as inducement to any consent under these Terms and Conditions, unless such consideration is offered to all Holders that consent at the relevant Holders' Meeting or in a Written Procedure within the time period stipulated for the consideration to be payable or the time period for replies in the Written Procedure, as the case may be.
- 14.12 A matter decided at a duly convened and held Holders' Meeting or by way of Written Procedure is binding on all Holders, irrespective of them being present or represented at the Holders' Meeting or responding in the Written Procedure. The Holders that have not adopted or voted for a decision shall not be liable for any damages that this may cause other Holders.
- 14.13 All costs and expenses incurred by the Issuer or the Agent for the purpose of convening a Holders' Meeting or for the purpose of carrying out a Written Procedure, including reasonable fees to the Agent, shall be paid by the Issuer.
- 14.14 If a decision shall be taken by the Holders on a matter relating to these Terms and Conditions, the Issuer shall promptly at the request of the Agent provide the Agent with a certificate specifying the number of Bonds owned by Group Companies or (to the knowledge of the Issuer) their Affiliates, irrespective of whether such Person is directly registered as owner of such Bonds. The Agent shall not be responsible for the accuracy of such certificate or otherwise be responsible to determine whether a Bond is owned by a Group Company or an Affiliate of a Group Company.
- 14.15 Information about decisions taken at a Holders' Meeting or by way of a Written Procedure shall promptly be sent by notice to the Holders and published on the websites of the Issuer and the Agent, provided that a failure to do so shall not invalidate any decision made or voting result achieved. The minutes from the relevant Holders' Meeting or Written Procedure shall at the request of a Holder be sent to it by the Issuer or the Agent, as applicable.

15. HOLDERS' MEETING

- 15.1 The Agent shall convene a Holders' Meeting by sending a notice thereof to each Holder no later than five (5) Business Days after receipt of a request from the Issuer or the Holder(s) (or such later date as may be necessary for technical or administrative reasons). If the Holders' Meeting has been requested by the Holder(s), the Agent shall send a copy of the notice to the Issuer.
- 15.2 Should the Issuer want to replace the Agent, it may convene a Holders' Meeting in accordance with Clause 15.1 with a copy to the Agent. After a request from the Holders pursuant to Clause 18.4.3, the Issuer shall no later than five (5) Business Days after receipt of such request (or such later date as may be necessary for technical or administrative reasons) convene a Holders' Meeting in accordance with Clause 15.1.
- 15.3 The notice pursuant to Clause 15.1 shall include (i) time for the meeting, (ii) place for the meeting, (iii) agenda for the meeting (including each request for a decision by the Holders) and (iv) a form of power of attorney. Only matters that have been included in the notice may be resolved upon at the Holders' Meeting. Should prior notification by the Holders be required in order to attend the Holders' Meeting, such requirement shall be included in the notice.
- 15.4 The Holders' Meeting shall be held no earlier than ten (10) Business Days and no later than twenty (20) Business Days from the notice.
- 15.5 If the Agent, in breach of these Terms and Conditions, has not convened a Holders' Meeting within five (5) Business Days after having received such notice, the requesting Person may convene the Holders' Meeting itself. If the requesting Person is a Holder, the Issuer shall upon request from such Holder provide the Holder with necessary information from the register kept by the CSD and, if no Person to open the Holders' Meeting has been appointed by the Agent, the meeting shall be opened by a Person appointed by the requesting Person.
- 15.6 At a Holders' Meeting, the Issuer, the Holders (or the Holders' representatives/proxies) and the Agent may attend along with each of their representatives, counsels and assistants. Further, the directors of the board, the managing director and other officials of the Issuer and the Issuer's auditors may attend the Holders' Meeting. The Holders' Meeting may decide that further individuals may attend. If a representative/proxy shall attend the Holders' Meeting instead of the Holder, the representative/proxy shall present a duly executed proxy or other document establishing its authority to represent the Holder.

15.7 Without amending or varying these Terms and Conditions, the Agent may prescribe such further regulations regarding the convening and holding of a Holders' Meeting as the Agent may deem appropriate. Such regulations may include e.g. a possibility for Holders to vote without attending the meeting in person, holding the Holders' Meeting in the form of a video conference etc.

16. WRITTEN PROCEDURE

- 16.1 The Agent shall instigate a Written Procedure no later than five (5) Business Days after receipt of a request from the Issuer or the Holder(s) (or such later date as may be necessary for technical or administrative reasons) by sending a communication to each such Person who is registered as a Holder on the Business Day prior to the date on which the communication is sent. If the Written Procedure has been requested by the Holder(s), the Agent shall send a copy of the communication to the Issuer.
- 16.2 Should the Issuer want to replace the Agent, it may send a communication in accordance with Clause 16.1 to each Holder with a copy to the Agent.
- 16.3 A communication pursuant to Clause 16.1 shall include (i) each request for a decision by the Holders, (ii) a description of the reasons for each request, (iii) a specification of the Business Day on which a Person must be registered as a Holder in order to be entitled to exercise voting rights (such Business Day not to fall earlier than the effective date of the communication pursuant to Clause 16.1), (iv) instructions and directions on where to receive a form for replying to the request (such form to include an option to vote yes or no for each request) as well as a form of power of attorney, and (v) the stipulated time period within which the Holder must reply to the request (such time period to last at least ten (10) Business Days but not more than twenty (20) Business Days from the communication pursuant to Clause 16.1). If the voting shall be made electronically, instructions for such voting shall be included in the communication.
- 16.4 If the Agent, in breach of these Terms and Conditions, has not instigated a Written Procedure within five (5) Business Days after having received such notice, the requesting Person may instigate a Written Procedure itself. If the requesting Person is a Holder, the Issuer shall upon request from such Holder provide the Holder with necessary information from the register kept by the CSD.
- 16.5 When the requisite majority consents of the total Adjusted Nominal Amount pursuant to Clauses 14.5 and 14.6 have been received in a Written Procedure, the relevant decision shall be deemed to be adopted pursuant to Clause 14.5 or 14.6, as the case may be, even if the time period for replies in the Written Procedure has not yet expired.

17. AMENDMENTS AND WAIVERS

- 17.1 The Issuer and the Agent (acting on behalf of the Holders) may agree to amend these Terms and Conditions or waive any provision in these Terms and Conditions, provided that:
 - (a) such amendment or waiver is not detrimental to the interest of the Holders, or is made solely for the purpose of rectifying obvious errors and mistakes;
 - (b) such amendment or waiver is required by applicable law, a court ruling or a decision by a relevant authority;
 - (C) such amendment or waiver is necessary for the purpose of listing the Bonds on the Baltic bond list of Nasdaq Tallinn (or any other Regulated Market, as applicable) provided such amendment or waiver does not materially adversely affect the rights of the Holders; or
 - (d) such amendment or waiver has been duly approved by the Holders in accordance with Clause 14 (*Decisions by Holders*).
- 17.2 The consent of the Holders is not necessary to approve the particular form of any amendment or waiver to these Terms and Conditions. It is sufficient if such consent approves the substance of the amendment or waiver.
- 17.3 The Agent shall promptly notify the Holders of any amendments or waivers made in accordance with Clause 17.1, setting out the date from which the amendment or waiver will be effective, and ensure that any amendments to these Terms and Conditions are available on the websites of the Issuer and the Agent. The Issuer shall ensure that any amendments to these Terms and Conditions are duly registered with the CSD and each other relevant organisation or authority.

17.4 An amendment or waiver to these Terms and Conditions shall take effect on the date determined by the Holders' Meeting, in the Written Procedure or by the Agent, as the case may be.

18. APPOINTMENT AND REPLACEMENT OF THE Agent

18.1 APPOINTMENT OF AGENT

- 18.1.1 By subscribing for Bonds, each initial Holder appoints the Agent to act as its agent in all matters relating to the Bonds and these Terms and Conditions, and authorises the Agent to act on its behalf (without first having to obtain its consent, unless such consent is specifically required by these Terms and Conditions) in any legal or arbitration proceedings relating to the Bonds held by such Holder, including the winding-up, dissolution, liquidation or insolvency (or its equivalent in any other jurisdiction) of the Issuer. By acquiring Bonds, each subsequent Holder confirms such appointment and authorisation for the Agent to act on its behalf.
- 18.1.2 Each Holder shall immediately upon request by the Agent provide the Agent with any such documents, including a written power of attorney (in form and substance satisfactory to the Agent), as the Agent deems necessary for the purpose of exercising its rights and/or carrying out its duties under these Terms and Conditions. The Agent is under no obligation to represent a Holder which does not comply with such request.
- 18.1.3 The Issuer shall promptly upon request provide the Agent with any documents and other assistance (in form and substance satisfactory to the Agent), that the Agent deems necessary for the purpose of exercising its rights and/or carrying out its duties under these Terms and Conditions.
- 18.1.4 The Agent is entitled to fees for its work and to be indemnified for costs, losses and liabilities on the terms set out in these Terms and Conditions and the Agent Agreement, and the Agent's obligations as agent under these Terms and Conditions are conditioned upon the due payment of such fees and indemnifications.
- 18.1.5 The Agent may act as agent for several issues of securities issued by or relating to the Issuer and other Group Companies notwithstanding potential conflicts of interest.

18.2 DUTIES OF THE AGENT

- 18.2.1 The Agent shall represent the Holders in accordance with these Terms and Conditions. However, the Agent is not responsible for the execution or enforceability of these Terms and Conditions. The Agent shall keep the latest version of these Terms and Conditions (including any document amending these Terms and Conditions) available on the website of the Agent.
- 18.2.2 Upon request by a Holder, the Agent shall promptly distribute to the Holders any information from such Holder which relates to the Bonds (at the discretion of the Agent). The Agent may require that the requesting Holder reimburses any costs or expenses incurred, or to be incurred, by the Agent in doing so (including a reasonable fee for the work of the Agent) before any such information is distributed. The Agent shall upon request by a Holder disclose the identity of any other Holder who has consented to the Agent in doing so.
- 18.2.3 When acting in accordance with these Terms and Conditions, the Agent is always acting with binding effect on behalf of the Holders. The Agent shall carry out its duties under these Terms and Conditions in a reasonable, proficient and professional manner, with reasonable care and skill.
- 18.2.4 The Agent is entitled to delegate its duties to other professional parties, but the Agent shall remain liable for the actions of such parties under these Terms and Conditions.
- 18.2.5 The Agent shall treat all Holders equally and, when acting pursuant to these Terms and Conditions, act with regard only to the interests of the Holders and shall not be required to have regard to the interests or to act upon or comply with any direction or request of any other Person, other than as explicitly stated in these Terms and Conditions and the Agent Agreement.
- 18.2.6 The Agent shall be entitled to disclose to the Holders any event or circumstance directly or indirectly relating to the Issuer or the Bonds. Notwithstanding the foregoing, the Agent may if it considers it to be beneficial to the interests of the Holders delay disclosure or refrain from disclosing certain information other than in respect of an Event of Default that has occurred and is continuing.

- 18.2.7 The Agent is entitled to engage external experts when carrying out its duties under these Terms and Conditions. The Issuer shall on demand by the Agent pay all reasonable costs for external experts engaged (i) after the occurrence of an Event of Default, (ii) for the purpose of investigating or considering an event which the Agent reasonably believes is or may lead to an Event of Default or a matter relating to the Issuer which the Agent reasonably believes may be detrimental to the interests of the Holders under these Terms and Conditions or (iii) when the Agent is to make a determination under these Terms and Conditions. Any compensation for damages or other recoveries received by the Agent from external experts engaged by it for the purpose of carrying out its duties under these Terms and Conditions shall be distributed in accordance with Clause 13 (*Distribution of proceeds*).
- 18.2.8 The Agent shall enter into agreements with the CSD, and comply with such agreement and the CSD regulations applicable to the Agent, as may be necessary in order for the Agent to carry out its duties under these Terms and Conditions.
- 18.2.9 Notwithstanding any other provision of these Terms and Conditions to the contrary, the Agent is not obliged to do or omit to do anything if it would or might in its reasonable opinion constitute a breach of any law or regulation.
- 18.2.10 If in the Agent's reasonable opinion the cost, loss or liability which it may incur (including reasonable fees to the Agent) in complying with instructions of the Holders, or taking any action at its own initiative, will not be covered by the Issuer, the Agent may refrain from acting in accordance with such instructions, or taking such action, until it has received such funding or indemnities (or adequate security has been provided therefore) as it may reasonably require.
- 18.2.11 The Agent shall give a notice to the Holders (i) before it ceases to perform its obligations under these Terms and Conditions by reason of the non-payment by the Issuer of any fee or indemnity due to the Agent under these Terms and Conditions or the Agent Agreement, or (ii) if it refrains from acting for any reason described in Clause 18.2.10.

18.3 LIMITED LIABILITY FOR THE AGENT

- 18.3.1 The Agent will not be liable to the Holders for damage or loss caused by any action taken or omitted by it under or in connection with these Terms and Conditions, unless directly caused by its negligence or wilful misconduct. The Agent shall never be responsible for indirect loss.
- 18.3.2 The Agent shall not be considered to have acted negligently if it has acted in accordance with advice from or opinions of reputable external experts engaged by the Agent or if the Agent has acted with reasonable care in a situation when the Agent considers that it is detrimental to the interests of the Holders to delay the action in order to first obtain instructions from the Holders.
- 18.3.3 The Agent shall not be liable for any delay (or any related consequences) in crediting an account with an amount required pursuant to these Terms and Conditions to be paid by the Agent to the Holders, provided that the Agent has taken all necessary steps as soon as reasonably practicable to comply with the regulations or operating procedures of any recognised clearing or settlement system used by the Agent for that purpose.
- 18.3.4 The Agent shall have no liability to the Holders for damage caused by the Agent acting in accordance with instructions of the Holders given in accordance with Clause 14 (*Decisions by Holders*).
- 18.3.5 Any liability towards the Issuer which is incurred by the Agent in acting under, or in relation to, these Terms and Conditions shall not be subject to set-off against the obligations of the Issuer to the Holders under these Terms and Conditions.

18.4 **REPLACEMENT OF THE AGENT**

- 18.4.1 Subject to Clause 18.4.6, the Agent may resign by giving notice to the Issuer and the Holders, in which case the Holders shall appoint a successor Agent at a Holders' Meeting convened by the retiring Agent or by way of Written Procedure initiated by the retiring Agent.
- 18.4.2 Subject to Clause 18.4.6, if the Agent is insolvent or becomes subject to bankruptcy proceedings, the Agent shall be deemed to resign as Agent and the Issuer shall within ten (10) Business Days appoint a successor Agent which shall be an independent financial institution or other reputable company which regularly acts as agent under debt issuances.

- 18.4.3 A Holder (or Holders) representing at least ten (10.00) per cent. of the Adjusted Nominal Amount may, by notice to the Issuer (such notice may only be validly given by a Person who is a Holder on the Business Day immediately following the day on which the notice is received by the Issuer and shall, if given by several Holders, be given by them jointly), require that a Holders' Meeting is held for the purpose of dismissing the Agent and appointing a new Agent. The Issuer may, at a Holders' Meeting convened by it or by way of Written Procedure initiated by it, propose to the Holders that the Agent be dismissed and a new Agent appointed.
- 18.4.4 If the Holders have not appointed a successor Agent within ninety (90) calendar days after (i) the earlier of the notice of resignation was given or the resignation otherwise took place or (ii) the Agent was dismissed through a decision by the Holders, the Issuer shall appoint a successor Agent which shall be an independent financial institution or other reputable company which regularly acts as agent under debt issuances.
- 18.4.5 The retiring Agent shall, at its own cost, make available to the successor Agent such documents and records and provide such assistance as the successor Agent may reasonably request for the purposes of performing its functions as Agent under these Terms and Conditions.
- 18.4.6 The Agent's resignation or dismissal shall only take effect upon the appointment of a successor Agent and acceptance by such successor Agent of such appointment and the execution of all necessary documentation to effectively substitute the retiring Agent.
- 18.4.7 Upon the appointment of a successor, the retiring Agent shall be discharged from any further obligation in respect of these Terms and Conditions but shall remain entitled to the benefit of these Terms and Conditions and remain liable under these Terms and Conditions in respect of any action which it took or failed to take whilst acting as Agent. Its successor, the Issuer and each of the Holders shall have the same rights and obligations amongst themselves under these Terms and Conditions as they would have had if such successor had been the original Agent.
- 18.4.8 In the event that there is a change of the Agent in accordance with this Clause 18.4, the Issuer shall execute such documents and take such actions as the new Agent may reasonably require for the purpose of vesting in such new Agent the rights, powers and obligation of the Agent and releasing the retiring Agent from its further obligations under these Terms and Conditions and the Agent Agreement. Unless the Issuer and the new Agent agrees otherwise, the new Agent shall be entitled to the same fees and the same indemnities as the retiring Agent.

19. APPOINTMENT AND REPLACEMENT OF THE Issuing Agent

- 19.1 The Issuer appoints the Issuing Agent to manage certain specified tasks under these Terms and Conditions and in accordance with the legislation, rules and regulations applicable to and/or issued by the CSD and relating to the Bonds.
- 19.2 The Issuing Agent may retire from its assignment or be dismissed by the Issuer, provided that the Issuer has approved that a commercial bank or securities institution approved by the CSD accedes as new Issuing Agent at the same time as the old Issuing Agent retires or is dismissed. If the Issuing Agent is insolvent or becomes subject to bankruptcy proceedings, the Issuer shall immediately appoint a new Issuing Agent, which shall replace the old Issuing Agent as issuing agent in accordance with these Terms and Conditions.

20. APPOINTMENT AND REPLACEMENT OF THE CSD

- 20.1 The Issuer has appointed the CSD to manage certain tasks under these Terms and Conditions and in accordance with the legislation, rules and regulations applicable to the CSD.
- 20.2 The CSD may retire from its assignment or be dismissed by the Issuer, provided that the Issuer has effectively appointed a replacement CSD that accedes as CSD at the same time as the old CSD retires or is dismissed and provided also that the replacement does not have a negative effect on any Holder or the listing of the Bonds listed on the corporate bond list of Nasdaq Tallinn (or any other Regulated Market). The replacing CSD must be authorised to professionally conduct clearing operations pursuant to the Securities Register Maintenance Act.

21. NO DIRECT ACTIONS BY HOLDERS

21.1 A Holder may not take any action or take any legal steps whatsoever against the Issuer or a Subsidiary to enforce or recover any amount due or owing to it pursuant to these Terms and Conditions, or to initiate, support or procure the winding-up, dissolution, liquidation, declaring of insolvency or bankruptcy (or its equivalent in any other jurisdiction)

of the Issuer or a Subsidiary in relation to any of the liabilities of the Issuer under these Terms and Conditions. Such steps may only be taken by the Agent.

- 21.2 Clause 21.1 shall not apply if the Agent has been instructed by the Holders in accordance with these Terms and Conditions to take certain actions but fails for any reason to take, or is unable to take (for any reason other than a failure by a Holder to provide documents in accordance with Clause 18.1.2), such actions within a reasonable period of time and such failure or inability is continuing. However, if the failure to take certain actions is caused by the nonpayment by the Issuer of any fee or indemnity due to the Agent under these Terms and Conditions or the Agent Agreement or by any reason described in Clause 18.2.10, such failure must continue for at least forty (40) Business Days after notice pursuant to Clause 18.2.11 before a Holder may take any action referred to in Clause 21.1.
- 21.3 The provisions of Clause 21.1 shall not in any way limit an individual Holder's right to claim and enforce payments which are due to it under Clause 10.4 (*Mandatory repurchase due to a De-listing Event or Listing Failure (put option)*) or other payments which are due by the Issuer to some but not all Holders.

22. NOTICES AND PRESS RELEASES

22.1 NOTICES

- 22.1.1 Any notice or other communication to be made under or in connection with these Terms and Conditions:
 - (a) if to the Agent, shall be given at the registered address or, to such address as notified by the Agent to the Issuer from time to time, and if sent by email, to the email address as specified by the Agent from time to time;
 - (b) if to the Issuer, shall be given at the registered address or, to such address as notified by the Issuer to the Agent from time to time, and if sent by email, to the email address as specified by the Issuer from time to time; and
 - (C) if to the Holders, shall be given at their addresses as registered with the CSD, on the Business Day prior to dispatch, and by either courier delivery or letter for all Holders. A notice to the Holders shall also be published on the websites of the Issuer and the Agent. The Agent and the Issuer are also entitled to send any notice or other communication to the Holders by email if so requested by any Holder and provided the Holder has specified email recipient and address authorized to receive notices and communication related to the Bonds.
- 22.1.2 Any notice or other communication made by one Person to another under or in connection with these Terms and Conditions shall be sent by way of courier, personal delivery, letter or by email and will only be effective, in case of courier or personal delivery, when it has been left at the address specified in Clause 22.1.1 or, in case of letter, three (3) Business Days after being deposited postage prepaid in an envelope addressed to the address specified in Clause 22.1.1 or, in case of email to the Agent or the Issuer, when received in legible form by the email address specified in Clause 22.1.1.
- 22.1.3 Failure to send a notice or other communication to a Holder or any defect in it shall not affect its sufficiency with respect to other Holders.

22.2 PRESS RELEASES

- 22.2.1 Any notice that the Issuer or the Agent shall send to the Holders pursuant to Clauses 10.3, 10.4, 11.8.1 (e), 12.6, 13.4, 14.15, 15.1, 16.1, 17.3, 18.2.11 and 18.4.1 shall also be published by way of press release by the Issuer or the Agent, as applicable.
- 22.2.2 In addition to Clause 22.2.1, if any information relating to the Bonds, the Issuer or the Group contained in a notice that the Agent may send to the Holders under these Terms and Conditions has not already been made public by way of a press release, the Agent shall before it sends such information to the Holders give the Issuer the opportunity to issue a press release containing such information. If the Issuer does not promptly issue a press release and the Agent considers it necessary to issue a press release containing such information before it can lawfully send a notice containing such information to the Holders, the Agent shall be entitled to issue such press release.

23. FORCE MAJEURE AND LIMITATION OF LIABILITY

- 23.1 Neither the Agent nor the Issuing Agent shall be held responsible for any damage arising out of any legal enactment, or any measure taken by a public authority, or war, strike, lockout, boycott, blockade or any other similar circumstance (a **"Force Majeure Event**"). The reservation in respect of strikes, lockouts, boycotts and blockades applies even if the Agent or the Issuing Agent itself takes such measures, or is subject to such measures.
- 23.2 The Issuing Agent shall have no liability to the Holders if it has observed reasonable care. The Issuing Agent shall never be responsible for indirect damage with exception of gross negligence and wilful misconduct.
- 23.3 Should a Force Majeure Event arise which prevents the Agent or the Issuing Agent from taking any action required to comply with these Terms and Conditions, such action may be postponed until the obstacle has been removed.

24. LISTING

The Issuer intends to list the Bonds issued under the Initial Bond Issue within sixty (60) calendar days, and has undertaken to list the Bonds issued under the Initial Bond Issue within six (6) months, after the First Issue Date on the corporate bond list of Nasdaq Tallinn (or any other Regulated Market) in accordance with Clause 11.1 (*Listing of the Bonds*). Further, if the Bonds issued under the Initial Bond Issue have not been listed on the corporate bond list of Nasdaq Tallinn within six (6) calendar months after the First Issue Date, each Holder has a right of repayment (put option) of its Bonds in accordance with Clause 10.4 (*Mandatory repurchase due to a De-listing Event or Listing Failure (put option)*).

25. GOVERNING LAW AND JURISDICTION

- 25.1 These Terms and Conditions, and any non-contractual obligations arising out of or in connection therewith, shall be governed by and construed in accordance with the laws of Estonia.
- 25.2 Any dispute or claim arising in relation to these Terms and Conditions shall be determined by Estonian courts and the Harju Country Court shall be the court of first instance.

6. ADDITIONAL INFORMATION ON THE ISSUE OF THE BONDS

Type and class of the	The Bonds represent unsecured debt obligation of the Issuer before the Holders of the Bonds. The
Bonds:	nominal value of the Bonds is EUR 1,000. The Bonds are not convertible bonds.
Form of the Bonds:	The Bonds are in dematerialised book-entry form, registered in Nasdaq CSD SE.
Issue date:	8 May 2018
ISIN code of the Bonds:	EE3300111467
Applicable law:	The Bonds were issued and are governed by the laws of Estonia.
Currency:	Euro
Ranking and	The Bonds constitute direct, unsecured and unsubordinated obligations of the Issuer ranking pari
subordination:	passu among each other and with all other unsecured and unsubordinated indebtedness of the Issuer,
	save for such obligations as may be preferred by mandatory provisions of the law.
Rights attached to the	The Holders have the right to attend the Holders' Meeting or the procedure in writing. The Holders
Bonds:	are entitled to repayment of the principal amount of the Bonds upon maturity and quarterly interest
	payments as stipulated in the Terms and Conditions of the Bond issue.
Interest rate and yield:	The Bonds bear interest at the fixed rate of 4.25 per cent per annum. Interest shall be payable
	quarterly in arrears commencing on 8 August 2018 and thereafter on each 8 November, 8 February,
	8 May and 8 August until the maturity date.
	At the Issue Date, the yield to maturity of the Bonds at the issue price of 100 per cent, was 4.25 per
	cent per annum. The Bonds shall be repaid in full at their nominal principal amount on 8 May 2023.
Maturity date and	
repayment:	The Issuer may have to redeem the Bonds on a date earlier than the Redemption Date upon an Event of Default (as defined in the Terms and Conditions of the Bond issue), in which case interest shall be
	payable until such earlier date. In addition, the Issuer may voluntarily redeem all but not only some,
	of the Bonds in full:
	(a) on any business day falling on or after the date falling two (2) years before the Redemption
	Date, at a price equal to one hundred and two (102.00) per cent. of the nominal principal amount
	together with accrued but unpaid interest; or
	(b) on any business day falling on or after the date falling one (1) year before the Redemption
	Date, at a price equal to one hundred and one (101.00) per cent. of the nominal principal amount
	together with accrued but unpaid interest.
	(c) on any business day falling on or after the date falling six (6) months before the Redemption
	Date, at a price equal to one hundred (100.00) per cent. of the nominal principal amount together
	with accrued but unpaid interest.
Agent for the holders of	Intertrust (Sweden) AB (Swedish reg. no. 556625-5476), Box 162 85, 103 25 Stockholm, Sweden
the Bonds:	
Resolutions and	Authorisation by the Management Board of the Management Company dated 17 April 2018.
authorisations:	
Transferability:	The Bonds are freely transferable.
Interests of the	Interests of the Sole Bookrunner: business interest customary in the financial markets. The Sole
participants:	Bookrunner will be paid a fee by the Issuer in respect of the issue of the Bonds. The Management
	Company is not aware of any conflicts of interests related to the Bonds.
Taxation:	Prospective investors are advised to consult their own professional tax advisors as to the tax
	consequences relating to the investment in the Bonds.
	Withholding Tax
	Non-resident Holders
	According to the Estonian Income Tax Act ("EITA"), interest payments made by the Issuer to Estonian
	non-resident Holders (both corporate entities and natural persons) will not be subject to withholding
	tax in Estonia. The permanent establishments of non-residents in Estonia share the same tax
	treatment as resident corporate entities (see "-Resident Holders" below).
	Resident Holders
	Pursuant to the EITA, interest payments made by the Issuer to Estonian resident corporate tax payer
	Holders will not be subject to withholding tax in Estonia.
	Withholding tax at the rate of 20 percent will be levied on the taxable interest payments made by the
	Issuer to Estonian resident natural person Holders. However, the Issuer will not withhold income tax
	if the Estonian resident natural person Holder has notified the Issuer that the income tax liability on

	the interest income has been postponed due to using an investment account regime by the Holder as
	specified in Article 172 of the EITA. No withholding tax is applicable to capital gains received by corporate and natural person residents
	of Estonia from the sale of the Bonds.
	Income Taxation
	Non-resident Holders
	According to the EITA, interest payments made by the Issuer to Estonian non-residents Holders (corporate entities and natural persons) is not subject to income tax in Estonia. The interest income and capital gains received by non-resident Holders may be subject to taxation in their country of residence. As an exception from the above, income tax at the rate of 20 percent is charged on gains derived by a non-resident from a transfer of claim which is related to an immovable or a structure (building) as a movable, which is located in Estonia. With regard to interest income received by a permanent establishment located in Estonia, see "— Resident Holders" below.
	Resident Holders
	CORPORATE RESIDENTS
	Interest income and capital gains received by resident legal entities and permanent establishments of non-residents is not subject to CIT in Estonia upon receiving the profit. Such income is included in their profits of the resident or a permanent establishment and taxed upon distribution of profit pursuant to the respective procedures. CIT is levied on a deferred basis upon distributing profits. Permanent establishments of non-residents of Estonia are taxed under the same rules as resident corporate entities, with some special rules. Profit attributed to permanent establishment is subject to CIT when it has been taken out of the permanent establishment in monetary or non-monetary form.
	RESIDENT INDIVIDUALS
	The interest income received by Estonian tax resident individuals is subject to 20 percent PIT in Estonia which is withheld by the Issuer acting through a fund manager. Interest income covers all interest accrued from loans, leases and other debt obligations, as well as securities and deposits, including such amount calculated on the debt obligations by which the initial debt obligations are increased.
	Capital gains earned by Estonian tax resident individuals from the sale or exchange of Bonds is taxed as profit from the transfer of property, which is subject to PIT at the rate of 20 percent. Pursuant to Section 37 (1) of the EITA, a the gains or loss derived from the sale of Bonds is the difference between the acquisition cost and the selling price of the Bonds The gain or loss derived from the transfer of Bonds is the difference between the acquisition cost and the selling price of the Bonds The gain or loss derived from the transfer of Bonds is the difference between the acquisition cost and the sale price of the Bonds. The gains or loss derived from the exchange of property is the difference between the acquisition cost of the property subject to exchange and the market price of the property received as a result of the exchange. Additionally, the Holder has the right to deduct certified expenses directly related to the sale or exchange of property from the Holder's gain or to add such expenses to the Holder's loss.
	Exclusively for natural person tax payers, EITA enables postponement of the taxation of income derived from the publicly offered securities by using an investment account regime specified in Section 172 of the EITA. This special regime applies strictly to the securities referred to in section 171 of the EITA. The moment of taxation of the financial income held on an investment account is postponed until such income is withdrawn from the investment account (i.e., the amount withdrawn
	from the account exceeds the amount which had been previously paid in to the account).
Listing and admission to	The Issuer has applied for the Bonds to be admitted to trading on a regulated market on Nasdaq
trading:	Tallinn and the listing is expected to take place on or about 30 August 2018.
Rating:	The Issuer is rated MM3 by S&P Global Ratings and the Bonds are rated MM3 by S&P Global Ratings, which is established in the European Union and registered under Regulation (EC) No 1060/2009, as amended (the "CRA Regulation"). The indicative corresponding rating between the MME rating scale of 'MM3' to the global rating scale is 'BB+ / BB'. MME ratings are derived from a specific MME methodology and use a specific credit rating scale ranging from 'MM1' (highest) to 'MM8' and 'MMD' (default). Use of the MME rating scale on the issue level is only for long-term debt instruments, those
	with an original tenor of 365 days or longer. The rating MM3 on the rating scale means that the company has a good capacity to meet its financial commitments relative to other mid-market

	companies. However, adverse economic conditions or changing circumstances are more likely to lead to a weakened capacity of the company to meet its financial commitments. ¹ A rating is not a recommendation to buy, sell or hold securities and may be subject to suspension, reduction or withdrawal at any time by the assigning rating agency.
Use of proceeds:	Part of the proceeds from the issue of the Bonds have been or will be used to refinance a portion of existing bank loans in order to minimize the amortisation of bank loan principal and rest of the proceeds will be used to finance the Group's investments.

7. INFORMATION ABOUT THE ISSUER

7.1. SELECTED FINANCIAL INFORMATION

The Issuer was merged with Baltic Opportunity Fund ("BOF") on 30 June 2016. The Issuer is the remaining entity which took over 5 assets of BOF and its investor base.

On 22 March 2017, the Issuer acquired the Duetto property located in Vilnius, Lithuania, in an asset deal for a purchase price of EUR 14.6 million which represents a 7.22% acquisition yield. The seller provided a 2-year guarantee for starting net operating income. Additionally, the Issuer also obtained a call option to acquire the neighbouring Duetto II when the building is constructed in the future.

In Q2 2017, the Issuer successfully completed a secondary public offering of the Issuer's units. In total, approx. 7.4 million units were subscribed for that corresponds to approx. EUR 9.8 million of gross capital raised. As a result, the number of the Issuer's units increased to 64,655,870.

During Q3 2017, the Issuer successfully refinanced its Europa Shopping centre bank loan by repaying EUR 2.1 million of the existing bank loan. After refinancing the loan, the financing conditions of the Europa shopping centre improved substantially. This will help the Issuer to make stronger cash distributions to its unitholders.

On 1 November 2017, the Issuer declared its intention to raise additional capital through a secondary public offering. In total, approx. 12.8 million new units were subscribed. As a result of the offering of the new units, the total number of Issuer units increased to 77,440,638.

On 12 December 2017, the Issuer completed the acquisition of Vainodes I office building and the neighbouring land plot located at Telts 1, both in Riga, Latvia. The total purchase price for the properties was EUR 21.3 million corresponding to an approximate acquisition yield of 7%.

On 27 December 2017, the Issuer signed a sales-purchase agreement to acquire the Postimaja Shopping Centre located at Narva road 1, Tallinn, Estonia. The transaction was closed on 13 February 2018. The rounded total purchase price paid at closing was EUR 34.4 million of which EUR 30.8 million was paid for the existing cash flow from the Postimaja property and EUR 3.6 million was paid for the potential additional cash flow deriving from the possible extension. The expected acquisition yield for the existing cash flow is approximately 6%, the expected acquisition yield for the total purchase price is approximately 5.4%. The total current leasable area of the Postimaja Shopping Centre is 9,141 sq. m. The anchor tenants are Rimi, H&M, New Yorker, Eesti Post and MyFitness.

The information in this section should be read in conjunction with, and is qualified in its entirety by reference to, the aforementioned financial statements and their related notes.

The ratios and indicators set forth in Table 9 are provided to better illustrate the performance and financial situation of the Issuer. These ratios and indicators have been computed using information provided in the audited consolidated financial statements listed above and the Issuer's internal management reports. The ratios and indicators themselves have neither been audited nor reviewed by independent auditors. Some of these ratios and indicators are used by the Management Company to evaluate the Issuer's performance while others are provided for the benefit of investors considering an investment in the Bonds.

A financial year of the Issuer starts on the 1st of January and ends on the 31st of December.

The Management Company confirms that according to their best knowledge, the annual accounts for the 2017 financial year, prepared according to the IFRS, present a correct and fair view of the assets, liabilities, financial situation and loss or profit of the issuer and the undertakings involved in the consolidation as a whole, and the management report gives a correct and fair view of the development and results of the business activities and financial status of the Issuer and the undertakings involved in the consolidation as a whole and contains a description of the main risks and doubts.

¹ Explanation of the meaning of the rating is based on S&P Global Ratings Mid-Market Evaluation Rating Methodology (2014), available on https://www.baltichorizon.com/information-private-placement-baltic-horizon-fund-bonds/

Table 6: Consolidated income statement of the Issuer, EUR thousand

able 6. Consolidated income statement of the is	ssuer, EOR thousa	ina			
EUR'000	2015	2016	2017	01.01.2017- 31.03.2017 (restated)*	01.01.2018- 31.03.2018
Rental income	6,073	7,874	11,839	2,727	3,606
Service charge income	2,062	2,594	3,692	358	585
Cost of rental activities	-2,796	-3,315	-4,763	-559	-782
Net rental income	5,339	7,153	10,768	2,526	3,409
Administrative expenses	-984	-2,190	-2,774	-730	-640
Other operating income	267	97	14	13	6
Valuation gains/losses on investment properties	-10	2,562	3,676	-	-
Valuation gains/losses on investment properties under construction	2886	175	-	-	-
Operating profit	7,498	7,797	11,684	1,809	2,775
Financial income	17	14	47	41	2
Financial expenses	-1,100	-1,253	-1,528	-332	-489
Profit before tax	-1,083	6,558	10,203	1,518	2,288
Income tax charge	-890	-798	-759	-568	-604
Profit for the period	5,525	5,760	9,444	950	1,684
Net gains (losses) on cash flow hedges		-113	273	138	-315
Termination of interest rate swap agreement reclassified to profit or loss	-23	-	57	-	-
Recognition of initial interest rate cap costs	-	-	-43	-	-
Income tax relating to net gains (losses) on cash flow hedges	18	18	-49	-17	45
Other comprehensive income/ (expense), net of tax, that is or may be reclassified to profit or loss in subsequent periods	-5	-95	238	121	-270
Total comprehensive income for the period, net of tax	5520	5,665	9,682	1,071	1,414
Earnings per unit (basic and diluted), EUR	23.1	0.12	0.15	0.02	0.02

*In 2018, the Group adopted IFRS 15 Revenue from Contracts with Customers, effective from 1 January 2018. As a result, the comparative figures for "service charge income" and "cost of rental activities" were adjusted. The adjustment did not have an impact on the Group's equity. The impact is related to presentation changes in accordance with IFRS 15.

Source: audited consolidated financial statements of the Issuer for year 2017 and audited consolidated financial statements of BOF for years 2016-2017

Table 7: Consolidated financial position of the Issuer, EUR thousand

EUR'000	31-Dec-15	31-Dec-16	31-Dec-17	31-Mar-18
Investment properties	86,810	141,740	189,317	223,961
Investment property under construction	-	1,580	-	-
Derivative financial instruments	-	-	89	94
Other non-current assets	263	288	146	140
Total non-current assets	87,073	143,608	189,552	224,195
Trade and other receivables	840	1,269	1,568	1,720
Prepayments	81	178	108	281
Cash and cash equivalents	1,677	9,883	24,557	8,290

Total current assets	2,598	11,330	26,233	10,291
TOTAL ASSETS	89,671	154,938	215,785	234,486
Paid in capital	25,674	66,224	91,848	94,198
Own units	-	-8	-	-
Cash flow hedge reserve	-199	-294	-56	-326
Retained earnings	6,218	10,887	15,184	15,087
Total equity	31,693	76,809	106,976	108,959
Interest bearing loans and borrowings	39,586	58,981	96,497	114,225
Deferred tax liabilities	3,673	4,383	5,206	5,295
Derivative financial instruments	215	345	88	423
Other non-current liabilities	451	935	859	874
Total non-current liabilities	43,925	64,644	102,650	120,817
Interest bearing loans and borrowings	11,608	10,191	1,590	1,973
Trade and other payables	2,036	2,876	4,202	1,944
Income tax payable	112	46	14	467
Derivative financial instruments	17	-	15	-
Other current liabilities	280	372	338	326
Total current liabilities	14,053	13,485	6,159	4,710
Total liabilities	57,978	78,129	108,809	125,527
TOTAL EQUITY AND LIABILITIES	89,671	154,938	215,785	234,486

Source: audited consolidated financial statements of the Issuer for year 2017 and audited consolidated financial statements of BOF for years 2016-2017

EUR'000	2015	2016	2017	01.01.2017- 31.03.2017	01.01.2018- 31.03.2018
Operating activities					
Profit before tax	6,415	6,558	10,203	1,518	2,288
Adjustments for non-cash items:					
Value adjustment of investment properties	-	-2,562	-3,676	-	-
Value adjustment of investment properties under construction	-2886	-175	-	-	-
Gain/loss on disposal of investment property	10	-	-	-	-
Value adjustment of derivative finance instruments	18	-	-	-	-
Change in allowance for bad debts	22	17	45	3	-
Financial income	-17	-14	-47	-41	-2
Financial expenses	1,100	1,253	1,528	332	489
Working capital adjustments:					
Decrease/-increase in trade and other accounts receivables	-156	-204	-241	-55	-155
-Increase/decrease in other current assets	-82	-106	-39	-61	-47
-Decrease/increase in other non-current liabilities	120	69	-150	19	15
Increase/-decrease in trade and other accounts payable	69	-398	-100	-503	-623

-Decrease/increase in other current liabilities	407	-50	-6	10	159
Refunded/-paid income tax	-54	-103	-42	-11	-29
Net cash flow from operating activities	4,966	4,285	7,475	1,211	2,095
Investing activities					
Interest received	17	14	8	3	2
Acquisition of subsidiaries, net of cash acquired	-6,324	-20,098	-8,614	-	-181
Acquisition of investment properties		-15,454	-14,362	-14,349	-34,477
Disposal of investment properties	990	-	-	-	-
Advance payment on investment property	-	-200	-	-	-
Investment property development expenditure	-2,213	-1,660	-3,996	-491	-1,766
Capital expenditure on investment properties	-	-380	-1,163	-129	-155
Net cash flow from investing activities	-7,530	-37,778	-28,127	-14,966	-36,577
Financing activities					
Proceeds from bank loans, net of fees	4,804	8,084	40,343	14,730	25,300
Repayment of bank loans	-2,684	-4,722	-24,112	-501	-7,157
Proceeds from issue of units	3,160	40,550	25,632	-	2,350
Repurchase of units	-	-8	-	-1374	-1781
Profit distribution to unitholders	-1,302	-1,091	-5,147	-30	-51
Interest paid	-1,030	-1,114	-1,390	-312	-446
Net cash flow from financing activities	2,948	41,699	35,326	12,513	18,215
Net change in cash and cash equivalents	384	8,206	14,674	-1,242	-16,267
Cash and cash equivalents at the beginning of the year	1,293	1,677	9,883	9,883	24,557
Cash and cash equivalents at the end of the year	1,677	9,883	24,557	8,641	8,290

Source: audited consolidated financial statements of the Issuer for year 2017 and audited consolidated financial statements of BOF for years 2016-2017

Table 9: Key indicators of the Issuer

	2015	2016	2017	01.01.2017- 31.03.2017	01.01.2018- 31.03.2018
Property-related				51.05.2017	51.05.2010
Value of investment properties, EUR'000	86,810	141,740	189,317	158,756	223,961
Number of properties, period end	5	8	10	9	11
Rentable area, sqm:					
Period end	48,651	75,107	96,245	83,591	105,386
Period average ¹	44,718	58,936	83,736	77,924	102,678
Vacancy rate:					
Period end	2.0%	2.6%	2.2%	4.9%	2.7%
Period average ²	2.8%	3.2%	2.2%	3.3%	2.6%
Net initial yield ³	7.1%	6.8%	6.8%	6.9%	6.4%
Financial					
EPRA NAV per unit ^{4,5} , EUR	1.48	1.48	1.47	1.48	1.47
NAV per unit⁴, EUR	1.27	1.34	1.38	1.34	1.38
Adjusted earnings per unit ^{4,6} , EUR	0.23	0.14	0.13	0.02	0.02
Adjusted ROE ⁷	19.4%	10.8%	12.28%	1.6%	1.6%

Adjusted cash earnings ⁸ , EUR'000	3,485	4,656	6,485	1,709	2,259
Adjusted cash earnings per unit ⁴ , EUR	0.15	0.10	0.08	0.03	0.03
Adjusted cash ROE ⁹	12.2%	7.5%	6.15%	2.2%	2.1%
Dividends per unit ⁴ , EUR	0.072	0.05010	0.08411	0.02312	0.02413
Interest coverage ratio ¹⁴	4.3	4.4	5.6	5.5	5.9
LTV ¹⁵	59.0%	48.8%	51.8%	53.3%	51.9%
Weighted average number of units issued ⁴ , '000	23,915	47,351	62,271	57,262,887	78,154,221
Number of units issued at period end ⁴ , '000	25,017	57,265	77,441	77,440,638	79,157,094

Source: ratios and indicators in the table have been computed using information provided in the Issuer's and BOF's audited consolidated financial statements and internal management reports. The ratios and indicators themselves have neither been audited nor reviewed by independent auditors.

Computed as average of monthly estimates.² Computed as average of monthly estimates.³ Net initial yield = net rental income / value of investment properties. Calculated as average of monthly estimates.⁴ On 30 June 2016 the Fund merged with BOF and took over all assets and liabilities of BOF. Units of BOF were converted into units of the Fund at a ratio of 1:100 (1 unit of BOF was exchanged into 100 units of the Fund). To ensure the comparability of historical per unit figures, numbers of units prior to the Merger were recalculated by multiplying them by 100 to reflect the effect of the conversion. The recalculated numbers or units were used to compute comparable per unit figures.⁵ EPRA NAV is a measure of long term NAV, proposed by European Public Real Estate Association (EPRA) and widely used by listed European property companies. It is designed to exclude assets and liabilities that are not expected to crystallise in normal circumstances such as the fair value of financial derivatives and deferred taxes on property valuation gains. EPRA NAV = NAV per financial statements + derivative financial instruments liability net of related deferred tax asset + deferred tax liability related to investment property fair and tax value differences. ⁶ Earnings per unit for 2016 were adjusted to exclude EUR 938 thousand one-off expenses related to public offerings. No adjustments were performed for year 2015. Earnings per unit for 2017 were adjusted to exclude EUR 637 thousand one-off expenses related to public offerings. ⁷ Adjusted return on average equity (ROE) = adjusted earnings per unit / average NAV per unit; where average NAV per unit = (NAV per unit at the beginning of the period + NAV per unit at the end of the period) / 2.⁸ Adjusted cash earnings = profit before tax - valuation gains or losses on investment properties - valuation gains or losses on investment properties under construction - net gains or losses on disposals of investment properties - paid income taxes. A figure for 2016 was adjusted to exclude EUR 938 thousand one-off expenses related to public offerings. No adjustments were performed for year 2015. A figure for 2017 was adjusted to exclude EUR 637 thousand one-off expenses related to public offerings. ⁹ Adjusted cash ROE = adjusted cash earnings per unit / average NAV per unit; where average NAV per unit = (NAV per unit at the beginning of the period + NAV per unit at the end of the period) / 2. ¹⁰ Represents two quarterly dividends for 2016 profit. EUR 0.026 per unit for Q3 2016 profit, announced on 12 October 2016 and paid on 28 October 2016, and EUR 0.024 per unit for Q4 2016 profit, announced on 20 January 2017 and paid on 7 February 2017.¹¹ Represents four quarterly dividends: EUR 0.023 per unit for Q1 2017 profit, announced on 28 April 2017 and paid on 18 May 2017, EUR 0.018 per unit for Q2 2017 profit, announced on 4 August 2017 and paid on 24 August 2017, EUR 0.02 per unit for Q3 2017 profit, announced on 31 October 2017 and paid on 17 November 2017, and EUR 0.023 per unit for Q4 2017 profit, announced on 31 January 2018 and paid on 19 February 2018.¹² Interest coverage ratio = (operating profit - valuation gains or losses on investment properties - net gains or losses on disposals of investment properties) / interest on bank loans. ¹³ Loan-to-value (LTV) = total interest bearing loans and borrowings / value of investment properties.

7.2. GENERAL INFORMATION

Regulatory Status of the Issuer

The Issuer is a closed-ended contractual investment fund registered in Estonia and acting in accordance with the Estonian Investment Funds Act ("IFA"). A contractual fund is not a legal person, whereas it is the money collected through the issue of units and other assets acquired through the investment of such money, which is owned jointly by the unit-holders. A unit represents the unit-holder's share in the assets of a fund.

The Issuer is a real estate fund investing primarily in real estate, portfolios of real estate, and/or real estate companies. Northern Horizon Capital AS, registry code 11025345, is acting as the management company of the Issuer. Further information on the Management Company is set out in section 10.2 "The Management Company".

Fund Rules were registered with Estonian Financial Supervision Authority on 23 May 2016. The Issuer and the Management Company are regulated and supervised by Estonian Financial Supervisory Authority. The Issuer and the Management Company operate under the laws of Estonia and any disputes regarding rights and obligations under the Fund Rules and regarding the operations of the Management Company thereunder shall be resolved in the courts of Estonia. The Fund Rules are enclosed to the Listing Prospectus as Appendix A.

The Issuer is established without specified term.

The Issuer is a public fund. Units of the Issuer are made available to the public in accordance with the Fund Rules and applicable laws. Units of the Issuer are listed on Nasdaq Tallinn and secondary listed on Nasdaq Stockholm.

A typical investor of the Issuer is either an institutional or a retail investor seeking to have a medium or long term indirect exposure to commercial real estate property. Investors should be ready to accept investment risk generally inherent to real estate markets. Provided that Issuer's investments are made with a long term perspective with a view to gain both from the increase of the property value over economic cycles and through continuous cash flow generation, also investors are expected to invest with a long term view. Furthermore, investors who expect regular distributions out of cash flows (e.g. dividends, interests) should consider an investment

in the Issuer. Any investor, who has had no or very little experience in investing in real estate funds or directly in commercial real estate property, should consult their professional adviser in order to learn about the characteristics and risks associated with such investments.

History and developments

On 30 June 2016, the Management Company completed the merger of the Fund with BOF. BOF was a closed-ended contractual investment fund under the management of the Management Company. As a result of the Merger, the Fund received all assets of BOF and BOF unit-holders became Unit-holders of the Fund. Therefore, history of BOF is also history of the Fund.

In December 2010, BOF closed its first capital raising that amounted to EUR 5.5m. The investment preposition of BOF was to take advantage of a potential post-crisis recovery in Baltic property markets.

BOF made its first investment in July 2011 when Lincona office complex in Tallinn was acquired for EUR 15.4m. As Lincona was generating strong cash flows, in July 2012 BOF distributed its first dividend to unitholders which represented 3.0% yield on invested equity. At the beginning of 2013, BOF significantly expanded its property portfolio by acquiring SKY Supermarket, a neighborhood shopping center in Riga, for EUR 4.5m in January 2013 and Coca Cola Plaza, a cinema complex in Tallinn, for EUR 11.9m in March 2013. Thanks to these acquisitions the value of property portfolio increased from EUR 15.3m at the end of 2012 to EUR 33.1m at the end of 2013 while NLA expanded from 11,356 sqm to 23,270 sqm. A larger size of the portfolio enabled the fund to achieve greater cost efficiencies. Dividend implying 7.0% yield on invested equity were declared for year 2013.

In July 2013, BOF signed a share purchase agreement starting the acquisition process of Domus Pro. It was a 7,500 sqm NLA neighborhood shopping center development project with an optional 3,700 sqm expansion in the second stage. Forward financing of EUR 2.0m was provided to the project's developer after which the construction of the first stage started. Domus Pro opened its doors in the beginning of 2014. The acquisition was finalized in May 2014 for EUR 12.1m adding the first Lithuanian holding to BOF's property portfolio. At the end of 2014, the portfolio reached a fair value of EUR 46.2m and total rentable space of 30,833 sqm. For year 2014, the fund announced dividend representing 5.0% yield on invested equity.

Construction of the second stage (3,700 sqm) of Domus Pro was initiated in March 2015. All of the new space was fully pre-let to two tenants, a home improvement shop and a fitness club. The first part of the expansion was commissioned in December 2015 and the second in May 2016.

In March 2015, BOF acquired the 5th property in its portfolio – Europa shopping mall in Vilnius CBD for EUR 35.8m. With 16,856 sqm of NLA it is markedly larger than previously acquired buildings. Also in March 2015, BOF completed the disposal of Babycenter, a standalone building of 674 sqm acquired together with Lincona office complex in 2011. It was sold for EUR 1.0m. On 31 December 2015 the value for BOF's portfolio amounted to EUR 86.8m and NLA reached 48,651 sqm. For year 2015, a dividend constituting a 7.0% yield on invested equity was declared.

In June 2016, the Fund successfully completed an initial public offering raising EUR 21.0m of new equity. On 6 July 2016, its Units started trading on Nasdaq Tallinn. Using the proceeds raised in the initial public offering, the Fund acquired G4S Headquarters in Tallinn in July 2016 for EUR 15.5m at a 7.5% yield and Upmalas Biroji in Riga in August 2016 for EUR 23.6m at a 7% yield. In November 2016 the Fund carried out a secondary public offering attracting EUR 19.6m of new equity. On 23 December 2016 the Fund Units were dually listed on Nasdaq Stockholm. In December 2016, a portion of the proceeds from the secondary public offering were used to acquire Piirita in Tallinn for EUR 12.2m at a 7.4% yield. Before the end of 2016, construction of Domus Pro's 3rd stage, a 6-story expansion with 4,380 sqm of NLA, began. The Fund ended year 2016 with a property portfolio of 8 buildings worth EUR 141.7m in fair value and amounting to 75.1 thousand sqm of rentable area.

In March 2017, proceeds from November 2016 public offering were invested in the second property – Duetto I in Vilnius was purchased for EUR 14.6m at a 7.2% yield. During two additional secondary public offerings in June and November 2017, the Fund raised EUR 9.4m and 16.3m of additional equity. In December 2017, the Fund completed the acquisition of Vainodes I office building and the neighbouring land plot located at Telts 1, both in Riga, Latvia. The total purchase price for the properties was EUR 21.3 million corresponding to an approximate acquisition yield of 7%. As of 31 December 2017, the Fund's property portfolio consisting of 10 assets had a fair value of EUR 189.3m and rentable area of 96.2 thousand sqm.

7.3. INVESTMENT OBJECTIVE AND POLICY

The objective of the Issuer is to combine attractive income yields with medium to long-term value appreciation by identifying and investing primarily in real estate, portfolios of real estate, and/or real estate companies and successfully exiting from these investments. The objective of the Issuer is to provide its unit-holders with consistent and above average risk-adjusted returns by acquiring high quality cash flow generating commercial properties with the potential for adding value through active management, thereby creating a stable income stream of high yielding current income combined with capital gains.

The focus of the Issuer is to invest, directly or indirectly, in real estate located in Estonia, Latvia, and Lithuania, with a particular focus on the capitals - Tallinn, Riga, and Vilnius - and a preference for city centres within or near the central business districts. The Issuer seeks to become the largest commercial property owner in the Baltics. In the longer term it targets to reach a property portfolio size of EUR 1,000m and NAV of EUR 500m in order to maximize unitholder returns through cost efficiencies, increase negotiation power with tenants and sellers of properties and ensure high liquidity of its Units.

The investment strategy of the Issuer aims to take advantage of higher property yields in the Baltics. According to Colliers, prime yields for office and retail properties in the Baltic capitals stood at 6.25-6.5% at the end of 2017 (for more information see section 9.2 "Property Markets"). They exceeded yields in Nordic capitals by approximately 2.75% and Warsaw and Prague by approximately 1%. Attractive property yields enable the Issuer to generate substantial cash returns, which are paid out to unitholders as dividends, and also offer a potential for capital appreciation due to possible compression in the Baltic yields. Dividends are targeted to yield 7-9% of invested equity per annum, payable quarterly (see section 7.13 "Dividends and Dividend Policy").

The focus on the Baltic commercial real estate is also based on positive leasing trends: low vacancy (approximately 6% for offices and 2% for retail at the end of 2017, Colliers), gradually growing rent rates and a significant and still increasing presence of large international tenants. In addition, rising activity in Baltic property transaction market leads to greater availability of potential acquisition targets which is important for the implementation of the Issuer's investment strategy. The turnover of property transactions, aggregated for all three Baltic countries, remained high at EUR 925m in 2017, but somewhat lower than EUR 1.2bn in 2016.

The Issuer's geographical focus on the Baltics is supported by the stable macroeconomic situation in the region. All three Baltic countries are members of the EU and have euro as a national currency. Their economies have been growing at a higher pace than the EU average. Over the period from 2006 to 2017, annual real GDP growth averaged 2.7% in Lithuania, 2.0% in Latvia and 2.1% in Estonia. In contrast, the overall EU's GDP expanded by only 1.2% real per annum over the same period. The EC forecasts economic growth in the Baltics to continue outperforming the EU average (see section 9.1 "Macroeconomic Overview"). Furthermore, government debt and private debt levels of the Baltic countries are among the lowest in the EU. Whereas the overall EU had a gross government debt to GDP ratio of 82% at the end of 2017, Estonia's government debt amounted to only 9% of GDP (the lowest in the EU), Latvia's 40% (the 8th lowest) and Lithuania's 40% (the 7th lowest).

Up to 100% of the assets of the Issuer may be invested in real estate and securities related to real estate. The Issuer may invest in all types of real estate properties, including retail, office and logistics properties. Up to 20% of the Issuer's gross asset value may be invested in other types of properties, such as forward funding development projects and undeveloped land plots. Properties may also include real estate properties experiencing financial or economic distress.

The investments in real estate property are made either directly by acquiring title to the property or indirectly through holding shares in investment vehicles (e.g. special purpose vehicles, joint ventures) that hold title to the property. The Management Company holds investments through a separate investment vehicle for each investment that is made indirectly and aims to hold 100% shares in respective SPV.

The Management Company has, on account of the Issuer, the right to guarantee an issue of securities, provide surety, take a loan, issue debt securities, enter into repurchase or reverse repurchase agreements, and conclude other securities borrowing transactions. Subject to the discretion of the Management Company, the Issuer aims to leverage its assets and targets a debt level of 50% of the value of its assets. At no point in time may the Issuer's leverage exceed 65% of the value of its assets. Loans may be taken for periods of up to 30 years.

In investing in cash-flow-generating properties, the focus of the Management Company is on properties which hold long-term tenants and have opportunities for active asset management. The Management Company seeks to build and maintain a diversified portfolio of properties across cities, segments and tenants.

Investment objective and policy of the Issuer may only be amended by amending the Fund Rules under the resolution of the General Meeting. See section 7.6 "Governance Structure of the Issuer – General Meeting".

Although the objective of the Issuer is to generate positive returns to the Unit-holders, the profitability of the Issuer and positive returns for the Unit-holders are not guaranteed.

7.4. INVESTMENT RESTRICTIONS

General

The Issuer is a real estate investment fund and the Management Company aims to have adequate flexibility to pursue the investment opportunities available in the market. In addition to the limitations deriving from the investment objectives and policy of the Issuer, the IFA and the Fund Rules stipulate restrictions for investing the Issuer's assets.

In general, the weighting of each asset class, type of issuer, region and sector in the assets of the Issuer shall be determined in the course of the everyday management of the Issuer in line with the investment objectives, policy and restrictions. As the purpose of the Issuer is to invest in real estate property the acquisition process of which may be time-consuming, and provided further that new capital is raised to the Issuer via public or targeted offers of the Units, the Management Company aims to invest any new capital raised to the Issuer within a reasonable time period after the new capital is paid in. During that period of time the Issuer may not be in line with the investment restrictions. For example, the requirement to invest at least 80% of the assets in real estate property may not be met immediately after new capital has been raised by the Issuer until the property investment is made. The Management Company aims to raise new capital only when it has identified specific target investments and has achieved reasonable certainty in acquiring the property or properties.

Risk diversification requirements provided for in the Fund Rules may be temporarily exceeded for reasons outside the control of the Management Company. Exercising a right of pre-emption to acquire securities, a bonus issue, a change in the market value of securities and other such reasons are deemed to be reasons outside the control of the Management Company if the objective of the transactions performed on account of the Issuer is to observe the aforementioned requirements, taking into account the interests of the Unit-holders.

In general, in the event of breach of the investment restrictions stipulated in the IFA or in the Fund Rules that have occurred due to reasons outside the control of the Management Company, the Management Company will immediately take action to cure the situation in line with the Fund Rules. The Management Company shall inform investors of any material breach of the investment restrictions and of any actions taken to cure the breach via stock exchange release or by respective notice disclosed on the Website if the Units are not listed on a stock exchange.

Restrictions on Property Investments

In accordance with the IFA and the Fund Rules, at least 80% of the Issuer's assets shall be invested in real estate and securities relating to real estate in accordance with the investment objectives and policy of the Issuer. The following are securities relating to real estate:

- the units or shares of a fund which is deemed to be a real estate fund according to the legislation of Estonia or other states;
- the shares of special purpose vehicles whose main activity is direct or indirect (through subsidiaries) investment in real estate or management of real estate;
- derivative instruments the underlying assets of which are securities specified in above.

Securities of investment vehicles (including but not limited to joint ventures, SPVs, other real estate funds) in which the Issuer may invest may be registered in any jurisdiction provided that the investment strategy of those investment vehicles is not in conflict with the investment policy and restrictions of the Issuer. Shares of SPVs may be registered in other countries than Estonia, Latvia or Lithuania only with prior approval by the Depositary.

The Issuer shall meet the following risk diversification requirements:

- up to 50% of the gross asset value of the Issuer may be invested in any single real estate property, or in any single real estate fund;
- the annual rental income from one single tenant shall not form more than 30% of the total annual net rental income of the Issuer.

For more detailed information on the property investments of the Issuer, the valuation of the assets and the costs relating to the acquisition and holding of such property see the following sections of this Listing Prospectus – 7.7 "Fees and Expenses", 7.9 "Asset Portfolio", 10.7 "Appraiser".

Restrictions on Other Types of Assets

Up to 20% of the Issuer's assets may be invested in the following types of assets:

- deposits with credit institutions;
- shares and other similar tradable rights;
- bonds, convertible bonds and other tradable debt obligations issued;
- subscription rights and other tradable rights granting the right to acquire shares or bonds or similar tradable rights;
- money market instruments;
- tradable depositary receipts;
- derivative instruments.

Transactions with Derivative Instruments

Transactions with derivative instruments may be performed on account of the Issuer provided that the requirements set forth in legislation, the internal rules of the Management Company for transactions with derivative instruments, and the Fund Rules are met.

The assets of the Issuer may be invested in derivative instruments only for the purpose of hedging the property loan risks. An agreement, which includes a right or an obligation of the Issuer to acquire, swap, or sell real estate, such as forward financing or commitment arrangements, shall not be considered to be a derivative instrument.

Other Restrictions

The Issuer may not invest in assets that to a significant degree are used for gambling, pornographic or tobacco producing activities. The Issuer shall be considered as having invested into assets that to a significant degree are used for the above activities if the net rental income for the space (square meters) used for the above activities would exceed 10% of the total net rental income of that asset. The Issuer shall not solicit new tenants proposing to use the assets for the above activities.

7.5. UNITS AND RIGHTS OF THE UNITHOLDERS

General Information on the Units

The Management Company has the right to issue Units on behalf of the Issuer in order to raise capital for investments. Units are issued and held in the registered and book-entry form and no certificates are issued. The Units are registered with the Estonian Register of Securities, with ISIN EE3500110244. Units traded on Nasdaq Stockholm are also held by Euroclear Sweden.

As at the date of this Listing Prospectus, the Issuer has 79,157,094 Units. The Units have no nominal value.

Units are issued, and the net asset value per Unit is expressed, in euros.

The Issuer has one class of Units and all Units rank *pari passu* without preference or priority among themselves. A Unit represents the unit-holder's share in the assets of the Issuer. A Unit-holder cannot request that the common ownership of the Issuer be terminated or that the Unit-holder's share be separated from the Issuer's assets.

A Unit is divisible. The fractions of Units that emerge from dividing Units are rounded to three decimal points. The following rules are applied for rounding: numbers NNN.NNN0 until NNN.NNN4 are rounded down to NNN.NNN and numbers NNN.NNN5 to NNN.NNN9 are rounded up to NNN.NN(N+1). However, trading in Units on any trading venue where the Units are admitted to trading may occur only in whole number of Units, unless fractions of Units can be traded under the rules of the trading venue. The Management Company aims to issue new Units in a way that an investor can subscribe only for a whole number of Units without fractions, unless otherwise specified in the terms and conditions of the specific issue of Units.

Units are freely transferable and can be freely pledged or otherwise encumbered by a Unit-holder subject to the rules of respective marketplace where the Units are admitted to trading, and also subject to the rules of the Registrar and respective securities account provider of a Unit-holder.

The exchange of Units with fund units of other funds managed by the Management Company is not allowed.

Unit-holders

According to the Register as maintained by the Registrar, at the date of this Listing Prospectus there are approximately 930 unitholders. However, the number of ultimate unit-holders (including nominee registered Units) are considered to be more than 4,000. The largest Unit-holder of the Issuer is Nordea Bank AB (Publ)/ Euroclear Sweden Non-Treaty Clients holding 43,67% of the total number of Units. As the Issuer has one class of Units, there are no differences in voting rights attached to units.

According to the Estonian law, Unit-holders are not subject to notification requirements of their holdings or of the voting rights arising from the Units.

Issue, Redemption and Purchase of Units

Units are not available for subscription at all times. In order to raise new capital to the Issuer, the Management Company may issue new Units through a public offering or a private placement. Units are issued and offered only during specific times determined by the Management Company. Investors and unit-holders may acquire Units through trading on the securities market where the Units have been admitted to trading, or otherwise from other unit-holders.

The issue of new Units may be determined by:

- the General Meeting, or
- the Management Company, if it has received approval from the Supervisory Board and if new Units will be issued at the most recent NAV.

New Units shall be issued in accordance with the Fund Rules and applicable laws and regulations and the terms and conditions of the specific issue. The terms and conditions of the offering are determined by the Management Company. In order to acquire Units, an investor must subscribe for the Units and pay the full subscription price. By submitting the subscription order an investor agrees to the Fund Rules and to the terms and conditions of the specific issue of Units, and undertakes to adhere thereto.

The Units are not redeemable at the request of the Unit-holder. The Units are redeemed upon liquidation of the Issuer. In accordance with regulations or precepts or orders by competent authorities or courts, the Management Company may be obliged to redeem Units. For example, if a Unit-holder is acting in violation of applicable laws and regulations.

In accordance with the Fund Rules, the Management Company is entitled to purchase Units on account of the Issuer, provided that:

- such transactions are, or the purchase plan is, approved by the General Meeting. After the Units have been admitted to trading, the Management Company has the right to decide the purchase of the Units on account of the Issuer within 1 month for the purposes of stabilisation in accordance with European Commission Delegated Regulation (EC) No 2016/1052 of 8 March 2016 supplementing Regulation (EU) No 596/2014 of the European Parliament and of the Council with regard to regulatory technical standards for the conditions applicable to buy-back programmes and stabilisation measures;
- the aggregate number of Units bought back and held by the Issuer shall not exceed 10% of the total number of Units at any time;
- Units held by the Issuer shall not grant any unit-holder rights to the Issuer or to the Management Company;
- any purchase shall be executed in accordance with applicable legislation and with the rules of the trading venue; and
- the Management Company shall either cancel or sell the Units within 3 months after the purchase.

On 19th May 2018 annual general meeting of Issuer's unitholders approved the establishment of the buy-back program. In that regard, the Issuer has concluded an agreement with SEB Pank AS (Broker) according to which the Broker will to carry out the buy-back program on behalf of the Fund. The Broker will carry out the buy-back according to the regulations and within the framework of the buy-back program, and will make its trading decisions independently of, and without influence of the Fund with regard to the timing, size or price of the particular purchases. The duration of the buy-back program will be until 19th June 2019 and the Issuer may acquire up to 5 million units for up to EUR 5 million in the course of the program. The purpose of the buy-back program is to acquire Issuer's units from the open market as long as the Issuer's units trade at a discount to its most recent NAV. Management Company shall cancel the units acquired during the program within 3 months. The buy-back will be carried out via Nasdaq Tallinn stock exchange.

Rights of the Unit-holders

The rights and obligations attached to a Unit with respect to a unit-holder shall enter into force upon acquisition of a Unit and shall terminate upon disposal or redemption of a Unit. Each unit-holder is deemed to have agreed to the Fund Rules by subscribing for new Units or upon the Units have been credited to the securities account of the Unit-holder as a result of a trade with a third person.

In accordance with the Fund Rules, a Unit-holder has the following rights deriving from the Units:

- to purchase, sell, pledge or otherwise dispose of the Units;
- to own the share of the Issuer's assets corresponding to the number of Units owned by the Unit-holder;
- to receive, when payments are made, pursuant to the Fund Rules, the share of the cash flows of the Issuer proportional to the number of Units owned by the Unit-holder;
- to receive, pursuant to the Fund Rules, the share of the assets remaining upon liquidation of the Issuer proportional to the number of Units owned by the Unit-holder;
- to convene a General Meeting of Unit-holders in accordance with the Fund Rules and the law;
- to participate and vote in the General Meeting pursuant to the number of votes;
- to propose Supervisory Board member candidates for election in the General Meeting;
- to request that the Registrar issue a certificate or an extract from the Register concerning the Units owned by the Unitholder;
- to demand that the Management Company compensate for any damage caused by a breach of its obligations;
- to access, at the registered address of the Management Company, the documents and information specified in the Fund Rules and receive, upon respective request, copies of any of the documents specified in the Fund Rules without charge;
- to exercise other rights and take other action as prescribed by law or the Fund Rules.

A Unit-holder must exercise the rights attached to the Units in good faith and in accordance with legislation and the Fund Rules. The objective of exercising the rights of a Unit-holder may not be causing damage to other Unit-holders, the Issuer, the Management Company, the Depositary or third persons.

A Unit-holder is not personally liable for the obligations of the Issuer, assumed by the Management Company on account of the Issuer, or for obligations the performance of which the Management Company has the right to demand from the Issuer pursuant to the Fund Rules. The liability of the Unit-holder for performance of such obligations is limited to the Unit-holder's share in the assets of the Issuer.

Register of the Units

Units shall be issued and registered in the Unit-holder's securities account at the Register on the payment date specified in the terms and conditions of respective issue. Units traded on Nasdaq Stockholm are also held by Euroclear Sweden. Such Units will be registered in the Unit-holder's securities account or a custodian account.

A Unit is deemed issued upon registration thereof with the Register and a Unit is deemed redeemed upon cancellation thereof with the Register. Units acquired by an investor shall be registered in the investor's or in a nominee holder's, acting on the account of the investor, registry account in the Register.

The register of the Units is maintained by the Registrar. See section 10.5 "The Registrar".

7.6. GOVERNANCE STRUCTURE OF THE ISSUER

In accordance with the Fund Rules and the IFA, the governance of the Issuer is divided among the Management Company, the General Meeting of Unit-holders and the Supervisory Board. The governance of the Issuer is based on the Fund Rules and the IFA and its' governance structure is different from a regular company. As the Issuer is not a legal person, it is not subject to the corporate governance regime applicable to companies.

The Management Company and the Fund Manager

The Management Company is responsible for the everyday management of the Issuer, including investment activities.

For more detailed description of the Management Company, its responsibilities and the Fund Manager, see section 10.2 "The Management Company".

The General Meeting of Unit-holders

Responsibility

In accordance with the Fund Rules, the General Meeting is entitled to resolve the following matters:

- issue new Units;
- amend the procedure for the making of distributions to Unit-holders;
- approve and recall the members of the Supervisory Board and determine the remuneration of the members;
- change the Management Company at the initiative of the Unit-holders;
- liquidate the Issuer;
- amend the procedure for the redemption of Units;
- increase the Management fee and Depositary fee and other fees and charges payable on account of the Issuer;
- decide on the merger and transformation of the Issuer unless otherwise provided by the IFA;
- amend the fundamental principles of the investment policy of the Issuer;
- establish a term for the Issuer and amending the term, if established;
- amend the Fund Rules;
- purchase of Units on account of the Issuer.

In accordance with IFA, new Units of the Issuer may be issued with a price different than latest NAV only upon conditions approved by the General Meeting of Unit-holders.

Convening the meeting

The Management Company shall convene the General Meeting at least once a year, after the Management Company has approved the annual report of the Issuer. In addition to the annual meeting, the Management Company shall convene the General Meeting as

often as there is a need. The Management Company shall convene the General Meeting within 6 months after the Units have been de-listed and the Management Company has not succeeded in having the Units re-admitted to trading.

The EFSA or Unit-holders whose Units represent at least 1/10 of the votes are entitled to request the Management Company to convene the General Meeting and to propose issues to be included in the agenda of the General Meeting. If the Management Company does not convene the General Meeting within one month after receipt of a request, the EFSA or Unit-holders have the right to convene the General Meeting themselves.

Notice of the General Meeting shall be published at least three weeks in advance. A notice convening a General Meeting is published on the Website and via a stock exchange release. At the same time as the publication of a notice, if the IFA so stipulates, it also shall be published in at least one of the daily national (Estonian) newspapers.

Participation and voting in the meeting

Only a Unit-holder, who is a registered unit-holder in the Register, or a representative of the Unit-holder, who has been granted an authorisation document in writing, may participate in a General Meeting. The participation of a representative shall not deprive the Unit-holder of the right to participate in the General Meeting. To participate in a General Meeting, a Unit-holder is required to have Units registered in its name in the Register as at ten days before the date of the General Meeting.

A list of the Unit-holders participating in a General Meeting including the names of the Unit-holders, the number of votes attached to their Units, and the names of the representatives of the Unit-holders, is prepared at the General Meeting. The list shall be signed by the chair of the General Meeting, the secretary of the meeting, and each Unit-holder or his or her representative participating in the General Meeting. The authorisation documents of representatives shall be appended to the minutes of the General Meeting.

At the General Meeting, Unit-holders may adopt resolutions if more than 1/2 of the votes represented by the Units are present. If there are less than, or equal to, 1/2 of votes represented at the General Meeting, the Management Company may, within three weeks but not earlier than after seven days, convene another General Meeting with the same agenda. The new General Meeting is permitted to adopt resolutions regardless of the number of votes represented at the meeting, unless a higher quorum is required under the Fund Rules.

Each Unit shall carry one vote in the General Meeting.

A resolution of the General Meeting shall be adopted if more than 1/2 of the votes represented at the General Meeting are in favour, unless greater majority requirement is prescribed in the Fund Rules or IFA.

Pursuant to IFA, more than 2/3 of the votes represented by Units at the meeting shall be required to adopt a resolution regarding issue of new Units with a price different than the latest NAV.

More than 3/4 of the votes represented by the Units shall be present and more than 4/5 of the votes represented at the General Meeting shall vote in favour to adopt resolutions in matters related to:

- amending the procedure for the making of distributions to Unit-holders;
- liquidation of the Issuer;
- amending the procedure for the redemption of Units;
- deciding on the merger and transformation of the Issuer unless otherwise provided by the IFA;
- deciding to amend the fundamental principles of the investment policy of the Issuer;
- establish a term for the Issuer and amending the term, if established
- amending the Fund Rules.

More than 3/4 of the votes represented by the Units shall be present and more than 4/5 of the votes represented at the General Meeting, excluding votes represented by the Management Company and its related parties, and also excluding votes represented by any Unit-holder holding, directly or indirectly via its related persons, more than 50% of all Units, shall vote in favour to adopt a resolution regarding the change of the Management Company at the initiative of the Unit-holder(s).

In addition, a resolution on amending the procedure for the redemption of Units may only be taken together with a resolution on liquidation of the Issuer.

The Management Company and its related parties who hold Units and are participating in the General Meeting shall abstain from voting in all issues where there is a potential conflict of interest between the Issuer and the Management Company, including but not limited to voting on raising the management fee.

The Supervisory Board

Responsibility

The Supervisory Board acts solely in the advisory capacity and the Management Company shall remain responsible for making the decisions in connection with the fund management. It is the responsibility of the Supervisory Board to consult the Management Company on, and the Management Company shall address to the Supervisory Board, the following matters:

- the approval of an appraiser for the valuation of real estate in the Issuer to be appointed by the Management Company;
- the approval of an auditor of the Issuer to be appointed by the supervisory council of the Management Company;
- the approval of the depositary bank of the Issuer to be chosen by the Management Company;
- the approval of the issue of new Units under the Fund Rules;
- any issues that may involve conflicts of interest related to the Issuer;
- any other issues in accordance with the Fund Rules.

The Supervisory Board members fulfill the abovementioned consultation responsibilities collectively.

Supervisory Board members are entitled to remuneration for their service in the amount determined by the General Meeting. As of the date of this Listing Prospectus, the chairman of the Supervisory Board is entitled to an annual remuneration of EUR 16,000 and a regular member is entitled to an annual remuneration of EUR 11,000. On the basis of the agreements concluded with each Supervisory Board member, Supervisory Board members are not entitled to any benefits from the Issuer or the Management Company upon termination of their position.

Composition and Term

In accordance with the Fund Rules, members of the Supervisory Board are appointed by the General Meeting. The Supervisory Board shall consist of three to five members. The following principles shall be followed when appointing the Supervisory Board members:

- a member shall have recognized experience in the real estate market(s) in Estonia, Latvia, or Lithuania, an impeccable business reputation, and an appropriate education;
- only one of the members may be related to the Management Company, i.e. the person is a member of the Management Board or Supervisory Council or shareholder of the Management Company or of any other company belonging to the same consolidation group with the Management Company, or is otherwise related to or appointed by the Management Company;
- at least one of the members should represent Unit-holders who are not related to the Management Company and are not
 related to the ten largest Unit-holders in terms of Units held as of ten days before the date of the General Meeting, or be
 an independent member not related to any Unit-holder.

The members of the Supervisory Board shall be appointed for a period of at least two years.

At the date of the Listing Prospectus, the members of the Supervisory Board are:

Name	Born	Affiliation	Professional experience	Date of Appointment	Expiration of term of office
Andris Kraujins	1963	Independent	Several years of investment and real estate management experience in the Baltics	2 June 2016	unspecified term
Per Møller	1967	Independent	Several years of experience in audit services, asset management and real estate investments in the Nordics and the Baltics	2 June 2016	unspecified term
Raivo Vare	1958	Independent	Several years of experience in financial, transit and logistics and real estate sectors in the Baltics Several years of experience in	2 June 2016	unspecified term
David Bergendahl	1962	Independent	company management and real estate investments in the Nordics and in Russia	11 November 2016	11 November 2018

Name	Former positions	Current positions
Andris Kraujins	BOF, Member of the Investment Committee Cerfs SIA, Member of Board	AKCI SIA, Member of Board, founder MAK AUTO SIA, Member of Board, founder Sievietes veselības centrs SIA, Chairman of board, founder
Per Møller	Dansk Farm Management A/S, Chairman of the Board Ernst & Young, Denmark, CEO Ernst & Young, Baltic's, Managing Partner Baltic Assist UAB, founder Infotrust P/S, Member of the Supervisory Board Business Angel Copenhagen, Member of the Board	Altechna UAB, CEO Blue Lime Labs UAB, founder VoiceBoxer ApS, Chairman of the Supervisory Board Volt ApS, Chairman of the Supervisory Board Flextown ApS, Member of the Supervisory Board Circle Venture Capital UAB, Founder & CEO Opeepl ApS, Chairman of the Supervisory Board
Raivo Vare	AS Eesti Raudtee, Chairman of the Supervisory Board AS SmartCap, Chairman of the Supervisory Board OÜ RVVE Group, Member of the Supervisory Board A/S Trigon Agri, Member of the Board of Directors President's Academic Advisory Board, Member Estonian Cooperation Assembly, Member of the Supervisory Board Estonian Business School, Member of the Advisory Council	Live Nature OÜ, Partner, Member of the Management Board AS Sthenos Grupp, Partner, Chairman of the Supervisory Board 3D Technologies R&D AS, Member of the Supervisory Board Trigon Dairy Farming Estonia AS, Member of the Supervisory Board AS Smart City Group, Member of the Supervisory Board AS Mainor Ülemiste, Member of the Supervisory Board Opiku Majad OÜ, Member of the Supervisory
David Bergendahl	Chairman of Hammarplast A/S Chairman of Hammarplast a/s Chairman of Sarvis OY Chairman of Gosta Widen AB Geveko AB Chief Executive Officer of Pergamon International AB	Board Chief Executive Officer of Hammarplast AB Chairman of Hammarplast Medical AB Torslanda Property Investment AB (publ), Member of the Board Link Prop Investment AB (publ), Member of the Board

The following table sets out current and past directorships held by the Supervisory Board members over the past five years:

Current positions

Former positions

Namo

Andris Kraujins. Mr. Kraujins, born 1963, is the member of the Supervisory Board of the Issuer. During the last ten years, Mr. Kraujins has acted as a private investor investing into different projects in health care, food processing, financial and hi-tech sectors. He graduated from Riga Technical University, Faculty of Automation and Computing Technique in 1986. In 1991, Mr. Kraujins graduated from Institute of International Relations at the University of Latvia.

Per Møller. Mr. Møller, born 1967, is the member of the Supervisory Board of the Issuer. Per Møller is active in providing funding to start-up companies and also in offering his management expertise to entrepreneurs and executives. He has long-standing experience at Ernst & Young, Denmark, in transaction advisory, restructuring and reorganization as well as assurance/audit with companies in Denmark and the Baltics. Prior to joining Ernst & Young, Mr. Møller acted as the Managing Partner in Arthur Andresen & Co, Baltics. He graduated from Baltic Management Institute, International Executive MBA, in 2000 and from Copenhagen Business School, M.Sc. in Business Economics and Auditing, in 1991.

Raivo Vare. Mr. Vare, born 1958, is the member of the Supervisory Board of the Issuer. Raivo Vare is a well-recognised expert in the areas of infrastructure, logistics and corporate strategy. He has been in many managerial positions both in private and listed companies. Mr. Vare graduated from Law Faculty of University of Tartu (summa cum laude) in 1980, and from the Executive MBA programme of Estonian Business School (cum laude) in 2003.

David Bergendahl. Mr Bergendahl, born 1962, is the member of the Supervisory Board of the Issuer. David Bergendahl graduated from Göteborgs universitet in 1988 receiving a Bachelor's degree in Economics. Mr Bergendahl is a co-owner and Chief Executive Officer of Hammarplast AB and is a board member in two public real estate investment companies in Sweden.

The Management Company is not aware of any compulsory liquidations of companies in which any of the members of the Supervisory Board has acted as a member of the administrative, management or supervisory body or as a senior manager. The Management Company is not aware of any convictions in relation to fraudulent offences, bankruptcies, receiverships or any official public incrimination and/or sanctions with respect to the members of its Supervisory Board. The Management Company is not aware of any potential conflicts of interest between the duties of the members of its Supervisory Board and their private interests or other duties.

David Bergendahl holds at the date of this Listing Prospectus 501,808 Units of the Issuer.

Meetings of the Supervisory Board

A meeting of the Supervisory Board shall be convened by the Management Company at least once in a quarter. Each member of the Supervisory Board and the Fund Manager(s) has the right to convene a meeting. The Supervisory Board has the right to pass decisions without convening a meeting in case all the Supervisory Board members agree not to convene a meeting.

The Supervisory Board is entitled to pass decisions if more than half of the members take part in the meeting. A decision of the Supervisory Board shall be adopted if more than half of the members present at the meeting vote in favour of the decision. In case the Supervisory Board adopts decisions without convening a meeting a decision shall be adopted if more than half of the members vote in favour of the decision.

Board Practices in the Management of SPVs

In order to make indirect investments in real estate property, the Management Company shall establish a special purpose entity separately for each investment. The Issuer owns SPVs that have been established in the form of private limited companies in accordance with local company law (i.e. *osaühing (OÜ)* in Estonia, *sabiedrība ar ierobežotu atbildību (SIA)* in Latvia, and *uždaroji akcinė bendrovė (UAB)* in Lithuania). For more details on the SPVs, see section 7.9 "Asset Portfolio".

The Management Boards of the SPVs are usually composed of two to three members, appointed by the Management Company. Management Board of the SPVs can include a representative from the Issuer's property management service provider. See further in section 10.8 "Property Management Service". The everyday management of a SPV and the property will usually be the responsibility of one of the board members or the general director, if appointed. However, in order to ensure adequate risk management and informed decision-making, a Management Board member or the general director of a SPV may represent the SPV only together with another board member.

The Management Board members shall not be paid any remuneration, unless it is mandatory under local legislation. If the remuneration is mandatory under local legislation, a minimum salary under the law shall be paid. There are no, and is not expected to be, benefits foreseen in the service contracts with the Management Board members upon termination of employment or service.

7.7. FEES AND EXPENSES

In accordance with the Fund Rules, a Management fee, a Performance fee, a Depositary fee and certain expenses are paid on the account of the Issuer. In addition, a fee for the services of Depositary is paid on the account of the Issuer. The total amount of fees and other expenses paid out of the Issuer (including out of SPVs) shall not exceed 30% of the NAV of the Issuer per calendar year. Only the expenses specified in the Fund Rules can be paid on the account of the Issuer.

Management fee and Performance fee shall be calculated by the Management Company and paid in euros in accordance with respective invoice issued by the Management Company. The Depositary fee is calculated by the Depositary and paid in euros in accordance with respective invoice issued by the Depositary. Expenses are paid in currencies in which respective invoice has been issued. Fees and expenses are paid out of the Issuer or directly by the SPVs in relation to which such fees or expenses have occurred to the extent that is allowed under applicable legislation. Value added tax (if applicable) is added to the fees and expenses.

Management fee

The Management Company shall be paid a management fee on account of the Issuer for managing the Issuer ("Management fee"). The Management fee shall be calculated as follows:

• the Management fee shall be calculated quarterly based on the 3-month average market capitalisation of the Issuer. After each quarter, the Management fee shall be calculated on the first Banking Day of the following quarter (the "Fee Calculation Date"). Quarters shall mean 3-month periods that start on 1 January, 1 April, 1 July, and 1 October.

(Average market capitalisation shall mean the average closing prices of all days in the previous 3 month period multiplied with the respective daily number of the Units outstanding on the marketplace(s) where Units are admitted to trading (the "Market Capitalisation")).

- the Management fee shall be calculated based on the following rates and in the following tranches:
 - 1.50% of the Market Capitalisation below EUR 50 million;
 - 1.25% of the part of the Market Capitalisation that is equal to or exceeds EUR 50 million and is below EUR 100 million;
 - 1.00% of the part of the Market Capitalisation that is equal to or exceeds EUR 100 million and is below EUR 200 million;
 - 0.75% of the part of the Market Capitalisation that is equal to or exceeds EUR 200 and is below EUR 300 million;
 - 0.50% of the part of the Market Capitalisation that is equal to or exceeds EUR 300 million.
- the Management Fee shall be calculated after each quarter as follows:
 - the Market Capitalisation as calculated on the Fee Calculation Date, split into the tranches and each tranche of the Market Capitalisation (MCapt) multiplied by
 - respective fee rate (F_n) applied to the respective tranche, then the aggregate of the fees from each tranches multiplied by
 - the quotinent of the actual number of days in the respective quarter (Actual_q) divided by 365 days per calendar year, as also indicated in the formula below

((MCap₁ x F₁)+...+(MCap₅ x F₅)) x (Actual_q / 365)

 in case the Market Capitalisation is lower than 90% of the NAV of the Issuer, the amount equal to 90% of the NAV of the Issuer shall be used for the Management Fee calculation instead of the Market Capitalisation. In this case, the NAV of the Issuer means the average quarterly NAV of the Issuer and such Management Fee adjustments shall be calculated and paid annually after the annual report of the Issuer for the respective period(s) has been audited.

For periods during which the Units are not traded on any marketplace, the Management fee shall be calculated and paid quarterly based on the average NAVs over preceeding 3 months. Management fee adjustments, if any, shall be made annually after the annual report of the Issuer for the respective period(s) has been audited.

The Management Fee shall be paid to the Management Company quarterly within 5 Banking Days after the issue of the invoice by the Management Company.

Performance fee

For each year, if the annual adjusted funds from operations of the Issuer divided by the average paid in capital during the year (calculated on a monthly basis) exceeds 8% per annum, the Management Company is entitled to a performance fee in the amount of 20% of the amount exceeding 8% ("Performance fee"). The adjusted funds from operations shall mean the net operating income of properties less fund administration expenses, less external interest expenses and less all capital expenditures including tenant fit-out expenses invested into existing properties by the Issuer. New investments and acquisitions and follow-on investments into properties are not considered to be capital expenditures.

The Performance fee is calculated annually by the Management Company and is accrued to the Performance Fee reserve. Once the Performance Fee reserve becomes positive, the Performance fee can be paid to the Management Company. The Performance fee for a year can be both positive and negative. However, the Performance fee for the year shall not exceed 0.4% of the Issuer's average NAV per year (upper Performance fee limit). Negative Performance Fee shall not be less than -0.4% of the Issuer's average NAV per year (lower Performance fee limit).

A Performance fee for the first year of the Issuer (i.e. 2016) shall not be calculated. The Performance fee first becomes payable in the fifth year of the Issuer (i.e. 2020) for the period of 2017, 2018, and 2019. After that, the Performance fee shall be payable annually, depending on the accrued Performance fee reserve over the period starting from the second year of the Issuer (i.e. 2017).

The Performance fee shall be paid to the Management Company within 8 calendar days after the issue of the invoice by the Management Company.

Depositary Fee

The annual Depositary fee will be 0.03% of the GAV, but not less than EUR 10 thousand per annum. The Depositary fee shall be calculated monthly and paid to the Depositary on the basis of an invoice submitted by the Depositary. In addition to the Depositary fee, the Depositary shall be paid or reimbursed for fees and out-of-pocket expenses related to the transactions made on account of the Issuer.

Other Expenses

The following other expenses are payable on account of the Issuer:

- fees for property management services;
- fees and costs related to the administration and maintenance of real estate properties belonging, directly or indirectly, to the Issuer;
- costs (including interest costs) relating to borrowing by the Issuer or SPV;
- costs for the valuation of real estate belonging, directly or indirectly, to the Issuer (when related to the regular valuation pursuant to the Fund Rules);
- costs and expenses related to set-up, restructuring, and liquidation of the Issuer, including fees of external consultants;
- the Registrar's fees for registering Units and for other services provided by the Registrar to the Unit-holders (when not payable directly by the Unit-holders);
- remuneration payable to Supervisory Board members;
- costs related to convening and holding General Meetings;
- costs related to convening and holding Supervisory Board meetings;
- costs for translating regular Investor notifications and reports that are required under legislation or the Fund Rules;
- costs for the Issuer's and SPVs' tax planning/tax structuring and tax advice, unless related to a direct or indirect acquisition of real estate by the Issuer;
- fees for the auditing of the annual reports of the Issuer and SPVs;
- costs of accounting and preparing the quarterly, semi-annual, and annual reports of the Issuer and SPVs, including tax statements and tax returns;
- tenant brokerage fees related to real estate belonging, directly or indirectly, to the Issuer;
- insurance costs and property taxes related to real estate belonging, directly or indirectly, to the Issuer;
- fees for marketing services related to the Issuer and real estate belonging, directly or indirectly, to the Issuer, including expenses in relation to the marketing and distribution of the Issuer;
- costs and fees related to the listing of the Issuer pursuant to the Fund Rules;
- all other operational and financial expenses attributable to investments of the Issuer, including but not limited to capital expenditures;
- damages reimbursable in connection with the real estate investments of the Issuer and with the management of such property;
- other charges concerning the Issuer and the SPVs associated with the sourcing, acquisition, managing, valuation (including by independent property appraisers), structuring, holding, and disposal of the investments, including costs and expenses related to the formation, maintenance, disposal and/or liquidation of SPVs, and costs and expenses related to contemplated but unconsummated investments (including in SPVs);
- bank fees, commissions, fees associated with depositing or pledging securities, securities account management fees, state duties, advisory services, legal fees, adjudication fees, fees for address services, representation and publicity expenses, delivery of documents, translation, administration and management fees paid to persons not associated with the Management Company, provided that such costs are related to the activities of the Issuer or SPVs;
- salaries (to the extent employment is legally required) related to chief executive officers/directors of any SPV, as long as such salaries are set at the minimum required level;
- the costs of reasonable directors' and officers' liability insurance on behalf of the members of the Supervisory Board and the members of the board of directors of the Issuer's SPVs;
- the costs incurred in connection with any litigation, arbitration, or other proceedings in relation to the Issuer's assets, including any such proceedings in relation to assets held by SPVs;
- all expenses related to entering and exiting investments (i.e. expenses related to the acquisition and disposal of real
 estate as well as shares of SPVs and other assets of the Issuer as well as broken deal expenses), including, without
 limitation, state duties, notary fees, fees for real estate valuations by certified appraisers (when related to entering and
 exiting investments), fees for legal, tax, and other due diligence investigations directly related to the acquisition of real
 estate;
- taxes to be added to costs provided in above.

In addition, the Issuer covers also investment costs related to preserving the value of its real estate properties (including, without limitation, costs related to improvements and repair). Among others, such investment costs include construction costs, development costs and fees, brokerage fees, architects' fees, fees related to detail planning and other consultants' costs. Investment costs are not considered to be expenses, but rather as investments of the Issuer.

7.8. VALUATION

The net asset value of the Issuer shall be determined based on the aggregate market value of the securities (including shares of SPVs), other property and rights belonging to the assets of the Issuer from which claims against the Issuer are deducted (the "NAV"). If it is not possible to determine market value of the assets, the value of the assets shall be determined on the basis of their probable sales price which has been determined reasonably, in good faith and proceeding from the best interests of Unit-holders and for which independent and competent parties would agree to conclude the transaction (fair value). The assets of the Issuer are securities (including shares of SPVs), other things and rights belonging to the Issuer. The NAV of a Unit equals the NAV of the Issuer divided by the number of Units issued and not redeemed as at the point of valuation. The Management Company is responsible for determining NAV of the Issuer and of a Unit shall be calculated in euros and they shall be calculated monthly as of last banking day of each calendar month. The NAV of the Unit shall also be calculated as of each day when Units are issued. The valuation is conducted in accordance with the Valuation Policy of the Management Company, Fund Rules and Internal Rules for Determination of the NAV of the Issuer.

The main valuation principles for real estate property belonging to the Issuer are the following:

- (i) to determine the market value of real estate property belonging to the Issuer, the Management Company shall ensure appraisal of such property at least once a year as at the end of the financial year and prior to auditing of the Issuer's annual report;
- (ii) any real estate belonging to the Issuer shall be appraised by one independent real estate appraiser appointed by the Management Company after consultation with the Supervisory Board. See section 10.7 "Appraiser";
- (iii) report prepared by the real estate appraiser shall be accompanied with Management Company's internal valuation statement.

The NAV of the Issuer and of a Unit as of each last banking day of each calendar month, and issue price of a Unit shall be made available on the Website, by a stock exchange release disclosed on the website of the trading venue where the Units are admitted to trading, and at the registered office of the Management Company on the 15th day of the month following each calendar month.

In the event of inaccuracies in the NAV, which were caused by miscalculations or errors made in the determination of the NAV, the circumstances that caused the miscalculation or error shall be ascertained. The permitted error margin for the NAV of a Unit is 3% of the correct NAV of the Unit. Damage caused to Unit-holders by an error exceeding 3% in the determination of the NAV shall be compensated to Unit-holders on account of the Issuer either by issuing new Units or in money from the surplus assets of the Issuer.

The Management Company may suspend the determination of the NAV during the existence of any state of affairs which constitutes an emergency as a result of which disposals or accurate valuation of a substantial portion of the assets owned by the Issuer would be impracticable or when, for any other reason, the prices of any investments owned by the Issuer cannot be promptly or accurately ascertained provided the suspension is justified with regard to the interests of Unit-holder. The suspension of the determination of the NAV of the Issuer will be announced on the Website.

7.9. ASSET PORTFOLIO

The property portfolio of Baltic Horizon Fund, which consists of 11 properties in the Baltic capitals, continues to be virtually fully let producing very attractive cash flows. High occupancy is supported by the expectations that the Baltic economic growth is largely driven by domestic consumption and stronger export prospects. Baltic Horizon believes it has established a portfolio of strong retail and office assets with well-known and long term tenants including local commercial leaders, governmental tenants, nearshoring shared service centres and the Baltic headquarters of leading international companies. The management team has negotiated 2-year NOI guarantees from the sellers of three new properties in the portfolio: Upmalas Biroji, Pirita Centre and Duetto I office building.

On 12 December 2017, the Fund closed the acquisition of Vainodes I office building located in Riga, Latvia. The total purchase price for the properties under agreement is approx. EUR 21.3 million corresponding to an approximate acquisition yield of 7%. Vainodes I office building is situated on the left bank of the river Dauguva next to one of the main arterial roads of Riga – Karla Ulmana avenue. The office building is fully occupied and located within 10 minutes' drive from the city centre of Riga. The complex consists of a new office building, built in 2014, which is connected to a smaller reconstructed building. The total leasable area of the building is 8,052 sq. m. The anchor tenant is JSC Latvian State Forests (about 90% of GLA), other tenants include pharmaceutical company Abbvie and a cafeteria. The current detailed plan for the land plots includes an opportunity to construct an additional space and a parking house. Due to tax changes in Latvia from 1 January 2018 extensive additional due diligence was conducted to secure maximum tax efficiency for the property company post acquisition.

On 13 February 2018, the Fund completed the acquisition of the Postimaja shopping centre located at Narva road 1, Tallinn, Estonia. The total purchase price for the property was EUR 34.4 million corresponding to an approximate acquisition yield of 5.4%. For the Fund, the key strategic considerations of the transaction were the synergy potential arising from the Postimaja immovable property located next to Coca-Cola Plaza, already belonging to the Fund's portfolio and Tallinn's Main Street project. To achieve that synergy, HG Arhitektuur OÜ with its work The "Rotermann Passage" has been selected as the partner to work out the architectural solution. The project includes developing a new exterior design as well as increasing the leasable area by up to 33% and aims to improve

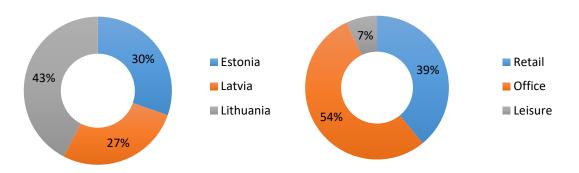
functionality between the two buildings as well as the Rotermann Quarter. The management team aims to increase the running net rental yield of the complex to 7% after the expansion is completed.

In the Baltic retail sector during 2017, rents for small spaces remained in the range of EUR 23-55 sq. m. per month. Average retail rents in the Baltic capitals were EUR 15-35 per sq. m. for 150-350 sq. m. spaces while anchor tenants mostly paid EUR 4-11 per sq. m. Rental rates for medium and larger retail units are forecasted to be rather stable. The average rental range of retail assets in the Fund's portfolio was EUR 9.4-14.8 per sq. m. per month, therefore well in line with average market brackets.

Capital city office rents during 2017 stood at EUR 13 - 19 EUR per sq. m. per month for class A premises and EUR 8.0 - 13.0 sq. m. for modern class B offices. For comparison, the average rental level in Lincona and Duetto I was approx. EUR 10.6 per sq. m. and in Upmalas Biroji EUR 12.5 per sq. m., therefore also well in line with average market brackets. Overall the rental levels depend highly on the competitiveness of the buildings' locations, layout and level of surcharges. When comparing the three capitals, competition is the highest in Tallinn whereas in Riga, due to lack of new supply, landlords' negotiating positions are the strongest.

The Baltic property yields in both office and retail segments continued to decrease and new deals are now closed at approx. 6% or even below. The yields depend on the exact micro location, age, rental level and history of the property. At the same time the Baltic countries continue to maintain a yield value gap of 200-300 bps compared to the Western European and the Nordic countries and 100-150 bps to Poland as yields in the real estate asset class are contracting across the board.

Picture: Fund segment and country distribution



All properties are owned by Issuer's subsidiaries (the SPV-s) where the Issuer holds 100% of the shares. At the date of this Listing Prospectus, the Issuer holds the following 100% interests in subsidiaries:

Name	Country of incorporation	Holding
BH Lincona OÜ	Estonia	100%
BOF SKY SIA	Latvia	100%
BH CC Plaza OÜ	Estonia	100%
BH Domus Pro UAB	Lithuania	100%
BH Europa UAB	Lithuania	100%
BH P80 OÜ	Estonia	100%
Kontor SIA	Latvia	100%
Pirita Center OÜ	Estonia	100%
BH Duetto UAB	Lithuania	100%
ZM Development SIA	Latvia	100%
Vainodes Krasti SIA	Latvia	100%

7.10. INVESTMENT PIPELINE

The Issuer aims to grow its asset base by acquiring carefully selected investment properties that best fit the Issuer's very long-term strategy. Growing by acquiring established properties with long-term tenants allows the Issuer to become more efficient and diversify its risks further across segments, tenants and geographical locations.

Management Company has, given the historically low yields in the present market, considerably increased its focus on creating added value in the already owned investment properties. In addition to CC Plaza and Postimaja expansion, this also includes preparing for the expansion of the Upmalas Biroji complex, Vainodes I and G4S properties and further expansion of Domus PRO complex. The period of these expansions to be completed falls in 2020-2023 and depends on a sufficient level of new tenant interest, some of

which is anticipated from expanding tenants in the existing portfolio. The Management Company continues to monitor closely the developments of the property markets and aims to react in case of good investment opportunities, however, this will not be the main focus in the near future.

The Issuer's investment pipeline is comprised of potential acquisition targets which fit the investment strategy of the Issuer, offer attractive risk-return profile and are for sale. The investment pipeline also entails expansion investments into current properties owned by the Issuer. Construction of Domus Pro's 3rd stage started in December 2016 and was completed in October 2017. The Management Company also sees expansion possibilities for Coca Cola Plaza, G4S Headquarters and Europa SC properties in the near term.

On 4 July 2018 the Issuer signed a sales purchase agreement with SIA LNK Properties and SIA FIN.LV to acquire a 12th property in its portfolio - LNK Centre office property in Riga, Latvia. The purchase price is approx. EUR 17 million, which corresponds to an entry yield of approx. 6,5%. Closing of the transaction is expected to be finalized by the end of August 2018. LNK Centre property is an A class office building with a net leasable area of 7,455 m2. The property is located in Skanste area, which is a new modern business district of Riga. The asset is fully leased to five tenants, of which Exigen Services and LNK Group occupy approx. 90% of the leasable area. LNK Group is one of the largest local real estate and infrastructure development and construction companies in Latvia. As part of the transaction LNK Group will extend its lease agreement in the property for 10 years.

The Management Company targets investments that are expected to provide a return on equity (ROE) of 12-15%, excluding capital gains from any yield compressions. ROE expectations for investing into expansions of current properties are above 15%. Considering the current low interest rate environment, the Management Company expects to obtain debt financing for new acquisitons at interest rates between 1.5-2.0%.

The Management Company sees four property segments as the most attractive for the Fund in terms of strategic fit and financial profile: premium offices in CBD, premium large-scale shopping malls, B class offices for shared service centers/back-offices of international companies and neighborhood shopping centers.

The Management Company targets to maintain the Issuer's portfolio well-diversified mainly between office and retail sectors and in terms of capital cities.

7.11. CUSTODY OF THE ISSUER'S ASSETS

The Issuer's assets are generally invested, directly or indirectly, into real estate property or held as deposits with a credit institution. According to the IFA, Issuer's assets do not belong to the bankruptcy estate of the Management Company and, if the assets are safekept by the Depositary, the assets do not belong to the bankruptcy estate of the Depositary. In order to clearly distinguish its activities as the fund management company of the Issuer from its own operations, the Management Company clearly identifies in making the investments and transactions with the Issuer's assets that it is acting for the benefit and on account of the Issuer.

Cash and Financial Instruments

All assets that are held either in cash on the bank account or invested into financial instruments in the book-entry form held on the securities account with an investment services provider are kept with the Depositary. Further description on the Depositary, the services provided by the Depositary, and on how the Depositary may delegate its responsibilities to third persons is in section 10.3 "The Depositary".

Current and securities accounts with the Depositary are held in the name of the Management Company and for the benefit of the Issuer. In opening the account with the Depositary, the Management Company has made reference to the Issuer in the account details. Current and securities accounts of SPVs are held in the name of respective SPVs with credit institution licensed and operating in respective country.

Direct Investments into Real Estate Property

The Issuer has not invested directly into real estate property and holds directly no title any of the real estate property in the Issuer. All investments into real estate property are made indirectly by entities specifically established for holding the title of the real estate property belonging to the Issuer (the SPVs).

Indirect Investments into Real Estate Property

The Issuer holds shares in SPVs. The Management Company, acting in its own name but for the benefit of the Issuer, has been entered into the shareholders' list of each respective SPV.

SPVs hold either title to or lease rights regarding the real estate property belonging to the Issuer. Where a SPV holds full title to the property it is registered in the respective land registry as the owner of the property. All other rights regarding the property are established by and for the benefit of the respective SPV.

Information on the SPVs and on the real estate property each of them holds is provided in section 7.9 "Asset Portfolio".

7.12. OPERATING AND FINANCIAL REVIEW

In Q1 2018, the GAV increased from EUR 215.8 million to EUR 234.5 million. During the quarter, the Group closed the Postimaja shopping centre acquisition and raised additional gross equity of EUR 2.35 million, which was part of the Postimaja acquisition deal.

In Q1 2018, the Issuer NAV increased from EUR 107 million to EUR 109 million. The increase is related to new equity raised in February and the Group's operational performance over the quarter. The Issuer also made an EUR 1.8 million cash distribution to its unitholders (EUR 0.023 per unit).

In Q1 2018, the Issuer earned a net profit of EUR 1,684 thousand (EUR 950 thousand during Q1 2017). During Q1 2018, the Fund's performance was negatively affected by a EUR 467 thousand one-off tax charge in Latvia in relation to the structuring of the Vainodes I investment property transaction.

In Q1 2018, the Issuer recorded an EUR 3.4 million NOI (EUR 2.5 million in Q1 2017). The increase is related to new acquisitions that were made following the capital raisings at the end of 2017 and the beginning of 2018 (Vainodes and Postimaja Shopping Centre). The Issuer completed the acquisition of the Postimaja Shopping Centre on 13 February 2018 and thus has deployed most of the new capital raised in November 2017.

Euro '000	Q1 2018	2017	2016	Change 2017 vs 2016 (%)	2015
Rental income	3,606	11,839	7,874	50.4%	6,073
Service charge income	585	3.692	2,594	42.3%	2,062
Cost of rental activities	(782)	(4,763)	(3,315)	43.7%	(2,796)
Net rental income	3,409	10,768	7,153	50.5%	5,339
Expenses related to public offerings	-	(637)	(938)	(32.1)%	-
Administrative expenses	(640)	(2,137)	(1,252)	70.7%	(984)
Other operating income / (expenses)	6	14	97	(85.6)%	267
Valuation gain / (loss) on investment properties	-	3,676	2,737	34.3%	2,876
Operating profit	2,775	11,684	7,797	49.9%	7,498
Financial income	2	47	14	235.7%	17
Financial expenses	(489)	(1,528)	(1,253)	21.9%	(1,100)
Net financing costs	(487)	(1,481)	(1,239)	19.5%	(1,083)
Profit before tax	2,288	10,203	6,558	55.6%	6,415
Income tax charge	(604)	(759)	(798)	(4.9)%	(890)
Profit for the period	1,684	9,444	5,760	64.0%	5,525
Weighted average number of units outstanding	78,154,221	62,270,694	47,350,881	31.5%	23,914,800*
Earnings per unit (EUR)	0.02	0.15	0.12	25.0%	0.23*

Table: Annual Key Figures

On June 30, 2016, BOF was merged with Baltic Horizon Fund. Unit holders of BOF received 100 units in Baltic Horizon Fund for each 1 unit in BOF (ratio of 1:100). The units were adjusted for comparison reasons.

Euro '000	31.03.2018	31.12.2017	31.12.2016	Change 2017	31.12.2015
Euro 000	51.05.2010	51.12.2017	51.12.2010	vs 2016 (%)	51.12.2015

Investment property in use	223,961	189,317	141,740	33.6%	86,810
Gross asset value (GAV)	234,486	215,785	154,938	39.3%	89,671
Interest bearing loans	116,198	98,087	69,172	41.8%	51,194
Total liabilities	125,531	108,809	78,129	39.3%	57,978
Net asset value (NAV)	108,959	106,976	76,809	39.3%	31,693
Number of units outstanding	79,157,094	77,440,638	57,264,743	35.2%	25,016,700*
Net asset value (NAV) per unit (EUR)	1.3765	1.3814	1.3413	3.0%	1.2669*
Loan-to-Value ratio (LTV)	51.9%	51.8%	48.8%		59.0%
Average effective interest rate	1.8%	1.7%	1.8%		1.9%

* On June 30, 2016, BOF was merged with Baltic Horizon Fund. Unit holders of BOF received 100 units in Baltic Horizon Fund for each 1 unit in BOF (ratio of 1:100). The units were adjusted for comparison reasons.

The Issuer also calculates EPRA NAV, which was EUR 116.2 million as at 31 March 2018. EPRA NAV is calculated according to EPRA Best practice recommendations that were issued in December 2014. EPRA NAV is calculated by adjusting IFRS NAV for the items summarised in the table below:

Table: Adjustments for recalculating NAV to EPRA NAV

Euro '000	31.03.2018
IFRS NAV as of 31 December 2017	108,958
Exclude deferred tax liability on investment properties	6,942
Exclude fair value of financial instruments	330
Exclude deferred tax on fair value of financial instruments	(3)
EPRA NAV*	116,227
Amount of units	79,157,094
EPRA NAV per unit	1.4683

* The objective of the EPRA NAV measure is to highlight the fair value of net assets on an ongoing, long-term basis. Assets and liabilities that are not expected to crystallise in normal circumstances such as the fair value of financial derivatives and deferred taxes on property valuation surpluses are therefore excluded.

Property performance

The management of the Issuer provides two different yield calculations in the management review section. Direct property yield (DPY) is calculated by dividing NOI by the acquisition value and subsequent capital expenditure of the property. The net initial yield (NIY) is calculated by dividing NOI by the market value of the property.

During Q1 2018, the average actual occupancy of the portfolio was 97.4% (Q4 2017: 96.6%). When all rental guarantees are considered, the effective occupancy rate is 97.7% (Q4 2017: 97.2%). Average direct property yield during Q1 2018 was 6.9% (Q4 2017: 7.1%). The net initial yield for the whole portfolio for Q1 2018 was 6.4% (Q4 2017: 6.7%).

The tenant base of the Issuer is well diversified. The rental concentration of the 10 largest tenants of the Issuer's subsidiaries is shown in picture 2 with the largest tenant G4S accounting for 8.2% of the annualized rental income. Credit risk is mitigated by the high quality of the existing tenant base.

Table: Overview of the Issuer's investment properties

	Property name	City	Country	Market value ¹ <i>Euro'000</i>	NLA	Direct property yield ²	Net initial yield ³	Occupancy rate for Q1 2018
1	Duetto I	Vilnius	Lithuania	16,210	8,327	6.5%	6.4%	100.0%4
2	Pirita SC	Tallinn	Estonia	11,630	5,436	7.5%	7.6%	100.0%4
3	Upmalas Biroji BC	Riga	Latvia	24,269	10,419	7.2%	6.7%	99.8%
4	G4S Headquarters	Tallinn	Estonia	16,570	8,363	7.4%	7.0%	100.0%
5	Europa SC	Vilnius	Lithuania	39,600	16,856	6.5%	6.5%	95.5%
6	Domus Pro Retail Park	Vilnius	Lithuania	17,280	11,247	7.8%	6.9%	98.0%

	Total portfolio			223,717	105,386	6.9%	6.4%	97.4%
11	Postimaja	Tallinn	Estonia	34,400	9,141	4.7% ⁵	5.0%	95.6%
10	Vainodes I	Riga	Latvia	21,870	8,052	4.3%	4.2%	100.0%
9	Lincona	Tallinn	Estonia	16,050	10,859	7.7%	7.4%	94.1%
8	Sky SC	Riga	Latvia	5,448	3,263	8.6%	7.5%	99.3%
7	CC Plaza	Tallinn	Estonia	13,240	8,664	8.2%	7.5%	100.0%
	Domus Pro Office	Vilnius	Lithuania	7,150	4,759	3.9%	2.8%	73.4%

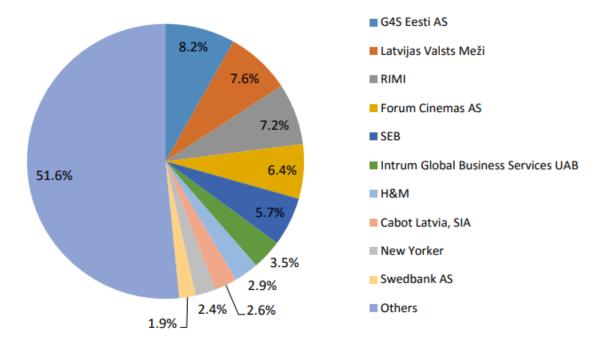
1. Based on the valuation as at 31 December 2017.

2. Direct property yield (DPY) is calculated by dividing NOI by the acquisition value and subsequent capital expenditure of the property.

3. The net initial yield (NIY) is calculated by dividing NOI by the market value of the property.

- 4. Effective occupancy rate is 100% due to a rental guarantee.
- 5. Postimaja acquisition was closed on 13 February 2018. The annualized direct property yield is 5.4%.

Picture 2: Rental concentration of 10 largest tenants of the Issuer's subsidiaries



During Q1 2018, the Issuer's portfolio produced EUR 3.4 million of net operating income (NOI) (EUR 2.5 million during Q1 2017). Please refer to the table below for a breakdown of NOI development by each property, which has been generating stable rental income over the years.

Property	Date of acquisition	2014	2015	2016	2017	Q1 2018
Euro '000		2014	2015	2010	2017	
1. Lincona	1 Jul 2011	898	1,143	1,202	1,172	295
2. CC Plaza	8 Mar 2013	953	962	972	985	248
3. Sky SC	7 Dec 2013	404	415	425	410	104
4. Domus Pro Retail Park	1 May 2014	445	857	1,103	1,220	301
Domus Pro Office	1 Oct 2017	-	-	-	35	108
5. Europa SC	2 Mar 2015	-	1,962	2,360	2,365	577
6. G4S Headquarters	12 Jul 2016	-	-	546	1,149	294
7. Upmalas Biroji BC	30 Aug 2016	-	-	515	1,693	412
8. Pirita SC	16 Dec 2016	-	-	30	900	225
9. Duetto I	22 Mar 2017	-	-	-	799	279
10. Vainodes I	12 Dec 2017	-	-	-	75	361
11. Postimaja	13 Feb 2018	-	-	-	-	205
Total portfolio		2,700	5,339	7,153	10,768	3,409

Lincona Office Complex, Tallinn (Estonia)

The average occupancy level for 2017 was 95.0%(2016: 94.0%). During 2017, the average direct property yield decreased slightly, declining from 7.9% to 7.7% compared to 2016. The net initial yield during 2017 was 7.4% (2016: 7.7%). The decrease in both direct and net initial yields is related to capital expenditure incurred in relation to tenant improvements during the year. The fair value of the property has increased from EUR 15,700 thousand measured in the 2016 valuation to EUR 16,050 thousand as of 31 December 2017.

Domus Pro, Vilnius (Lithuania)

The average occupancy rate for 2017 for the retail part was 98.5% (2016: 98.6%). Stage III is completed and many tenants have already moved in. The office building started its operation in Q4 2017. During Q4 2017, the average occupancy rate for the business centre was 73.4% (the occupancy rate at the end of December reached 90.8%). The business centre has received strong interest from the market to lease the remaining space. During 2017 the average direct property yield for the retail part was 7.8% (2016: 7.3%). The net initial yield for 2017 was 6.9% (2016: 6.6%). The value of the retail building increased from EUR 17,080 thousand measured in the 2016 valuation to EUR 17,280 thousand as of 31 December 2017. The development yield for the business centre is 7.9%. The fair value of the business centre has increased from EUR 1,580 thousand measured in the 2016 valuation to EUR 7,150 thousand as of 31 December 2017.

SKY Supermarket, Riga (Latvia)

During 2017, the management team started a new architectural project to modernize the façade of the building in cooperation with the main tenant SKY. The central entrance of the shopping centre was renewed and opened at the beginning of December. Average direct property yield during 2017 was 8.6% (2016: 9.2%). The net initial yield for 2017 was 7.5% (2016: 8.1%). The fair value of the property has increased slightly, rising from EUR 5,430 thousand measured in the 2016 valuation to EUR 5,448 thousand as of 31 December 2017.

Coca-Cola Plaza, Tallinn (Estonia)

In Coca-Cola Plaza, the master lease agreement with Forum Cinemas holds strong and tenant risk remains very low. Average direct property yield remains stable and stands at 8.2% (2016: 8.1%). The net initial yield for 2017 was 7.5% (2016: 7.6%). The fair value of the property has increased from EUR 13,000 thousand measured in the 2016 valuation to EUR 13,240 thousand as of 31 December 2017.

On 27 December 2017, the Management Company of Baltic Horizon Fund announced the signing of an agreement with OÜ Letona Properties for acquisition of the neighbouring the <u>Postimaja Shopping Centre</u>. For the Issuer, the key strategic considerations of the transaction are the synergy potential arising from the Postimaja property located next to Coca-Cola Plaza, already belonging to the Issuer's portfolio and Tallinn's Main Street project. To achieve that synergy, HG Arhitektuur OÜ with its work the "Rotermann Passage" has been selected as the partner to work out the architectural solution. The project includes developing a new exterior design as well as increasing the leasable area and aims to improve functionality between the two buildings as well as the Rotermann Quarter.

Europa Shopping centre, Vilnius (Lithuania)

Located in the heart of Vilnius central business district on Konstitucijos Prospektas, the shopping centre continues strong performance by delivering EUR 110 thousand above the budgeted NOI since the beginning of the year. The main reasons for the higher NOI are higher than expected rental income from the key tenants and an increase in income from the renewed and fully implemented electronic parking system operated by ADC. The modern parking system has significantly increased the quality of the parking service for both visitors of the Europa shopping centre and the office complex. Average direct property yield during 2017 was 6.5% (2016: 6.5%). The net initial yield for 2017 was 6.1% (2016: 6.3%). The increase is related to additional rental income received from tenant turnover. The occupancy of the property during 2017 was 94.7% (2016: 95.1%). In Q4 2017, new redesigned premises were reopened for restaurant Fortas. Also, a number of other small tenants opened their premises in the property. Furthermore, the property manager is currently negotiating further expansion with a few current tenants. The fair value of the property has increased from EUR 38,000 thousand measured in the 2016 valuation to EUR 39,600 thousand as of 31 December 2017.

G4S Headquarters, Tallinn (Estonia)

The building was built in 2013 as the regional headquarters of the global security company G4S. The cash management centre for Northern Estonia is also located on the underground floor of the building. The property has good visibility and access from the arterial Paldiski road. The land plot allows for future development of an additional office building with a gross leasable area of 13,000 sq. m. In Q2 the management team initiated a development project for the additional building in cooperation with Salto architects and the city of Tallinn.

The total gross space of the G4S headquarters is 8,363 sq. m. It has one key tenant – G4S, who has rented the whole building under a long-term agreement. Two floors of the building are sub-leased to a leading Estonian software company Pipedrive and there are also some smaller sub-tenants. Average direct property yield during 2017 was 7.4% (2016: 7.1%). The net initial yield for 2017 was 7.0% (2016: 6.7%). The fair value of the property has decreased from EUR 16,800 thousand measured in the 2016 valuation to EUR 16,570 thousand as of 31 December 2017. A slight reduction in value was recorded due to the revaluation of additional building rights that are held together with the property.

Upmalas Biroji, Riga (Latvia)

Upmalas Biroji is an A class office complex built in 2008 with an net leasable area of 10,419 sq. m. The property currently accommodates a mix of 13 quality tenants of which 8 can be regarded as international blue chip tenants (77% of total NLA). Upmalas Biroji is positioned as a shared service centre destination and accommodates such tenants as SEB Global Services, CABOT, Johnson&Johnson and others.

The property was built by the German developer Bauplan Nord and the quality has been maintained through attentive facility management. The property was elected the most energy efficient building in Latvia in 2013 and remains among tenants as one of the most preferred office buildings in Riga with its 2,000 sq. m. floor plates. Average direct property yield during 2017 was 7.2% (2016: 6.6%). The net initial yield for 2017 was 7.1% (2016: 6.6%). The fair value of the property has increased from EUR 23,530 thousand measured in the 2016 valuation to EUR 24,269 thousand as of 31 December 2017.

Pirita Shopping centre, Tallinn (Estonia)

Pirita shopping centre in Tallinn, Estonia, is an attractively compact centre. It is located in the historical Pirita district on the corner of Merivälja street and Kloostrimetsa street. It is in the proximity of the popular Pirita beach which has tens of thousands of daily visitors during the summer months. Pirita shopping centre was reconstructed and opened in December 2016.

The property has Rimi and MyFitness as anchor tenants. The net leasable area of the Pirita shopping centre is close to 5,500 sq. m. The management team negotiated a 2-year NOI guarantee from the seller from the date of acquisition in order to ensure stable cash flows also during the property's establishment period. Since the opening of the centre in December 2016, the management team together with the original developer have been working on establishing the centre as the principal community centre with the right tenant mix catering primarily to the Pirita district residents. After a poll was conducted in the Pirita district in Q2, in Q3 some satellite tenant agreements were terminated and new lease agreements were signed in Q4 2017. A 7.4% direct property yield is guaranteed by the seller of this property until the end of 2018. The net initial yield for 2017 was 7.5%. The fair value of the property has decreased from EUR 12,200 thousand measured in the 2016 valuation to EUR 11,630 thousand as of 31 December 2017.

Duetto I Office building, Vilnius (Lithuania)

Duetto I is a newly built 10-floor office centre with an underground parking lot. It is located in the western part of Vilnius, next to the recently constructed Vilnius western ring road. The property has an A class in energy efficiency and will have a BREEAM certification. Duetto I was developed by a Lithuanian subsidiary of YIT, a listed Finnish real estate and construction company. The anchor tenant in the building is Lindorff. The effective vacancy rate of Duetto I was zero because YIT Kausta, the seller of the property, granted a 2-year guarantee (starting from the acquisition date) of full-occupancy net rental income. Any shortage between the actual rental income and the guaranteed amount is paid to the Issuer by YIT Kausta on a monthly basis. In September Vilnius vandenys, the Vilnius municipal water supply company, moved into the building decreasing the de facto vacancy to 3.5%. The Issuer also has a call option to acquire the neighbouring Duetto II for which the anchor tenant search has already begun. Duetto I delivered a 7.1% direct property yield for 2017. The net initial yield for 2017 was 7.0%. The fair value of the property was EUR 16,210 thousand as of 31 December 2017.

Vainodes I Office building, Riga (Latvia)

The complex consists of a new office building, built in 2014, which is connected to a smaller reconstructed building. The total leasable area of the building is 8,052 sq. m. The anchor tenant is JSC Latvian State Forests (about 90% of GLA), other tenants include pharmaceutical company Abbvie and a cafeteria. There are no vacancies in the property. As of 31 December 2017, the fair value of the property was EUR 21,870 thousand.

7.13. DIVIDENDS AND DIVIDEND POLICY

According to the Fund rules issued as of 23 May 2016, a distribution to investors will be made if all of the following conditions are met:

- The Issuer has retained such reserves as required for the proper running of the Issuer;
- The distribution does not endanger the liquidity of the Issuer;
- The Issuer has made the necessary follow-on investments in existing properties, i.e. investments in the development of the existing properties of the Issuer, and new investments. The total of the Issuer's annual net income that may be retained for making such investments is 20% of the Issuer's annual net income of the previous year.

According to the current dividend policy, the Issuer sets a target of dividend distributions to its unitholders in the range between 80% of generated net cash flow (GNCF) and a net profit after unrealized P&L items are adjusted. The distribution is based on the Issuer's short-term and long-term performance projections. The Management has a discretion to distribute lower dividends than 80% of generated net cash flow (GNCF) if the liquidity of the Issuer is endangered.

Table: Generated net cash flow (GNCF) calculation formula Item Item

Comments

(+) Net rental income

(-) Fund administrative expenses	
(-) External interest expenses	Interest expenses incurred for bank loan financing
(-) CAPEX expenditure	The expenditure incurred in order to improve investment properties; the calculation will include capital expenditure based on annual capital investment plans
(+) Added back listing related expenses	
(+) Added back acquisition related expenses	Include the expenses for acquisitions that not occurred
Generated net cash flow (GNCF)	

The management of the Issuer remains committed to target a 7-9% yield of annual dividends to investors from invested equity, which is defined as paid-in-capital since listing the Issuer on the stock exchange on 30 June 2016. The table below provides the summary of historical calculations.

EUR '000	Q3 2016	Q4 2016	Q1 2017	Q2 2017	Q3 2017	Q4 2017
(+) Net rental income	1,928	2,310	2,526	2,682	2,638	2,922
(-) Fund administrative expenses	(482)	(728)	(730)	(670)	(535)	(839)
(-) External interest expenses	(302)	(408)	(327)	(438)	(340)	(405)
(-) CAPEX expenditure ¹	(211)	(233)	(129)	(197)	(547)	(290)
(+) Added back listing related expenses	125	313	202	170	61	203
(+) Added back acquisition related expenses	-	-	32	65	-	97
Generated net cash flow (GNCF)	1,058	1,254	1,574	1,612	1,277	1,689
Weighted average number of units during the quarter	41,979,150	47,186,330	57,262,887	57,998,546	64,655,870	69,011,121
Paid-in-capital since listing on stock exchange	53,698	73,286	73,278	82,659	82,659	98,910
Average paid-in-capital during the quarter	53,698	63,492	73,282	77,969	82,659	90,785
GNCF per weighted unit	0.025	0.027	0.027	0.028	0.020	0.024
Annualized GNCF return from average quarterly paid-in-capital	7.9%	7.9%	8.6%	8.3%	6.2%	7.4%
Dividends declared	1,091	1,374	1,317	1,164	1,293	1,781
Dividends declared per weighted unit	0.026	0.024	0.023	0.018	0.020	0.023
Annualized dividend return from average quarterly paid-in-capital	8.1%	8.7%	7.2%	6.0%	6.3%	7.8%

Table: Dividend capacity calculation

1. The table provides actual capital expenditures for the quarter. Future dividend distributions to unitholders will be based on the annual budgeted capital expenditure plans equalized for each quarter. This will reduce the quarterly volatility of cash distributions to unitholders.

7.14. FINANCING

The Issuer aims to use a 50% long-term leverage strategy. At no point in time may the Issuer's leverage exceed 65%. The ability to borrow on attractive terms plays a major role in the investment strategy and cash distributions to unitholders. Following Baltic Horizon Fund's successful initial capital raising on 30 June 2016, the management team was highly focused on improving the financing terms of the Issuer's assets. The main focus was on decreasing the average interest rate of the loans and seeking financing with minimum monthly loan amortization. The weighted average interest rate increased slightly, rising from 1.7% to 1.8%. The annual loan principal amortization has increased slightly from 1.6% to 1.7% due to a new loan which was taken for the acquisition of Postimaja. The management team is working on maintaining a low average interest rate and a low regular bank loan principal amortisation rate. On 8 May 2018, the Issuer issued the Bonds and part of the net proceeds will be used to refinance a portion of existing bank loans in order to minimize the amortisation of bank loan principal and to finance the Group's investments.

Table: Debt financing terms of the Issuer's assets

Q3 2016	Q4 2016	Q1 2017	Q2 2017	Q3 2017	Q4 2017	Q1 2018
490	489	489	523	222	243	345
2.8%	2.8%	2.7%	2.7%	1.2%	1.6%	1.7%
1.8%	1.8%	1.7%	1.7%	1.7%	1.7%	1.8% 51.9%
	490 2.8%	490 489 2.8% 2.8% 1.8% 1.8%	490 489 489 2.8% 2.8% 2.7% 1.8% 1.8% 1.7%	490 489 489 523 2.8% 2.8% 2.7% 2.7% 1.8% 1.8% 1.7% 1.7%	490 489 489 523 222 2.8% 2.8% 2.7% 2.7% 1.2% 1.8% 1.8% 1.7% 1.7% 1.7%	490 489 489 523 222 243 2.8% 2.8% 2.7% 2.7% 1.2% 1.6% 1.8% 1.8% 1.7% 1.7% 1.7% 1.7%

The table below provides a detailed breakdown of the structure of the Issuer's consolidated financial debt as of 31 March 2018. Interest bearing debt was fully comprised of bank loans with a total carrying value of EUR 116.4 million. 100% of them were denominated in euros. All of the bank loans have been obtained by subsidiaries that hold the Issuer's properties and the properties have been pledged as loan collateral. The parent entity, the Issuer, had no financial debt at the reporting date.

Table: Financial debt structure of the Issuer, 31 March 2018

Property	Maturity	Currency	Carrying amount <i>Euro</i> '000	% of total	Fixed rate portion
Lincona	31 Dec 2022	EUR	8,202	7.0%	84%
CC Plaza	8 Mar 2019	EUR	25,247	21.7%	-%
Sky SC	1 Aug 2021	EUR	2,466	2.1%	-%
Europa SC	5 Jul 2022	EUR	20,900	18.0%	88%
G4S Headquarters	16 Aug 2021	EUR	7,750	6.7%	100%
Upmalas Biroji BC	31 Aug 2023	EUR	11,750	10.1%	90%
Pirita SC	20 Feb 2022	EUR	6,554	5.6%	95%
Duetto I 1	20 Mar 2022	EUR	7,910	6.8%	91%
Domus Pro	31 May 2022	EUR	12,771	11.0%	58%
Vainodes I	31 Oct 2024	EUR	12,850	11.0%	-%
Total bank loans			116,400	100%	55%
Less capitalized loan arr	angement fees ²		(202)		
Total bank loans r statement of financial p	recognized in the position		116,198		

1. Duetto loan has an interest rate cap at 1% for the variable interest rate part.

2. Amortized each month over the term of a loan.

In the middle of February 2018, a new loan of EUR 25.3 million was taken for the acquisition of Postimaja and refinancing the loan taken for CC Plaza . The maturity date of the loan is 12 February 2023.

Weighted average time to maturity was 4.6 years at the end of Q1 2018.

As of 31 March 2018, 55% of total bank loans had fixed interest rates while the remaining 45% had floating interest rates. During the quarter the Group fixed the interest rate for the Lincona loan (84% hedge ratio) and a new swap agreement kicked in for Europa. During the quarter, the environment was not favourable for fixing the interest rates. The management is continuously following market developments and looking for the right moment to fix the interest rates.

7.15. RELATED PARTY TRANSACTIONS

During the reporting period, the Group entered into transactions with related parties. Those transactions and related balances are presented below. Parties are considered to be related if one party has the ability to control the other party or exercise significant influence over the other party in making financial or operational decisions. All transactions between related parties are priced on an arm's length basis.

Northern Horizon Capital AS

As set out in Baltic Horizon Fund Rules, Northern Horizon Capital AS (the Management Company) carries out asset manager functions on behalf of the Issuer and the Issuer pays management fees for it.

The Group's transactions with related parties during the twelve-month period ended 31 December 2017 and 2016 were the following:

Euro '000	01.01.2017- 31.12.2017	01.01.2016- 31.12.2016
Northern Horizon Capital AS group		
Management fees	1,153	724
Performance fees	-	81

The Group's balances with related parties as at 31 December 2017 and 2016 were the following:

2000 Euro	31.12.2017	31.12.2016
Northern Horizon Capital AS group		
Management fees payable	311	211

As from 1 July 2016, the Management Company is entitled to receive an annual management fee which is calculated quarterly, based on the 3-month average market capitalisation of the Issuer. In case the market capitalisation is lower than 90% of the NAV of the Issuer, the amount equal to 90% of the NAV of the Issuer shall be used for the management fee calculation instead of the market capitalisation. The fee is based on the following rates and in the following tranches:

- 1.50% of the market capitalisation below EUR 50 million;
- 1.25% of the part of the market capitalisation that is equal to or exceeds EUR 50 million and is below EUR 100 million;
- 1.00% of the part of the market capitalisation that is equal to or exceeds EUR 100 million and is below EUR 200 million;
- 0.75% of the part of the market capitalisation that is equal to or exceeds EUR 200 and is below EUR 300 million;
- 0.50% of the part of the market capitalisation that is equal to or exceeds EUR 300 million.

The Management Company is entitled to calculate the performance fee based on the annual adjusted funds from operations (AFFO) of the Issuer. If AFFO divided by paid in capital during the year exceeds 8% per annum, the Management Company is entitled to a performance fee in the amount of 20% of the amount exceeding 8%. The performance fee based on this formula will be calculated starting from 1 January 2017. The performance fee first becomes payable in the fifth year of the Issuer (i.e. 2020).

The Management Company owns 499,171 units of the Issuer.

Entities having control or significant influence over the Issuer

The holders of units owning more than 5% of the units in total as of 31 March 2018, 31 December 2017 and 2016 are presented in the tables below:

As at 31 March 2018

	Number of units	Percentage
Nordea Bank AB clients	35,096,111	44.34%
Catella Bank SA on behalf of its clients	17,761,976	22.44%
Skandinaviska Enskilda Banken SA clients	4,666,556	5.89%

As at 31 December 2017

	Number of units	Percentage
Nordea Bank AB clients	35,335,740	45.63%
Catella Bank SA on behalf of its clients	17,705,618	22.86%
Skandinaviska Enskilda Banken SA clients	4,766,470	6.15%

As at 31 December 2016		
	Number of units	Percentage
Nordea Bank Finland Plc. clients	20,141,307	35.17%
Catella Bank SA on behalf of its clients	10,133,884	17.70%
Svenska Kyrkans Pensionskassa	8,061,604	14.08%
Skandinaviska Enskilda Banken SA clients	4,766,470	8.32%

Except for dividends paid, there were no transactions with the unitholders disclosed in the tables above.

7.16. INTRAGROUP LOAN AGREEMENTS

The Issuer has the following intragroup loan agreements with its SPVs:

- Loan agreement between the Issuer and BH Europa UAB, dated 19 July 2016, as the last time amended on 5 July 2017, regarding a loan facility amounting to EUR 5,000,000 granted by the Issuer to BH Europa UAB for a term expiring on 1 January 2027. As of 31 March 2018, the principal balance outstanding was EUR 3,290,055. The loan shall be repaid in full at maturity. The loan shall bear interest at an annual rate of 3.9 per cent. The annual interest shall be paid once per year on 31 December of the corresponding year.
- 2. Loan facility agreement between the Issuer and BH Lincona OÜ, dated 7 July 2011, as the last time amended on 31 December 2016, regarding a loan facility of EUR 4,300,000 granted by the Issuer to BH Lincona OÜ for a term expiring on 1 January 2027. As of 31 March 2018, the principal balance outstanding was EUR 3,480,000. The loan shall be repaid in one bullet instalment at maturity and shall bear interest at an annual rate of 3.7 per cent.
- 3. Loan facility agreement between the Issuer and BH Domus PRO UAB, dated 7 August 2013, as the last time amended on 26 September 2017, regarding a loan facility, in total amounting to EUR 18,500,000 granted by the Issuer to BH Domus PRO UAB for a term expiring on 1 January 2027. As of 31 March 2018, the principal balance outstanding was EUR 6,282,089. The loan shall be repaid in full at maturity. The loan shall bear interest at an annual rate of 3.7 per cent. The annual interest shall be paid once per year at the end of the calendar year.
- 4. Loan agreement between the Issuer and BOF Sky SIA, dated 23 November 2012, as the last time amended on 31 December 2016, regarding a loan facility amounting to EUR 4,400,000 granted by the Issuer to BOF Sky SIA for a term expiring on 1 January 2027. As of 31 March 2018, the principal balance outstanding was EUR 1,575,000 The loan shall be repaid in full at maturity. The loan shall bear interest at an annual rate of 3.7 per cent. The annual interest shall be paid once per year on 31 December of the corresponding year.
- 5. Loan agreement between the Issuer and BH CC Plaza OÜ, dated 6 March 2013, as the last time amended on 13 February 2018, regarding a loan facility amounting to EUR 19,000,000 granted by the Issuer to BH CC Plaza OÜ for a term expiring on 1 January 2027. As of 31 March 2018, the principal balance outstanding was EUR 18,573,741. The loan shall be repaid in full at maturity. The loan shall bear interest at an annual rate of 3.8 per cent. The annual interest shall be paid once per year on 31 December of the corresponding year.
- 6. Loan agreement between the Issuer and BH P80 OÜ, dated 7 July 2016, as amended on 31 December 2016, regarding a loan facility amounting to EUR 7,500,000 granted by the Issuer to BH P80 OÜ for a term expiring on 1 January 2027. As of 31 March 2018, the principal balance outstanding was EUR 6,290,000. The loan shall be repaid in full at maturity. The loan shall bear interest at an annual rate of 3.7 per cent. The annual interest shall be paid once per year on 31 December of the corresponding year.
- 7. Loan agreement between the Issuer and Kontor SIA, dated 22 August 2016, as amended on 31 December 2016, regarding a loan facility amounting to EUR 6,900,000 granted by the Issuer to Kontor SIA for a term expiring on 1 January 2027. As of 31 March 2018, the principal balance outstanding was EUR 5,436,038. The loan shall be repaid in full at maturity. The loan shall bear interest at an annual rate of 3.7 per cent. The annual interest shall be paid once per year on 31 December of the corresponding year.
- 8. Loan agreement between the Issuer and Kontor SIA, dated 29 September 2016, as amended on 31 December 2016, regarding a loan facility amounting to EUR 3,000,000 granted by the Issuer to Kontor SIA for a term expiring on 1 January 2027. As of 31 March 2018, the principal balance outstanding was EUR 2,900,000. The loan shall be repaid in full at maturity. The loan shall bear interest at an annual rate of 3.7 per cent. The annual interest shall be paid once per year on 31 December of the corresponding year.
- 9. Loan agreement between the Issuer and Pirita Center OÜ, dated 15 December 2016, regarding a loan facility amounting to EUR 6,700,000 granted by the Issuer to Pirita Center OÜ for a term expiring on 1 January 2027. As of 31 March 2018, the principal balance outstanding was EUR 5,462,500. The loan shall be repaid in full at maturity. The loan shall bear interest at an annual rate of 3.8 per cent. The annual interest shall be paid once per year on 31 December of the corresponding year.
- 10. Loan agreement between the Issuer and BH Duetto UAB, dated 31 January 2017, regarding a loan facility amounting to EUR 7,200,000 granted by the Issuer to BH Duetto UAB for a term expiring on 1 January 2027. As of 31 March 2018, the principal balance outstanding was EUR 4,261,000. The loan shall be repaid in full at maturity. The loan shall bear interest at an annual rate of 3.9 per cent. The annual interest shall be paid once per year on 31 December of the corresponding year.

11. Loan agreement between Vainodes Krasti SIA and the Issuer, dated 28 December 2017, regarding a loan facility amounting to EUR 10,000,000 granted by Vainodes Krasti SIA to the Issuer for a term expiring on 31 December 2018. As of 31 March 2018, the principal balance outstanding was EUR 3,037,631. The loan shall be repaid in full at maturity. The loan shall bear interest at an annual rate of 2.0 per cent. The annual interest shall be paid once per year on 31 December of the corresponding year

7.17. LEGAL AND ARBITRATION PROCEEDINGS

During the last 12 months period there have not been any governmental, legal or arbitration proceedings which may have, or have had in the recent past significant effects on the Issuer's and/or the Management Company's, acting for the benefit of the Issuer, financial position or profitability.

8. FINANCIAL AND TREND INFORMATION

8.1. HISTORICAL FINANCIAL INFORMATION

The Issuer's consolidated audited annual reports as of and for the financial years ended 31 December 2016 and 2017 and consolidated audited financial statements of BOF for the financial year ended 31 December 2015, the unaudited consolidated interim reports of Baltic Horizon Fund for the three month period ended 31 March 2018 (prepared according to the IFRS) and reviewed consolidated interim reports of Baltic Horizon Fund for the three month period ended 31 March 2018 are incorporated by reference (see section 4.2).

8.2. SIGNIFICANT CHANGES IN FINANCIAL OR TRADING POSITION

Since 31 March 2018 - the last reporting date of the Issuer - the main financial and operational developments have been as follows:

On 8 May 2018, the Issuer successfully issued 5-year Unsecured Notes of EUR 30 million which bear a fixed rate coupon of 4,25% to be paid quarterly. Proceeds in amount of EUR 15.9m were used for loans refinancing. The Issuer renegotiated the terms of these loans:

- The Issuer prepaid EUR 1.0m for Lincona bank loan while the bank agreed to reduce its margin from 1,55% to 1,40% and amortization from EUR 0.16m per annum to zero;
- The Issuer prepaid EUR 1.6m for Pirita bank loan while the bank agreed to reduce its margin from 1,55% to 1,40% and amortization from EUR 0.13m per annum to zero;
- The Issuer prepaid EUR 8.0m for Postimaja and CC Plaza bank loan while the bank agreed to reduce its margin from 1,46% to 1,18% and amortization from EUR 0.63m per annum to zero;
- The Issuer prepaid EUR 3.0m for Vainodes bank loan while the bank agreed to reduce its margin from 1,80% to 1,55% and amortization from EUR 0.26m per annum to zero;
- The Issuer prepaid EUR 1.7m for Domus PRO bank loan while the bank agreed to reduce its margin from 1,75% to 1,55% and amortization from EUR 0.52m per annum to zero;
- The Issuer prepaid EUR 0.6m for Duetto bank loan and reduce its amortization from EUR 0.16m per annum to zero.

On 4 May 2018, the Issuer announced a quarterly dividend of EUR 0.024 per unit for Q1 2018 which was paid out on 24 May 2018. The dividend represented a 1.8% quarterly dividend yield on the Unit market price on Nasdaq Tallinn on the day of the announcement (EUR 1.30).

The Issuer expects to publish the unaudited consolidated interim report for the six month period ended 30 June 2018 during week 35 of this year via Nasdaq Tallinn. The Issuer expects the results to show continuance of similar tendencies as in Q1 2018.

8.3. TREND INFORMATION

There has been no material adverse change in the prospects of the Issuer since the date of the audited consolidated annual report of the Issuer for 2017.

As at the date of this Listing Prospectus there are no information on any known trends, uncertainties, demands, commitments or events that are reasonably likely to have a material effect on the Issuer's prospects and the industries in which the Issuer operates.

8.4. FUTURE OUTLOOK

The Issuer has not made any profit forecast or profit estimate in this Listing Prospectus.

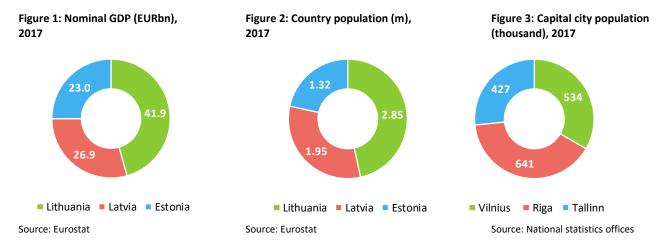
9. INDUSTRY AND MARKET OVERVIEW

9.1. MACROECONOMIC OVERVIEW 2

This section discusses the current macroeconomic situation and its outlook in the Baltic States. Unless stated otherwise, historical macroeconomic data presented in the section was sourced from Eurostat.

All three Baltic States are members of the EU and have euro as the national currency. Lithuania has the largest economy of the Baltic countries. In 2017, Lithuania's GDP amounted to EUR 41.86.6bn whereas Latvia's was EUR 26.9bn and Estonia's was EUR 23.0bn. The differences are primarily explained by population size. Lithuania with 2.8m of people is the largest followed by Latvia with 1.9m and Estonia with 1.3m. In terms of productivity, Lithuania and Latvia are very similar – 2017 GDP per capita of EUR 14.8 thousand and EUR 13.9 thousand respectively – while Estonia's GDP per capita is somewhat higher at EUR 17.5 thousand.

Approximately 1.6m people live in the capital cities of the Baltic States representing approximately a quarter of total population in the countries. The largest city is Riga, the capital of Latvia, with population of 641 thousand. It is located on the shore of the Baltic Sea at the southern tip of the Gulf of Riga. Riga is also Latvia's largest sea port. Vilnius, the capital of Lithuania and the second largest city in the Baltics, has a population of 534 thousand. It is based in the south east of Lithuania. Thanks to its relatively close location to Minsk, the capital of Belarus with 1.9m population, Vilnius is a popular shopping destination for Belarussians. Tallinn has the smallest population of the three Baltic capital cities – 427 thousand people live in the capital of Estonia. It is located on Estonia's north coast and is also the country's most active port. Helsinki is just on the opposite side of the Gulf of Finland or less than 2 hours by ferry away from Tallinn. Tallinn – Helsinki ferry route is one of the most active in the Baltic Sea.



Baltic economies have been among the fastest growing in the EU. Their GDP growth has significantly outperformed the EU average. Over the period from 2008 to 2017, annual real GDP growth averaged 4.2% in Lithuania (the 2nd fastest in the EU), 3.9% in Latvia (the 5th fastest) and 4.0% in Estonia (the 3rd fastest). In contrast, the overall EU's GDP expanded by only 1.6% real per annum over the same period.

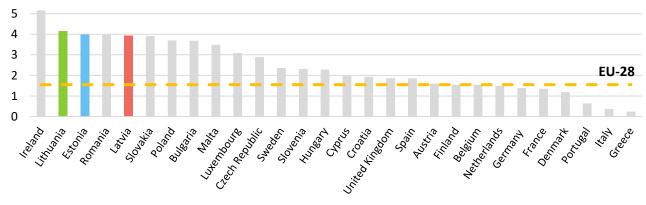
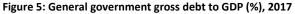
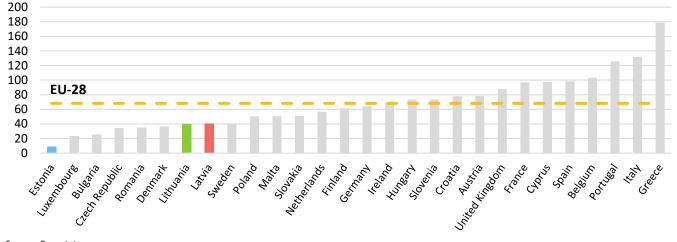


Figure 4: Average annual real GDP growth (%), 2000-2017

Source: Eurostat

Confidence in the EU economy, especially its southern states, was hit by sovereign debt crisis that started in 2010. However, government finances of the Baltic States stand out in the European context as prudent, fiscally responsible and not overburden by debt. The Baltic countries have one of the lowest government debt levels in the EU. Whereas the overall EU had a gross debt to GDP ratio of 81.6% at the end of 2017, Estonia's government debt amounted to only 9.0% of GDP (the lowest in the EU) and Latvia's and Lithuania's to 40.1% and 39.7% of GDP respectively (the 7th and the 8th lowest respectively). Healthy debt levels mean a greater potential for economic expansion as governments can concentrate on supporting growth rather than reducing debt which is normally implemented through aggressive austerity measures which depress economic growth.





Source: Eurostat

When speaking of a demographic situation in the Baltics, a distinction has to be made between total country population and population in capital cities. Demographic trends in Baltic capital cities have been significantly more positive than in the overall region. Declines in capital cities population have been substantially smaller compared to decreases in country populations and, more importantly, since 2013 Baltic capital cities have been growing in size (see Figure 6). This is attributable to two major trends. Firstly, because of internal migration, people from smaller towns and cities have been moving to capitals - economic and cultural centers. Secondly, residents of capital cities have been less likely to emigrate abroad than those living in other regions. The Management Company expects these trends to continue. The healthier demographic situation in capital cities supports the Issuer's investment strategy to focus on properties located in capitals. On the other hand, total Baltic population dynamics have improved as well. After annual declines peaked at 2% in 2010 caused by increased emigration due to a recession in 2009, they have normalized in the territory of 0.5-1.0% per annum in Lithuania and Latvia, whereas Estonia has already had three consecutive years of positive net migration

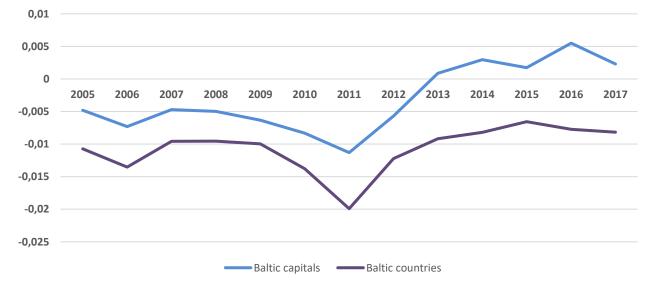


Figure 6: Population growth per annum

Source: Eurostat, national statistics offices

The Baltic States rank relatively high in World Bank's Ease of Doing Business index which evaluates business regulations and their enforcement. The index indicates how easy it is to set up a new business and operate it. According to June "Doing Business 2018" report, Estonia is 12th, Lithuania 16th and Latvia 19th out of 190 world countries. They outrank such developed countries as France

(31st), the Netherlands (32nd) and Switzerland (33rd) as well as such emerging economies as Poland (27th), Czech Republic (30th) and Hungary (48th). The Baltic States also fare well in Global Competitiveness Index (GCI) rankings, conducted by World Economic Forum. This index defines competitiveness as the set of institutions, policies and factors that determine the level of productivity of a country. The level of productivity, in turn, sets the level of prosperity that can be earned by an economy. Based on GCI 2017-2018 rankings, out of 138 countries Estonia stands at 29th position, Lithuania at 41st and Latvia at 54th. They outrank such states as Slovakia (59th), Hungary (60th) and Croatia (74th).

The Baltic economies are closely interrelated with Nordic countries: Sweden, Finland, Denmark and Norway. Scandinavian firms are among the largest investors in the Baltics. They are especially prominent in financial and telecommunications sectors. The largest Baltic banks belong to Swedbank, SEB, Nordea (all three from Sweden), DNB (Norway) and Danske (Denmark). The largest Baltic telecommunications companies, fixed-line and mobile network operators, are owned by Teliasonera, Tele2 (both from Sweden) and Elisa (Finland). Other major Nordic companies with substantial investments in Baltics include ICA Gruppen (owner of supermarket chains, headquartered in Sweden), Calsberg (a brewer based in Denmark), Ericsson (a technology firm based in Sweden), Neste (an oil refiner and petrol retailer based in Finland). Moreover, Scandinavian countries are very important trading partners. In 2017 they accounted for 37% of exports from Estonia, 15% of exports from Latvia and 10% of exports from Lithuania.

Lithuania

Lithuania's economy has been successfully recovering after the global financial crisis with average real GDP growth of 3.6% per annum over 2011-2017. The recovery was driven at first by strong exports and more recently by increasing private consumption. Exports were boosted by an internal devaluation – reductions in employee compensation in both private and public sectors – which the country underwent in 2009-2011. That raised competitiveness of Lithuania's exports in foreign markets. Households, on the other hand, were gradually increasing consumption as unemployment declined, real wage growth returned and consumer confidence improved.

In 2017 Lithuania achieved real GDP growth of 3.8%, and inthe first quarter of 2018, the economy expanded at a rate of 3.6% compared to the same period of the previous year. The fall in unemployment is expected to slow this year and the net international migration balance is improving.

Declines in energy and food prices led to the period of subdued inflation or even deflation which was recorded in 2015. Lower energy prices were good news to Lithuania (since it is a net energy importer) and its consumers who, thanks to lower fuel and heating bills, had more spare money to spend. However, due to a recovery in energy prices and food and service price increases, the rate of inflation rose to 3.7% in 2017.

Lithuanian labour market has been gradually improving with unemployment declining and wages returning to growth in real terms. Unemployment rate fell from 15.4% in 2011 to 7.1% in 2017 – slightly lower than 7.6% unemployment in the EU and substantially below 9.1% in the euro area. Average real wage growth has exceeded 4% per annum in real terms every year since 2013.

Government budget deficit was gradually contracting since 2012 and in 2016 a surplus of 0.3% of GDP was reached – the best result in the modern history of Lithuania. The next year, Lithuania's budget surplus increased to 0.5%, supported by strict expenditure control and effective tax revenue collection. The achieved surplus compares favourably against average deficits of 0.9% in the euro area and 1.0% in the EU in 2017.

Table 10: Macroeconomic indicators.	historical data and forecasts – Lithuania
Table 10. Macroccononne maleators,	

	2013	2014	2015	2016	2017
Real GDP growth, %	3.5	3.5	2.0	2.3	3.8
Nominal GDP, EURbn	35.0	36.6	37.3	38.6	41.9
CPI growth, %	1.2	0.2	-0.7	0.7	3.7
Unemployment rate, %	11.8	10.7	9.1	7.9	7.1
Compensation of employee per head real growth, %	4.3	4.6	6.3	4.1	4.8
General government budget balance, % of GDP	-2.6	-0.7	-0.2	0.3	-0.5
General government gross debt, % of GDP	38.8	40.5	42.6	40.1	39.7
Retail trade (excl. cars and motorcycles) real growth, $\%$	4.8	5.3	5.4	6.5	4.6

Source: Eurostat

Latvia

Over the period from 2011 to 2017 Latvia's economy was growing by real 3.5% per year on average thanks to recovering domestic expenditure and expansion in exports. Country-wide reduction in wages over 2009-2010 led to lower production costs and, in turn, strengthened Latvia's competitiveness in global markets. On the other hand, rising employment and wage growth that returned in 2012 were fuelling consumption. Somewhat slower economic growth of 2.0% in 2016 was impacted by a fall in investments as a transition to a new programming period of the EU structural funds caused delays in their disbursements. This particularly affected a

Latvian construction sector. However, the economy returned to higher growth in 2017 as it expanded by 4.5% in real terms during the year – this is the fastest GDP growth rate in six years. Soaring construction, rising merchandise exports, vibrant retail trade and financing from EU structural funds all played a part. A drop in inflation was observed in Latvia since 2013 thanks to a decrease in fuel prices and cheaper food, came to a halt in 2017, when prices rose by 4.5%.

Latvia showed exemplary fiscal responsibility in recent years. Its government reached a balanced budget in 2016 – the first time in the period from 2005 – as revenue from excise duties, corporate income tax and VAT exceeded expectations while savings were achieved on the expenditure front. In 2017 the country had to deal with the failure one of its banks, ABLV, but the risk of contagion is minimal and no major effects on the economy are expected.

2017	2016	2015	2014	2013	
4.5	2.2	3.0	1.9	2.4	Real GDP growth, %
26.9	25.0	24.4	23.6	22.8	Nominal GDP, EURbn
. 2.9	0.1	0.2	0.7	0.0	CPI growth, %
8.7	9.6	9.9	10.8	11.9	Unemployment rate, %
4.0	5.9	7.6	6.8	5.2	Compensation of employee per head real growth, %
-0.5	0.0	-1.3	-1.6	-0.9	General government budget balance, % of GDP
40.1	40.5	36.3	40.7	39.0	General government gross debt, % of GDP
4.3	2.1	4.9	3.6	4.0	Retail trade (excl. cars and motorcycles) real growth, %
;	40.5	36.3	40.7	39.0	General government budget balance, % of GDP General government gross debt, % of GDP Retail trade (excl. cars and motorcycles) real growth, %

Table 11: Macroeconomic indicators, historical data and forecasts – Latvia

Source: Eurostat

Estonia

Post-crisis recovery in Estonia was driven primarily by expanding household consumption which was supported by real wage growth and rising employment. The country achieved average real economic growth of 3.6% per year over 2011-2017. Estonia boasts exemplary government finances.

In 2015-2016 Estonia recorded slower real GDP growth of below 2% mainly affected by weak investment activity while the economy was driven by strong private expenditure. Investments were hurt both by lower disbursements from the EU structural funds impacted by the transition to a new programming period as well as weaker business investment in equipment and construction. However, a return to faster growth was recorded in 2017 when Estonian economy expanded by 4.9%. Employment in the 15-74 age group reached 67.8% in 2017, the highest in the EU. Low investment appetite of the business sector remains somewhat of a problem -in 2017 capital spending finally started to increase in absolute terms, but as a share of business sector revenue, there is little change.

Before 2014 consumer prices in Estonia were growing by more than 3% per annum. But due to a fall in global oil prices, inflation slowed down materially and was below 1% in 2014-2016 boosting disposable income of Estonian households. Price pressure came back in 2017, with CPI increasing by 3.7% - one of the fastest rates in the EU.

Estonia's labour market delivered a significant improvement with unemployment rate dropping from 12.3% in 2011 to 6.3% in 2017 – the lowest level among the Baltic States. In 2016, Estonia adopted a labour market reform to encourage pensioners to return to workforce.

Estonia remains EU's most fiscally responsible member. In 2017, Estonia recorded a budget deficit of 0.3 per cent of GDP (EUR 66.1m), whereas the country's gross public debt of 9 per cent of GDP remains by far the lowest in the whole EU (Luxembourg is second with 23%).

Table 12: Macroeconomic indicators, historical data and forecasts – Estonia

	2013	2014	2015	2016	2017
Real GDP growth, %	1.9	2.9	1.7	2.1	4.9
Nominal GDP, EURbn	18.9	19.8	20.3	21.1	23.0
CPI growth, %	3.2	0.5	0.1	0.8	3.7
Unemployment rate, %	8.6	7.4	6.2	6.8	6.3
Compensation of employee per head real growth, %	1.9	3.7	5.7	4.9	3.7
General government budget balance, % of GDP	-0.2	0.7	0.1	-0.3	-0.3
General government gross debt, % of GDP	10.2	10.7	10.1	9.5	9.2
Retail trade (excl. cars and motorcycles) real growth, %	1.6	7.2	4.7	4.0	1.7

Source: Eurostat

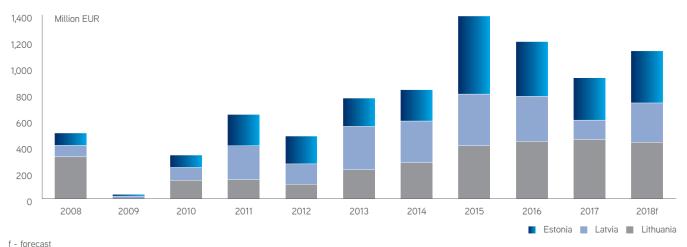
9.2. PROPERTY MARKETS

This section provides a review of Baltic commercial property markets. It focuses on a transaction market and office and retail sectors. The review have been prepared using data and research provided predominantly in annual Colliers Baltic Real Estate Market Overviews, the latest of which was published in March 2018.

Baltic transaction market

After a record-breaking 2015 and active 2016, transaction volume in the Baltics in 2017 amounted to EUR 925 million in total, thus remaining considerably below the previous year's results. The year was marked by a lack of large transactions in Estonia and Latvia, resulting in total investment volume in the Baltic States being 23 per cent less than in 2016. The retail segment remained the most favoured choice by investors, attracting 40 per cent of total volume in 2017, followed by the office sector (31 per cent) and the industrial segment (22 per cent). Mostly the same players continued to dominate the Baltic investment market in 2017. Further compression of prime yields was recorded in all commercial real estate segments in all three Baltic States. In 2017, investment* in the Lithuanian commercial real estate market reached EUR 450 million, increasing by 2.4 per cent compared to the previous year. Economic growth and favourable market conditions, coupled with capital availability, created strong preconditions for vibrant investment activity throughout the year. At the same time, the year was marked by a lack of large transactions in Estonia and Latvia and a widening gap between the expectations of owners and investors, leading to subdued investment volume. In Estonia, total investment volume amounted to EUR 325 million or 23 per cent down on 2016. In Latvia, the year closed with total investment volume of EUR 149 million, which was the lowest in four years. However, it is also important to note that investments in development schemes in Latvia are high, totalling an additional EUR 207 million in 2017. Average transaction size across the market as a whole was EUR 3.6 million in 2017 (compared with EUR 4.1 million in 2016). Ca 56 per cent of total volume in 2017 consisted of deals above the EUR 10 million threshold. At the same time, * Colliers includes in investment volumes office, industrial, retail, hotels and multiresidential apartment property deals over EUR 0.4 million. approx. 75 per cent of the total number of transactions in 2017 in the Baltic States comprised deals of less than EUR 3 million. Baltic investors were the most active in the market, responsible for 52 per cent of total volume in the Baltic States, followed by international and Nordic investors, accounting for 32 per cent and 16 per cent of total volume respectively. In Estonia, Nordic capital was responsible for almost one-fifth of acquisitions, while foreign capital in total was behind more than 65 per cent of invested volume in 2017. The Latvian market continues to be dominated by local investors (incl. local Baltic investors). Among Baltic investors in Latvia, Estonians are responsible for more than half of investment volume, followed by domestic investors. International investments were mainly represented by acquisition of four K-Rauta stores by W. P. Carey. The Lithuanian investment market continued to gain the confidence of both local and international investors. Baltic investors were responsible for 58 per cent of total volume, followed by international (22 per cent) and Nordic investors (20 per cent). The share of TOP5 investors - W. P. Carey, Baltic Horizon, East Capital, Colonna, Eastnine - amounted to one-third of total investment volume in 2017.

Dynamics of Investment Volume in the Baltic States

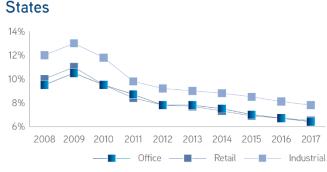


Source: Colliers International

In 2017, the retail segment attracted the biggest share of investment (40 per cent), up from 35 per cent in 2016, being the main investment activity driver in all three Baltic States throughout the year. Following the acquisition of Kesko Senukai LC in Kaunas - the largest deal of 2016 - the American fund CPA:17 - Global, managed by W. P. Carey Inc., considerably expanded its portfolio with the acquisition of 11 Kesko Senukai stores and a logistics property in Lithuania. In addition, 7 DIY stores were acquired in Latvia and Estonia. Total transaction value stood at EUR 127 million, which was implemented through the acquisition of 70 per cent of shares in Baltic Retail Properties. Other notable deals in the retail segment included the sale of Postimaja SC in Tallinn for EUR 34.4 million to Baltic Horizon, the acquisition of GO9 SC by Lords LB and retail and administrative premises at Gedimino Ave. 20 in Vilnius by

Sportland LT. Investment in the office segment attracted the second biggest share of total transaction volume in the Baltic States in 2017, accounting for 31 per cent of total volume. Notable deals in the office segment included acquisition of the Vertas BC by Eastnine for EUR 29 million, Business Centre 135 by Capitalica Baltic Real Estate Fund I, the Duetto BC (stage I) by Baltic Horizon and new office building Penta BC under construction by Technopolis in Vilnius, sale of the Hobujaama 4 office building to Colonna and the newly constructed Veerenni Health Centre to an international investor (managed by Zenith Capital) in Tallinn and sale of the Vainodes 1 office building to Baltic Horizon and the Ostas skati office building in Riga.

Compression of prime investment yields continued in 2017, driven by cheap financial capital, shortage of investment grade products and strong investor appetite. In Vilnius, the lowest yields were recorded among prime retail and office properties (6.5 per cent), while the highest yields remained in the industrial segment (8.0 per cent). In Riga, prime yield for industrial objects compressed to 7.75 per cent, with prime retail and office yields experiencing a decline to 6.5 per cent. In Estonia, prime yields continued to compress slightly by 10 - 20 bps throughout 2017 to 6.25 per cent in the office sector, 6.5 per cent in the retail sector and remained at 7.75 per cent in the industrial sector.



Average Prime Yield Dynamics in the Baltic

Source: Colliers International

In 2018, the investment market is expected to remain reasonably active as most investors have capital available and are constantly looking for good quality cashflow properties. Colliers foresees transaction volume in 2018 increasing to the level of 2016 as a promising potential transaction pipeline is forming for 2018. However, increase in volume also presumes conclusion of several larger deals. Sector-wise, the office and retail sectors will remain the most favoured by investors, international and local alike. The hotel, healthcare, and wellness segments as well as other alternative assets are expected to capture more interest from investors in the coming years as an option to diversify portfolios. Commercial properties located in capital cities will remain the top priority for investors. In addition, Lithuania's second largest city, Kaunas, is becoming more attractive for investors. The search for higher investment returns in comparison to the Nordic and Western region will continue to appeal to growing interest from European and global investors, leading to expansion of their portfolios as well as entry of new notable players. Prime yields remain under pressure as supply of investment-worthy assets remains scarce. Banks will continue to offer attractive financing conditions. However, their cautious internal asset valuations may pose challenges for high LTV seekers. The market will remain seller-friendly, making 2018 a good time for divestments.

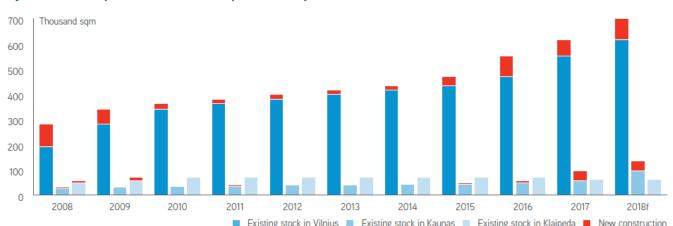
Lithuania

Office

In 2017, the Vilnius office market was highly dynamic in terms of both office space supply and demand. Nine speculative office projects were completed during the year, bringing to the market 66,000 sqm of modern office space. Consequently, total stock grew by 12 per cent y-o-y. Looking at future perspectives, office market development shows no signs of slowing down, with an extensive pipeline of new projects planned for 2018 totalling 82,200 sqm of new leasable office space. Demand for modern office space in the capital city reached phenomenal heights. Take-up surpassed office space volume constructed during the year, achieving an impressive record - ca 85,000 sqm of office space leased throughout 2017. As previously, intense activity in the lease market was driven by SSCs and ICT companies. Telia and

Danske Bank Global Service Lithuania signed the largest lease agreements of the year, each for 15,000 sqm – to occupy the whole S7 BC (2nd stage) and S7 BC (3rd stage). At the same time, expansion of serviced offices gained momentum, reflecting increasing demand for smalland flexible office space solutions. The Kaunas office market witnessed a historic wave of new supply, amounting to 41,000 sqm of new leasable office space. As a result, total stock grew by as much as 74 per cent y-o-y. New supply demonstrated positive qualitative changes, corresponding to the office standards of international companies. 2018 is forecast to be just as active in office development, recording further large stock growth with 40,500 sqm of new modern office space. In contrast to Vilnius, demand in Kaunas was not as buoyant, falling behind new construction volume. However, take-up also stood higher than ever before - at over 25,000 sqm, of which IT and financial companies accounted for half of leases. An abundance of high quality office projects is expected

to improve business conditions and attract new foreign capital. The Klaipeda office market was tranquil, with no new projects commissioned in 2017. A breakthrough in new supply is not forecast for 2018 as office development will remain highly limited. This is connected to a higher vacancy level in the port city and passive demand for new office space.



Dynamics of Speculative Office Space in Major Cities of Lithuania

f - forecast

Source: Colliers International

The Vilnius office market will remain the most dynamic in Lithuania, followed by Kaunas, which is currently experiencing a rapid pace of development. Meanwhile, Klaipeda will continue to significantly lag behind Vilnius and Kaunas in terms of new development due to existing oversupply and low market activity. Market absorption in the capital city will remain highly reliant on the entry and expansion of international companies. In addition, Kaunas has potential to attract new international players, supported by new highquality office space and availability of technological talent. The co-working marketplace is expected to further expand throughout the country, supported by a need for small and flexible office space as well as a rising start-up culture. New supply in Vilnius is expected to challenge rent rates for older, especially Class B2, business centres. Downward pressure on rent rates is also expected in Kaunas due to active office development, while in Klaipeda rent rates are forecast to fluctuate within the same ranges. In 2018, vacancy is expected to persist at a high level in Kaunas and grow slightly in Vilnius due to new developments, whereas in Klaipeda vacancy is likely to further decrease due to limited new development.

New Speculative Office Projects under Construction in Vilnius

PROJECT	ADDRESS	CLASS	DEVELOPER	OPENING YEAR
Business Stadium West BC	Rinktines St. 3	А	Hanner	
S7 BC, 2nd stage	Saltoniskiu St. 7	A	M.M.M. projektai	
3 Bures BC, expansion	Giedraiciu St. 3	А	Eastnine	
Link BC	Saltoniskiu St. 9B	А	Baltijos Gildija	
Duetto BC, 2nd stage	Spaudos St. 8	B1	YIT Kausta	2018
Park Town BC, 1st stage West Hill	Lvovo St. 105A	A	MG Valda	2018
Zveryno verslo fabrikas BC	Saltoniskiu St. 29	B1	ZIA Valda	
Asgaard Keys BC	Ukmerges St. 124	А	Asgaard Property	
Administrative Building	Boksto St. 6	B1	Ogvy	
Green Hall BC, 3rd stage	Upes St.	А	SBA Group	
S7 BC, 3rd stage	Saltoniskiu St. 7	А	M.M.M. projektai	
Park Town BC, 2nd stage East Hill	Lvovo St. 105A	А	MG Valda	2019
Live Square BC	Dainavos St. 3	А	Eika	
TOTAL GLA, SQM		116,220		

Source: Colliers International

Strong demand for quality office space in the Vilnius office market decreased vacancy in Class A business centres, leaving it as low as 1 per cent at the end of 2017, as well as stimulating slight growth of rent rates. In contrast, Class B business centres faced a more competitive environment in retaining and attracting new tenants. Vacancy was considerably higher than in Class A business centres, reaching 5.9 per cent, which maintained rent rates unchanged. Overall, vacancy in the Vilnius office market stood at 4.3 per cent on average, recording a 2 per cent y-o-y decrease despite large new supply commissioned during the year. New supply in the Kaunas office market was not absorbed as successfully as in the capital, accounting for ca 60 per cent of all vacant space. Consequently, the

vacancy rate was twice as high as in the previous year, reaching 14.9 per cent at the end of 2017, allowing companies a choice of expansion and relocation opportunities. Active development of new office projects kept rent rates at a competitive level, with a decrease registered in rent rates for Class B1 office space. Lack of new projects in the Klaipeda office market led to absorption of existing oversupply. Consequently, vacancy declined to 11 per cent, indicating a 2.5 per cent y-o-y decrease. In addition, vacancy remained being largely formed by a few less successful projects, which created preconditions for growth of rent rates in Class B1 business centres that correspond to market needs.

Dynamics of Rent Rates* in Vilnius

Dynamics of Vacancy Rates in Vilnius

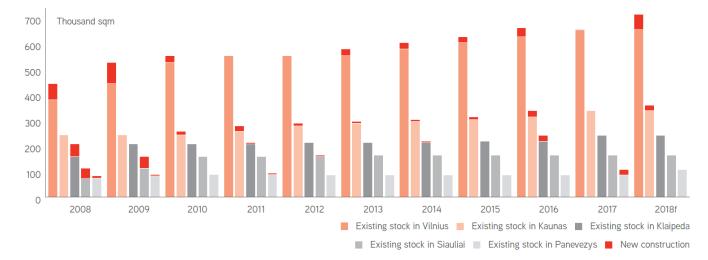


 ^{* –} asking rent rates (EUR/sqm/month) excluding VAT and operating expenses Source: Colliers International

📕 Class A 📕 Class B1 📕 Class B2

Retail

In 2017, the retail market in Lithuania was guite tranguil. Among the largest cities in Lithuania, only Vilnius and Panevezys recorded an increase in supply*. The capital city saw completion of the IKEA store expansion, while a new Depo store opened in Panevezys. Latvian building materials and household goods chain Depo opened its first store in Klaipeda in 2016. By the end of 2018, the chain is expected to expand by two stores in Vilnius and one in Kaunas. In addition, another store is planned in Siauliai. Development of the DIY segment is connected to an active residential market. An active and healthy lifestyle remained a prominent trend. Developer VPH announced that the VNO Business & Retail Park (1st stage) will be solely occupied by French sporting goods giant Decathlon, which is expected to open its doors in 2018. The new project will create synergy with the IKEA store and Nordika SC situated nearby. Besides, in 2017, Decathlon launched its e-commerce platform in Lithuania. The Vilnius retail market is expected to witness more development further ahead. In 2019, Ogmios Group plans to present a new large shopping centre close to the western bypass, which will be dedicated to fashion outlets and leisure. In addition, Akropolis Group plans to construct a second shopping centre in the former Velga factory territory in 2021. In 2017, major shopping centres continued to renew, adapting to changes in consumer behaviour and the growing role of e-commerce. Coupled with a pinnacle in wellness, several new health clubs opened in Vilnius and Kaunas. Nevertheless, shopping centre managers continued to seek new ways to attract visitors of all ages. Mega SC in Kaunas opened CurioCity, a 1,500 sqm educational and entertainment centre for children, and Zoopark, the first pet zoo in Lithuania, occupying 500 sqm. In 2018, Panorama SC in Vilnius will form a 1,000 sqm shop-in-shop area dedicated to gourmet stores. New unique concepts and innovation will continue to gain importance in the future.

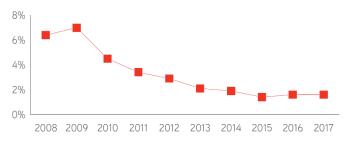


Dynamics of Retail Space in Major Cities in Lithuania

f – forecast Source: Colliers International

In 2017, the Lithuanian retail market welcomed several new players. Among them, German fashion retailer Orsay opened three stores in major shopping centres across the country: Europa SC in Vilnius, Mega SC in Kaunas, and RYO SC in Panevezys. Polish sportswear company 4F opened its first store at Panorama SC in Vilnius. In addition, discount apparel and household goods retailer Pepco opened its first store in Lithuania, selecting Arena SC in Marijampole, with expansion plans to open 50 stores in the country by 2020. Grocery retailers remained the most active in the Lithuanian retail market. Driven by fierce competition, grocery chains continued to open new stores and renovate old ones, simultaneously closing stores that do not deliver acceptable results. Finnish hypermarket chain Prisma withdrew from the Lithuanian market due to lack of competitiveness. Part of their premises was replaced by Maxima, which opened a 6,500 sqm Maxima XXX store at Ozas SC in Vilnius and a 3,000 sqm Maxima XX store at River Mall in Kaunas. 2017 saw further growth in retail trade turnover, although at a slower pace compared to the previous year, challenged by higher inflation. In 2017, e-commerce continued to demonstrate double-digit turnover growth of 26.1 per cent y-o-y. Facing the growing importance of e-commerce, more retailers are likely to implement an omni-channel strategy, which integrates bricks-and-mortar retail with ecommerce. In 2017, rent rates continued to grow to varying degrees, mainly depending on the city as well as the type and size of premises. Rent rates increased for small and medium retail units, while anchor tenants further secured stable rent rates across all major cities. The largest growth in rent rates was observed in the capital, reaching 3 per cent y-o-y on average, while Kaunas and Klaipeda saw lighter growth of 2 per cent y-o-y on average. Vacancy in major shopping centres persisted at a low level, standing below 2 per cent in major cities throughout the country. This is connected to high demand for retail space and calculated development of new shopping centres, resulting in landlord dominance in the Lithuanian retail market.

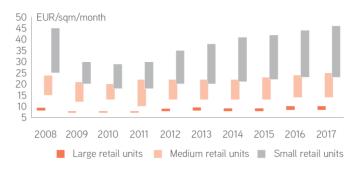
Dynamics of Vacancy Rate in Major Shopping Centres in Vilnius



Source: Colliers International

Shopping centres will continue to improve the tenant mix, attracting new names to the Lithuanian market. The retail grocery segment will remain the most dynamic due to fierce competition and strategic changes among major market players. Careful planning of new shopping centres will maintain low vacancy levels in 2018, in turn leading to growth in rent rates, mostly for small and medium retail units. Changes in consumer behaviour will motivate retailers to invest in the synergy between traditional and e-commerce as well as to introduce innovative technologies. Changes in wages and prices, demographic trends and e-commerce expansion will continue to influence the retail market, along with general economic tendencies throughout the country and worldwide.

Dynamics of Rent Rates* in Major Shopping Centres in Vilnius



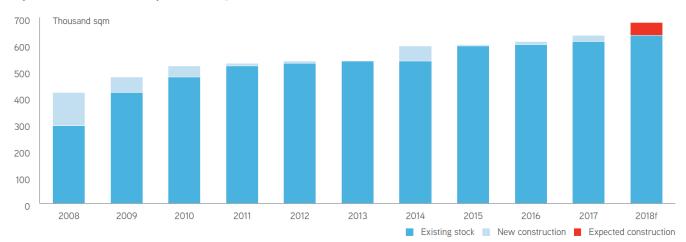
* - asking rent rates (EUR/sqm/month) excluding VAT and operating expenses Source: Colliers International

Latvia

Office

In 2017 the Riga office market saw completion of four new office projects with total GLA above 23,000 sqm and more than GLA 153,000 sqm with 14 projects under construction. Positive sentiment in the segment has encouraged developers to launch construction of previously halted projects. The global trend of growing demand from Global Business Service companies (GBS; including SSC and BPO companies) extends to Riga as well. In general, rents remained at the previous year's level, though the lower bound of rents for Class B1 offices saw a slight rise. Due to strong demand for high-quality offices, the vacancy rate for Class A premises experienced a slight decrease, while in the Class B2 segment vacancy increased. By the end of 2017 total space for Class A and B office premises in Riga amounted to approx. 632,600 sqm. Speculative space dominates with 430,300 sqm or 67 per cent, while built-to-suit (BTS) office buildings account for 202,300 sqm or 32 per cent. During 2017, office space was supplemented by four new properties with total leasable area of 23,400 sqm, of which all were speculative office buildings. The industry received strong signals from occupiers on rising interest in modern high-quality office premises. This demand originates from businesses' need to expand as well as to increase efficiency and the need to provide additional non-material benefits to their workforce. As a result, newly-built office buildings are partly pre-leased before commissioning and further occupation is taken up in a short period, in turn shifting developers to start active construction on previously initiated projects. The construction pipeline in Riga consists of fourteen speculative office buildings under development with total GLA 154,400 sqm, most of which is scheduled to be commissioned between 2018 and 2019. Several projects with total area exceeding GLA 150,000 sqm are at the planning stage and might reach the market by 2022, provided positive trends continue. During 2017 leasing activity remained reasonably active. The combined take-up of Class A and B professional premises reached approx. 17,800 sqm excluding renewals. The largest contribution in office take-up comes from IT and professional service companies, while finance / banking / insurance companies maintained their stable position with an average of 4,400 sqm annually. The growing GBS industry has been a key demand driver, securing the largest lease transactions in 2017. New entrants from this occupier segment include Webhelp Latvia, Genpact and Arvato Systems Latvia, who have already signed agreements and continue their expansion. Among all GBS (SSC and BPO included) companies in Riga, approx. 90 per cent have expressed a wish to expand their business in Latvia by hiring more employees, relocating under one roof and subsequently occupying more office space. The availability of professionals, as well as the fact that the GBS sector is not yet oversaturated, might generate growth in demand from GBS companies.

Dynamics of Office Space in Riga*



* - office space at the end of the period (both speculative basis and built-to-suit) f - forecast

Source: Colliers International

Latvia Office Market

The top deal of 2017 was international professional service company Accenture leasing 3,900 sqm in the Teodors office building in Jauna Teika in a pre-lease deal. In second place was Norwegian financial services group DNB ASA SSC, leasing 2,800 sqm also at Teodors in Jauna Teika. Third, BTA Baltic Insurance Company relocated to Place Eleven by taking up approx. 2,700 sqm. Next, a newcomer - customer experience and business process outsource company Webhelp Latvia - took more than 1,600 sgm in Valdemara Centrs. Closing the top 5 leases, mobile operator Tele2 SSC continued its expansion and signed a lease agreement for approx. 1,700 sqm at Mukusalas Business Centre. Tenants are ready to sign lease agreements for five years and more in new projects, which is becoming a common trend in professional office buildings. A new trend in the co-working office segment, which actively started in 2016, took its turn in 2017 and doubled in size during the year. Demand for co-working office space is rising, fuelled by a trend towards more flexible working and lease terms. In addition, lack of qualitative office space in the city for smaller companies opens more business opportunities for co-working operators. Also among the key factors of co-working popularity growth in Riga has been the expansion of start-ups, individual enterprises, and marketing companies. Accordingly, in new office projects lately commissioned and those currently under construction, space is planned for serviced offices. For the occupiers the availability of co-working facilities means greater flexibility in case of temporary need for additional space, while for landlords this adds value and attractiveness to their projects, raising their competitiveness. During 2017, the prime headline rent in Class A professional office buildings remained stable, though in Class B1 the lower bounds slightly increased. Rent rates were in the range 13 - 16 EUR/sqm per month for Class A premises, 9 - 12 EUR/sqm per month for Class B1 office premises and 6 - 9 EUR/sqm per month for B2 office premises. As of January 2018, the total vacancy rate for both speculative and BTS projects in Class A buildings sharply decreased to 1.6 per cent compared to 4.1 per cent in the same period in the previous year. At the same time in Class B office premises vacancy increased to 5.5 per cent, compared to 4.6 per cent observed previously.

Figure 7: Dynamics of Rent Rates* in Riga



Dynamics of Vacancy Rates in Riga



* - asking rent rates (EUR/sqm/month) excluding VAT and operating expenses Source: Colliers International

The market is expected to build up activity, with a potential office commissioning pipeline of more than GLA 45,500 sqm for 2018 and GLA 108,000 sqm in the following two years. Landlords of older buildings might need to consider reconstruction of their properties in the face of quality competition from new completions with higher occupier comfort, sustainability and energy efficiency standards. Take-up activity is expected to be bolstered after the commissioning of initiated projects, where the SSC / BPO, IT and

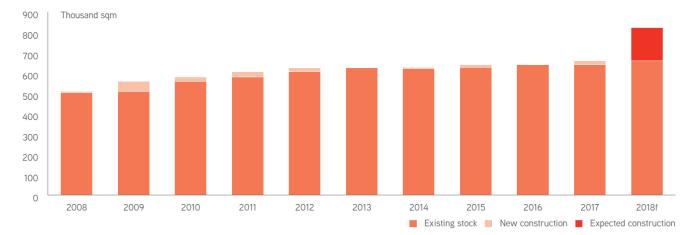
Source: Colliers International

financial/banking sectors will be demand drivers, seeking areas above 1,000 sqm preferably with further expansion opportunities. During 2018, the lower bound of rent rates in Class A and B1 projects is expected to increase slightly, while in Class B2 premises rent rates would most likely remain stable. Lease terms of five years and more will become more common in new office projects. After the completion of pipeline stock, vacancy might experience a slight upward fluctuation in 2018 and 2019. The co-working trend might grow in popularity leading to this function being added in some traditional and new office projects.

Retail

Positive economic developments, decline in unemployment and wage growth have resulted in purchasing power improvement. In 2017, retail space was not significantly supplemented, though many previously initiated shopping centre projects entered the active construction stage. Development of DIY and grocery chain stores continued its activity by opening new locations as well as starting active construction in 2017. Well-known brand stores already present in the market have opened e-stores, while new international brands continue to express a wish to enter the Latvian market. Rent rates remained at the level of the previous year, though a slight decrease was observed in less sought-after locations in Street Retail. The vacancy rate in Riga shopping centres has experienced a slight increase due to the exit of grocery chain Prisma.

At the end of 2017, the Colliers International commercial real estate database for the retail segment* was revised and updated in order to reflect changes in GLA. Total leasable retail space amounted to approx. 658,700 sqm, consisting of shopping centre premises (389,400 sgm), big boxes (237,300 sgm) and department stores (32,000 sgm). By the end of 2017, six retail projects were already at the active construction stage and, after commissioning by the end of 2019, approx. GLA 163,700 sqm will be added to total retail space. Among the largest shopping centres, after finishing expansion and construction works, SC Alfa will take first place, followed by SC Akropole Rīga. Highly anticipated retailer IKEA will open a store in Q3, 2018, following the fashion outlet village, which in scale and quality promises to be something new for the Baltics. After the exit of grocery chain Prisma from the Latvian market, the other two major grocery chains, Rimi and Maxima, continue to strengthen their position by opening new stores. In 2016, the Competition Council ruled against Rimi occupying Prisma premises by opening a Rimi hypermarket in Domina Shopping and for the same reason Maxima was allowed to open a hypermarket in SC Riga Plaza in 2017. Thus, Maxima will be present in three new locations previously occupied by Prisma: SC Riga Plaza, SC Domina Shopping and at Grostonas Street 1. On the other hand, Rimi has already opened a fourth Rimi Express concept store in Riga, as well as one new supermarket in Ilguciems, while several reconstructions took place throughout the country during 2017. These activities, as well as smaller grocery chain developments in 2017, show clear signs of existing market players preparing for German grocery chain Lidl's reentry to the market by securing store locations around the country: construction proposals for four sites have already been applied for to the Riga Municipality Building Department. Positive sentiment in the retail market, the start of new development and the fact that some brands are not yet represented in the Latvian market, have encouraged new international brands to appear and those already represented to expand. A large share of retail space currently under construction has already been pre-leased. New brands such as Yamamay, Zara Home and Oysho are entering the Latvian retail market.



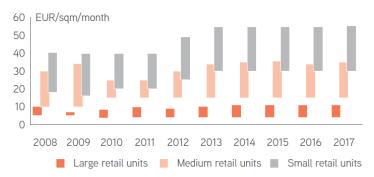
Dynamics of Retail Space in Riga

f - forecast Source: Colliers International

Due to changing customer habits, shopping centres have begun to focus on expanding their entertainment and catering functions, reducing the fashion store share. With the aim of attracting more visitors, shopping centre developers must sacrifice retail turnover in favour of higher customer numbers by making their premises available for family leisure locations, fitness centres and bigger food courts. The healthy lifestyle takes turns by opening more fitness centres. Lemon Gym has expanded their sports club numbers after acquiring Athletica's business, while My Fitness is expanding their locations, focusing especially on shopping centres. In 2017, World Class, a new premium class fitness group, signed a co-operation agreement with People Fitness to open the first two centres in Latvia,

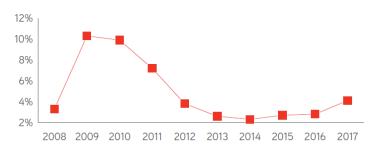
one located in Riga with a total area of 2,500 sqm and the other in Jurmala with a total area of 1,500 sqm. The catering segment has started a transformation as well as other retail sectors. Several restaurants developed the take-away concept, which was previously common only for fast food restaurants. Nathan's can be mentioned as a new entrant in the Latvian catering segment. Latvian cuisine restaurant Lido continued to expand its locations by opening two more restaurants in SC Origo and SC Damme. During 2017 rent rates in shopping centres and prime high street retail premises remained unchanged. Street retail experienced a slight decrease in rent rates in less soughtafter locations. By the end of 2017, vacancy increased slightly, mainly driven by the exit of grocery chain Prisma from the Latvian market.

Dynamics of Rent Rates* in Major Shopping Centres in Riga



* - asking rent rates (EUR/sqm/month) excluding VAT and operating expenses Source: Colliers International

Dynamics of Vacancy Rate in Major Shopping Centres in Riga



Source: Colliers International

During the next two years, 2018 and 2019, the market will see the largest supply of retail space in Latvia's retail market history. This means that significant adaptations must be developed to maintain a high position in the market. Shopping centres will shift their focus from pure shopping destinations to leisure destinations. New entrants and international brands will appear in Riga shopping centres after the commissioning of new projects. Shopping centres are considering reducing their retail store share in favour of leisure, catering and active lifestyle functions, thus increasing, or maintaining, existing customer flow. Leading grocery chains will continue their development, although new competition may appear in the future. Rent rates in prime shopping centres are expected to remain stable, though secondary shopping centres might start to suffer from lower income due to lower rent rates and retail turnover. The vacancy level might evidence fluctuation after commissioning of new shopping centres. E-commerce is expected to grow at a relatively fast pace in the future, which might affect shopping centre turnover in the longer term. To compensate their losses, retailers will continue to open their own online shops, such as the "click-andcollect" concept.

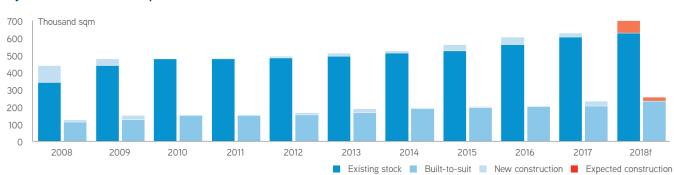
Estonia

Office

The office market has continued to demonstrate consistent activity in Tallinn during the last five years, resulting in buoyant demand and high development activity. By end-2017, estimated total stock (speculative + built-to-suit) of modern office facilities was approx. 861,580 sqm. New total supply delivered to the market reached 51,630 sqm in 2017. In 2017, rent rates for properties in good locations remained more or less stable compared to 2016, although the gap between the lower and upper margins of asking rents continued to widen throughout the year. In 1HY 2017, vacancy rates were fluctuating around the 8 per cent level, showing upward

movement in Class A as well as in Class B2 office buildings, although turning to some decrease in the second half of the year turning to some decrease in the second half of the year due to growing lease activity.

Approx. 24,040 sqm of new speculative office space was delivered to the market in 2017, bringing total speculative office stock to 628,540 sqm by the beginning of 2018. 2017 saw the completion of several new speculative and built-to-suit (BTS) office development projects started in 2015 and 2016, including the 14-storey Telia Eesti HQ; Lutheri Business House (redevelopment project) hosting Äripäev, the business newspaper; Töökoja 2 Office Building, occupied by companies providing healthcare services; and Tehnopol Office Building (anchor tenant - IT and Development Centre (SMIT)) located in Tallinn Science Park Tehnopol. More than half of new supply in 2017 came to the market in the City Centre, thus increasing the share of total speculative space in the City Centre to 24 per cent, while the share of total speculative space in CBD amounted to 38 per cent respectively (down from 39 per cent at end-2016). Supply of office premises will grow considerably in CBD in the coming years due to completion of several development projects, including the Maakri 19/21 Office Building (largescale high-rise project with approx. 18,300 sqm of Class A office space), a commercial and office building at Narva Rd. 7b and expansion of the Rävala 2 office building in 2018. Leasing activity remained reasonably active in 2017. The highest contribution to take-up volume in 2017 came from companies in the information (IT and High-Tech) and communications sector (32 per cent) followed by the professional, scientific and technical services sector (14 per cent) and the manufacturing and construction sectors (8 per cent). By the beginning of 2018, Class A premises accounted for approx. 13 per cent (78,890 sqm) of total stock of speculative (not BTS) office buildings in Tallinn, Class B1 59 per cent (369,370 sqm), and Class B2 28 per cent (180,300 sqm) of total stock. In Q2 2017, Tele2 signed a pre-lease agreement with Mainor Ülemiste to occupy 2,000 sqm in the newly developing Öpik B building in Ülemiste City in 2018, while Eesti Meedia, the largest media group in the Baltics (8,000 sqm) will move in summer 2019 to a new office building developed by Fausto in Fahle Park. Additionally, Eesti Raudtee (3,000 sqm) will move to new office premises developed by PLKV Invest in Telliskivi Quarter (redevelopment project) in 2HY 2018. While a large proportion of occupier activity in 1HY 2017 continued to be attributed to lease renegotiations and existing occupiers moving within the market, then 2HY 2017 saw an increase in new demand coming from outside (mostly Scandinavian IT companies).

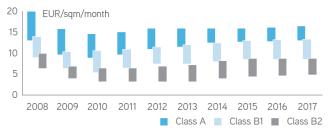


Dynamics of Office Space in Tallinn

f - forecast Source: Colliers International

In 2017, rent rates for properties in a good location remained more or less stable compared to 2016 (13 - 16.4 EUR/sqm per month for Class A premises and 8.8 - 13.5 EUR/sqm per month for Class B1 premises), although the upper and lower margins of asking rents continued to widen and some downward pressure on rents in existing Class B1 and Class B2 office buildings increased. Very good offers were - and are expected to continue to be - made to large tenants occupying an area around 1,000 sqm or more, while smaller companies get better rental offers though in somewhat older office buildings. Smaller office premises with an area up to 100 sqm were continuously in high demand in 2017. In 1HY 2017, vacancy rates were fluctuating around the 8 per cent level, showing upward movement in Class A as well as in Class B2 office buildings. A noticeable increase in vacancy rates was observed in older office buildings due to high new supply and existing occupiers moving within the market (relocation to better premises). Growing lease activity in the second half of the year turned the vacancy rate to some decrease. By end-2017, the vacancy rate of Class A buildings is estimated at 5.2 per cent in Tallinn. The vacancy rate for Class B1 buildings remains slightly below 6.5 per cent in Tallinn, and the corresponding figure for Class B2 offices remains fluctuating around 10 per cent.





Dynamics of Vacancy Rates in Tallinn



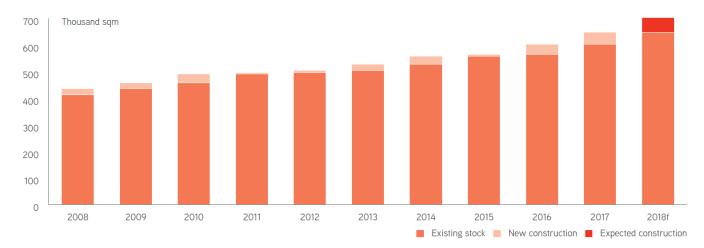
* - asking rent rates (EUR/sqm/month) excluding VAT and operating expenses Source: Colliers International



Approx. 128,200 sqm of new speculative and BTS office space is expected to be delivered to the market in 2018 - 2019. Approx. 72,200 sqm (12 projects) and 21,600 of new speculative office space is expected to be delivered to the market in 2018 and 2019. The high level of supply enables tenants either to leave outdated offices or to renegotiate their leases (tenant's market). Trends in the development market and development activity are seen both in CBD and well-developed suburban areas (Ülemiste City, Pärnu Rd, Tehnopol). Several large-scale development projects have been announced, although finding a qualified anchor tenant (or two-three anchor tenants) is and remains crucial for initiation of construction work. The market will see development of numerous small-scale city-centre projects or projects close to the edge of CBD. Take-up activity in 2018 is expected to continue to come from the information and communications sector, followed by the professional, scientific and technical activities sector. The office market will continue to see relocations of some large space occupiers in 2018 - 2019. Due to increasing competition and a shift from a landlords' to a tenants' market, tenants are tending to negotiate shorter lease terms (3 years instead of 5 years). Office rent rates are expected to remain stable during 2018. No drastic changes are expected in the nearest future, although the gap between the lower and upper margins of asking rents may continue to widen. Downward pressure on rent rates will be observed for office buildings older than 10 - 15 years. 2018 may see a somewhat increased vacancy rate, especially in older office buildings (Class B2) as well as in some older Class B1 buildings due to construction of new office buildings.

Retail

In 2017, sentiment in the retail sector continued to be quite optimistic. Turnover of retail trade enterprises reached EUR 6.7 billion in 2016, increasing by 1.5 per cent at constant prices. 2017 saw the expansion of one shopping centre and one DIY store as well as the opening of one new DIY store, one neighbourhood centre and one hypermarket in Tallinn. Local and international brands remained interested in further expanding in 2017. New shopping centres have a considerable share of tenants providing leisure and sporting activities as well as catering. Prime shopping centre rents remained stable in 2017, although some downward pressure on rents increased due to intensifying competition within the retail sector. Vacancy rates in larger shopping centres remained stable in 2017, although growing somewhat in the second half-year. By the end of 2017, the stock of Tallinn retail space* had increased by approx. 44,500 sqm since the beginning of the year, to a total of 648,130 sqm (1.44 sqm per capita). At the beginning of the year, Espak opened expansion of its DIY complex in Tallinn City Centre, while a second Bauhaus store opened in Haabersti city district, seeing Tallinn's DIY segment expand by ca 20,300 sqm. May 2017 saw the opening of a new Balti Jaama Turg (Baltic Station Market), a unique universal marketplace with almost 300 different retailers and shops, including Selver and MyFitness as anchor tenants. Capfield (owner of six retail centres in Estonia) completed refurbishment and extension of Norde Centrum (opened in October 2017 under a new name – Nautica centre) and started expansion work on Lasnamäe Prisma Hypermarket by approx. 3,500 sqm of leasable space. After completion of an extension in autumn 2017, Nautica centre accommodated several new stores and service providers (Cropp, House, Regatta, Skechers, Park Minigolf) and extended the food court (CHI, BabyBack Ribs & BBQ's). 2017 saw some remarkable activity in the grocery sector. This involved the opening of five new Selver stores, occupying 8,660 sqm of leasable area in total, throughout 2017. Maxima grocery chain continued to gain market share in Tallinn due to opening a second XXX format hypermarket in Tallinn in Haabersti in December 2017. A frenetic pace of retail development is expected with more than 180,000 sqm of leasable area set to enter the market in the coming years. Construction work on T1 shopping centre with over 52,500 sqm of different rental space continued throughout 2017. In Q4 2017, Linstow started expansion work on Ülemiste Centre by approx. 13,000 sqm to provide more leisure and entertainment services in the centre (new tenants are Apollo Cinema, People Fitness, PetCity). The expansion is due for completion in 1HY 2019.

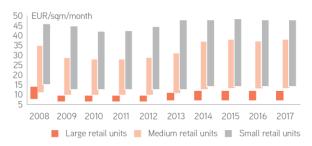


Dynamics of Retail Space in Tallinn

f - forecast Source: Colliers International

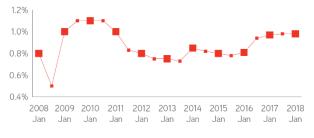
2017 saw the start of construction work on the Porto Franco business and leisure centre. The retail part of Porto Franco includes 32,000 sqm of leasable space planned for construction by 2020. Additionally, in November 2017, Citycon started renovation works at the Kristiine shopping centre. One of 2017's leading trends involved a focus on improving the quality of retail space. Several shopping centres (e.g. Solaris, Kristiine Centre, Järve Centre) continued refurbishment, redevelopment and changes in their tenant mix throughout 2017. In November, new Sinsay and Mohito stores opened in Rocca al Mare Centre, followed by the re-opening of a refurbished and extended Reserved store in December. In 1HY 2017, Baltika opened a new Monton brand store (300 sgm) at the Viru Centre, while the first Alandeko store (312 sqm) in Estonia opened in Ülemiste Centre in June. Apranga Group extended and renovated its Bershka and Stradivarius stores in Rotermann Quarter. Additionally, Suitsupply, opened its first store (380 sqm) in the Rotermann Quarter in Tallinn CBD in September. At the same time, several retailers have decided to close their stores and pull out of Estonia. Marks & Spencer stores in Tallinn closed in July 2017, while one of Finland's oldest clothing retail chains, Seppälä, has filed for bankruptcy, resulting in the closure of its stores in Estonia. Rents have remained largely stable in the main shopping centres in Tallinn during the last decade as demand has continually exceeded supply. Prime shopping centre rents remained more or less stable in 2017. Some downward pressure on rents has increased in the last two years due to intensifying competition within the retail sector. Turnover rents and more flexible leasing arrangements are becoming increasingly common, a trend expected to continue in 2018. Vacancy rates in larger shopping centres remained effectively zero in 2017, although growing somewhat in the second half of the year. Community and neighbourhood shopping centres suffered most as quite a few smaller tenants were facing problems and were even forced to close their stores. Constant development activity and saturation of the market has resulted in a shortage of potential tenants and lack of new brand names.

Dynamics of Rent Rates* in Major Shopping Centres in Tallinn



* - asking rent rate (EUR/sqm/month) excluding VAT and operating expenses Source: Colliers International

Dynamics of Vacancy Rate in Major Shopping Centres in Tallinn



Source: Colliers International

Approx. 56,000 sqm of new retail space is expected to be delivered to the market in 2018, driven largely by the expected opening of T1 shopping centre in Autumn 2018. A significant amount of retail space (incl. expansion of Ülemiste Centre, Porto Franco complex, the planned Tallink City project) is expected to enter the market in Tallinn over the next three years. Grocery retailers continue to seek possibilities for further expansion in Tallinn and its suburbs, although plans and ambitions of grocery chains are becoming more thought-through and cautious. Lidl announced plans to enter the Estonian market after 2020. In 2018, rent rates are expected to remain more or less stable. There is some pressure on and expected decrease in – rent rates for tenants occupying medium retail units (up to 350 sqm) and large retail units. Upward movement in vacancy levels could be especially expected in smaller shopping centres in 2018. Turnover rents and more flexible leasing arrangements will become increasingly common in 2018. The Tallinn retail market is close to saturation. The emergence of T1 shopping centre and development of any new shopping centre will signify and sharpen the growing redistribution of existing consumers and will definitely affect the profitability of retailers. Growing competition will have an effect on turnover per GLA and put additional pressure on rent rates in the near term. There is a limited choice of prospective / new retail tenants, especially in the fashion segment.

10. SERVICE PROVIDERS

10.1. GENERAL INFORMATION

The main service providers for the Issuer are the Management Company, the Depositary, the Registrar, the Fund Administrator, auditors and property management service providers.

The Management Company is not informed of any actual or potential conflicts of interest which any of the service providers to the Issuer may have as between their duty to the Issuer and duties owed by them to third parties and their other interests. For the purposes of efficient identification and management of actual and potential conflicts of interest situations, the Management Company has established Conflicts of Interest Policy that applies to its activities in managing the Issuer. The Management Company shall consult with the Supervisory Board of the Issuer on any issues that may or do involve conflicts of interest in relation to the Issuer.

Swedbank AS and other financial institutions belonging to the same consolidation group with it provide different services to the Issuer (e.g. the fund depositary service, certain supporting services of fund administration). Swedbank AS maintains and operates effective organisational and administrative arrangements with a view to taking all reasonable steps to prevent potential conflicts of interest in its activities, especially those potentially affecting the independence of its activities as the Depositary.

10.2. THE MANAGEMENT COMPANY

General Information

Northern Horizon Capital AS, a public limited company (in Estonian: *aktsiaselts*) registered in the Estonian Commercial Register under the registry code 11025345 acts as the fund management company of the Issuer. The sole shareholder of the Management Company is Northern Horizon Capital A/S, a public limited company registered in the Central Business Register of Denmark with the registry code 27599397.

The contact details of the Management Company are the following:

Tornimäe 2 (24th floor) Tallinn, 10145 Estonia Phone: +372 674 3200 On 23 May 2016, the EFSA issued the Management Company a license to operate as an alternative investment fund manager, as defined in § 3 (5) of the IFA. Prior to obtaining the alternative investment fund manager license, the Management Company held the investment fund management license issued by the EFSA on 14 October 2009.

As at the date of this Listing Prospectus, the Management Company acts as the fund management company only for the Issuer. No other services are provided to any other person or fund, except for the services provided to SPVs of the Issuer. No other person provides investment advice or investment management service to the Issuer in relation to the assets of the Issuer.

The Management Company was established in 2004. After receiving investment fund management license in 2009, the Management Company managed only BOF with EUR 89.7 million under management in total as of 31 December 2015 and from 23 May 2016 also the Issuer (while from 30 June 2016 only the Issuer remained as the merger of the Issuer and BOF was completed).

On the date of this Listing Prospectus, the sole shareholder of the Management Company is in the process of establishing a joint investment structure whereby certain key managers of the Management Company are enabled to acquire shares of the Management Company at market value. It is aimed that through the investment structure key managers will be indirectly entitled to up to 30% of the performance fee paid by the Issuer to the Management Company. Such investment, although done at market value, can be seen to align the interests of the managers, the Management Company and investors of the Issuer.

The Management Company is a member of leading ESG (Environmental, Social and Governance) frameworks such as the UN Principles of Responsible Investment (PRI) and the Global Real Estate Sustainability Benchmark (GRESB). It is committed to integrating ESG factors into all of its operations. To govern the sustainability efforts, the Management Company has defined nine guiding ESG principles and operational instructions to ensure an effective implementation. The guiding principles and operational instructions form the Responsible Investment Policy which can be found on the Management Company's webpage <u>www.nh-cap.com</u>.

Personal Data Processing

The Management Company processes the personal data of all investors, including the Holders in accordance with the privacy policy and data protection notices published and accessible on the Website.

Key Responsibilities of the Management Company

The Management Company is responsible for the investment management, administration and marketing of the Issuer. In performing its obligations, the Management Company acts in accordance with the IFA, the Fund Rules and its internal rules.

The Management Company makes the investment and divestment decisions regarding the Issuer's assets in accordance with the investment policy and restrictions set out in Fund Rules. The Management Company is also responsible for arranging risk management in connection with the investment management. See sections 7.3 "Investment Objective and Policy" and 7.4 "Investment Restrictions".

In addition to the investment management, the Management Company is also responsible for the following tasks:

- account keeping of the Issuer's assets and arranging the accounting of the Issuer and SPVs;
- arranging the issue and redemption, if required by law, of the Units;
- calculation of the Issuer's net income and arranging the distribution of the cash flows to the unit-holders in accordance with the Fund Rules;
- arranging sales and marketing of the Units;
- determining the NAV of the Issuer;
- preparing information on the Issuer and SPVs to be reported to the authorities and disclosed to the unit-holders of the Issuer;
- monitoring compliance of the activities of the Management Company itself and the Issuer with legislation;
- any other activities directly related to the above tasks and necessary for management of the Issuer.

In accordance with the Fund Rules, the Management Company may delegate its responsibilities to third party service providers. As at the date of this Listing Prospectus, the Management Company has delegated certain of its responsibilities to third parties as is described in more detail in sections 10.5 "Registrar", 10.4 "Fund Administration" and 10.8 "Property Management Service" below. The Management Company remains liable to the Unit-holders for the services that are provided by third party service providers.

For the purposes of covering potential professional liability risks resulting from its activities as the management company, the Management Company has additional own funds which are appropriate to cover potential liability risks arising from professional negligence.

For description of the fees payable to the Management Company, and expenses to be reimbursed, on account of the Issuer, see section 7.7 "Fees and Expenses".

Supervisory Council, Management Board and Key Executives

Supervisory Council

As at the date of the Listing Prospectus, the Management Company's Supervisory Council is composed of three members. The table below sets forth the names, positions, appointment date, and terms of office of the current members of the Supervisory Council as at the date of the Listing Prospectus.

Name	Position/Function	Date of Appointment	Expiration of term of office
Milda Dargužaitė	Chairman of the Supervisory Council	9 July 2018	9 July 2023
Dalia Garbuzienė	Member of the Supervisory Council	23 January 2013	23 January 2023
Daiva Liubomirskiene	Member of the Supervisory Council	5 September 2017	5 September 2022

The following table sets out current and past directorships held by the Management Company's Supervisory Council members over the past five years:

Name	Former positions	Current positions
Milda Dargužaitė	-	Northern Horizon Capital A/S, CEO
		Northern Horizon Capital GmbH, Managing Director
		Northern Horizon Capital AIFM Oy, Member of the Board and CEO Northern Horizon Capital Oy, Member of the
		Board Northern Horizon Capital UAB, General
		Director Northern Horizon Capital AB, Member of the Board
Dalia Garbuzienė	BPT Real Estate AS, Member of the Board	NH CAP A/S, Member of the Board
	BPT Real Estate Sp. z.o.o., Member of the Board	Northern Horizon Capital GmbH, Managing Director
	BPT Asset Management LLP, Member of the Board	Northern Horizon Capital AIFM Oy, Member of the Board
	BPT Capital Limited, Member of the Board	Northern Horizon Capital Oy, Member of the Board
	BPT Real Estate UAB, Member of the Board	Northern Horizon Capital UAB, Member of the Board
	BPT Real Estate SIA, Member of the Board	Northern Horizon Capital AB, Member of the Board
	Baltic Property Trust Asset Management OOO, Member of the Board	Northern Horizon Capital JIC OÜ, Member of the Board
	Northern Horizon Capital OOO, Member of the Board Northern Horizon Capital UAB, Managing director	Northern Horizon Russia Partners I Oy, Member of the Board
Daiva Liubomirskiene	-	NH-CAP A/S, Member of the Board Northern Horizon Capital Health Care Denmark K/S, Member of the Board Northern Horizon Capital UAB, Member of the Board Northern Horizon Nordic Aged Care S.a.r.l, Member of the Board Northern Horizon Capital AIFM Oy, Member of the Board

Northern Horizon Capital Oy, Member of the Board Northern Horizon Russia Partners I Oy, Member of the Board Northern Horizon Healthcare II Partners Oy, Member of the Board Northern Horizon Capital AB, Member of the Board EPI Russia I Holding Oy, Member of the Board Laurus S.a.r.l., Member of the Board Nordic Aged Care Holding 1 S.a.r.l, Member of the Board Nordic Aged Care Holding 2 S.a.r.l. Member of the Board Northern Horizon Capital JIC OÜ, Member of the Board

Milda Dargužaitė. Ms. Dargužaitė, born 1976, is the member of the Supervisory Council of the Management Company. Ms. Dargužaitė has extensive experience in investment management and investment banking having previously worked at Donaldson, Lufkin & Jenerette and Goldman Sachs in New York. She also worked for the Government of Lithuania as the adviser to the Minister of Economy, CEO of State Investment Agency "Investuok Lietuvoje" and as the State Chancellor. Ms Dargužaitė previously served on the board of NHC A/S and has recently joined as the CEO at NHC group level. She holds bachelor's degree from Middlebury College and Master's degree from Princeton University in the U.S (2004).

Dalia Garbuzienė. Mrs. Garbuzienė, born 1976, is the member of the Supervisory Council of the Management Company. Mrs. Garbuzienė has long-time experience in real estate investment management and has served in several key positions in the Northern Horizon Capital group. Prior to joining Northern Horizon Capital group she worked as an auditor at KPMG Russia and as a chief accountant in SEB group companies in Lithuania. She graduated from Vilnius University in Lithuania (B.Sc., Business Management and Administration) in 1998, and received MBA in Accounting and Audit from Vilnius University in 2000.

Daiva Liubomirskiene. Ms. Liubomirskiene, born 1975, is the member of the Supervisory Council of the Management Company. She holds MA degree in Faculty of Law from University of Vilnius (2001). She acts as a General Legal Counsel to Northern Horizon Capital Group since 2017. Before joining Northern Horizon Capital Group she was working as an attorney at Sorainen Law Firm.

Management Board

As at the date of the Listing Prospectus, the Management Company's Management Board is composed of three members. The table below sets forth the names, positions, appointment date, and terms of office of the current members of the Management Board as at the date of the Listing Prospectus.

Name	Position/Function	Date of Appointment	Expiration of term of office
Tarmo Karotam	Chairman of the		
	Management Board	17 April 2014	30 April 2022
	Fund Manager		
Ausra Stankevičienė	Member of the Management	17 April 2014	30 April 2022
	Board	17 April 2014	50 April 2022
Algirdas Vaitiekunas	Member of the Management Board	29 January 2016	29 January 2020

The following table sets out past and current directorships held by the Company's Management Board members over the past five years:

Name	Former positions	Current positions	
Tarmo Karotam	Baltic Opportunity Fund, Fund Manager Estonian Academy of Sciences Male Choir, Chairman of the Board Northern Horizon Capital JIC OÜ, Member of the Board	Euro-Products OÜ, Member of the Board Estonian Academy of Sciences Male Choir, Member of the Board Member of the board at the following SPV's: BOF Sky SIA, Kontor SIA, BH Europa UAB, BH Domus Pro UAB, BH Lincona OU, BH CC Plaza OU, BH P80 OU, BH Duetto UAB, Pirita Centre OU, Vainodes Krasti SIA, ZM Development SIA as well CEO at BH Domus Pro UAB.	
Ausra Stankevičienė	-	Board member of the following companies: BOF Sky SIA, Kontor SIA, BH Europa UAB, BH Domus Pro UAB, Laurus Holding UAB, Cromary Invetsments Sp. Z o.o., Hobujaama Kinnisvara OU, Laurus Gene UAB, Northern Horizon Nordic Aged Care S.a.r.l., Nordic Aged Care Holding 1 S.à r.l., Nordic Aged Care Holding 2 S.à r.l., BH Lincona OU, BH CC Plaza OU, BH P80 OU, BH Duetto UAB, Pirita Centre OU, Real Invest SIA, Vainodes Krasti SIA, ZM Development SIA. Northern Horizon Capital UAB, Head of Fund Administration	
Algirdas Vaitiekunas	BPT Secura A/S, CEO, Fund Manager	Northern Horizon Capital UAB, Chairman of the Board, Business Development Director Koalos Investicijos UAB, General Director DMGL UAB, General Director Seimyniskiu verslo centras UAB, Board member SVC Holdingas UAB, Board member Vainodes Krasti SIA, Board member ZM Development SIA, Board member BH Duetto UAB, General director Kontor SIA, Board member BOF Sky SIA, Board member	

Tarmo Karotam. Mr. Karotam, born 1981, is the member of the Management Board of the Management Company. Mr. Karotam has been a long-time member of Northern Horizon Capital investment management team and has acted as the Fund Manager for BOF, which is the predecessor fund for the Issuer, from the beginning. Mr. Karotam is a member of RICS (MRICS). He graduated from Eçole Hôtelière de Lausanne (B.Sc.) in 2005.

Ausra Stankevičienė. Mrs. Stankevičienė, born 1974, is the member of the Management Board of the Management Company. Prior to joining Northern Horizon Capital group as fund treasurer and later as head of fund administration, she has worked at Swedbank Lithuania. She holds a Chartered Financial Analyst (CFA) credential. She graduated from Vilnius University (MBA) in 1998. In addition to holding board member positions in Northern Horizon Nordic Aged Care S.a.r.l. and Northern Horizon Capital A/S, she also serves as a board member in the SPVs belonging to the Issuer, the Laurus Fund and Nordic Aged Care Fund.

Algirdas Vaitiekunas. Mr. Vaitiekunas, born 1963, is the member of the Management Board of the Management Company. Prior to joining Northern Horizon Capital group, he has held senior positions at PwC in Melbourne, Hong Kong and Vilnius. He is Chairman of RICS Baltics being also a Fellow member (FRICS), and a member of the CAANZ, Institute of Chartered Accountants in Australia and New Zealand. He graduated from University of Melbourne (B.Sc.) in 1984 and again from the same university (B.Com.) in 1988.

Key executives

In the opinion of the Management Board, except for members of the Management Company's corporate bodies, the following persons are the most important for the Management Company and the Issuer:

			Expiration of term of
Name	Position/Function	Date of Appointment	office
Andrius Švolka	Investment manager	2016	N/A

Mr. Švolka, born 1985, is the Investment Manager of Baltic Horizon Fund. He joined Northern Horizon Capital investment team in 2009 as an analyst, later worked in treasury and is now responsible for investments of Baltic Horizon. Before Northern Horizon Andrius worked in SEB bank as an investment consultant. Andrius graduated from Copenhagen Business School with M.Sc. degree in Applied Economics and Finance in 2010. Andrius is a CFA charter holder.

The Management Board members and General Directors, in jurisdictions where applicable, are the only personnel of the SPVs, there are no other employees.

Other information on the Management Board, Supervisory Council and key executives

The business address of the members of the Supervisory Council and the Management Board and also of the Key executives is the Management Company's principal place of business at Tornimäe 2, 10145 Tallinn, Estonia.

Member of the Management Board Tarmo Karotam holds at the date of this Listing Prospectus 22,119 Units in the Issuer. Member of the Management Board Algirdas Jonas Vaitiekunas holds at the date of this Listing Prospectus 25,187 Units in the Issuer. Investment manager Andrius Švolka holds at the date of this Listing Prospectus 16,508 Units in the Issuer.

Other Management Board and Supervisory Council members and Key executives of the Management Company do not hold Units in the Issuer at the date of this Listing Prospectus.

The Management Company is not aware of any compulsory liquidations of companies in which any of the members of its Supervisory Council, Management Board or other key executives has acted as a member of the administrative, management or supervisory body or as a senior manager. The Management Company is not aware of any convictions in relation to fraudulent offences, bankruptcies, receiverships or any official public incrimination and/or sanctions with respect to the members of its Supervisory Council or Management Board or other key executives. The Management Company is not aware of any potential conflicts of interest between the duties of the members of its Supervisory Council or Management Board or other key executives. The Management Board or other key executives to the Management Company and the Issuer, and their private interests or other duties.

10.3. THE DEPOSITARY

Pursuant to the IFA, the Issuer shall have a depositary. Swedbank AS, a public limited company registered in the Estonian Commercial Register under the registry code 10060701, with a registered address at Livalaia 8, 15040 Tallinn, Estonia, acts as the depositary for the Issuer. The Depositary holds a credit institution license issued by the EFSA on 26 January 1993.

In accordance with the IFA and the depositary agreement entered into between the Management Company and Swedbank AS on 3 June 2016 for an unlimited period (the "Depositary Agreement"), the Depositary provides the following services:

- safekeeping of the Issuer's assets; and
- monitoring and overseeing the Management Company's activities in managing the Issuer in the following aspects:
 - ensuring that the sale, issue, repurchase, redemption, and cancellation of Units are carried out in accordance with the IFA and the Fund Rules;
 - ensuring that the NAV of the Units is calculated in accordance with the IFA and the Fund Rules;
 - carrying out the instructions of the Management Company, and assessing their compliance with the IFA, and with the Fund Rules;
 - ensuring that in transactions involving the Issuer's assets, any consideration is remitted to the Issuer in full and within the usual time limits;
 - ensuring that the income of the Issuer is applied in accordance with the IFA and the Fund Rules;
 - ensuring that the cash flows of the Issuer are properly monitored, and, in particular, that all payments made by or on behalf of Unit-holders, upon the subscription of Units, have been received, and credited to the Issuer account.

In accordance with the Depositary Agreement, the Depositary safekeeps financial instruments that are eligible for safekeeping with the Depositary (e.g. instruments in book-entry form recorded on securities accounts). Regarding other types of assets of the Issuer the Depositary shall verify the ownership of the Issuer or the Management Company acting on behalf of the Issuer of such assets and shall maintain a record of those assets for which it is satisfied that the Issuer or the Management Company acting on behalf of the Issuer on behalf of the Issuer holds the ownership of such assets. A description of the custody arrangements and the Issuer's assets is provided in sections 7.11 "Custody of the Issuer's Assets".

The Depositary may delegate its tasks to third party service provider, provided however, that (i) the intention of delegation is not to avoid the requirements of IFA; (ii) there is an objective reason for the delegation; (iii) the Depositary has exercised all due skill, care and diligence in the selection and the appointment of any third party to whom it wants to delegate parts of its tasks, and keeps exercising all due skill, care and diligence in the periodic review and ongoing monitoring of any third party to whom it has delegated parts of its tasks and of the arrangements of the third party in respect of the matters delegated to it; (iv) the Depositary ensures that the third party has the structures and the expertise that are adequate and proportionate to the nature and complexity of the assets of the Issuer, or the Management Company acting on behalf of the Issuer, which have been entrusted to it, and the third party is subject to effective prudential regulation, including minimum capital requirements, and supervision in the jurisdiction concerned and; (v) the third party is subject to an external periodic audit to ensure that the financial instruments are in its possession. The third party may sub-delegate its tasks only if that other third party meets the same requirements as applicable to the Depositary.

Depositary is liable to the Issuer and the Unit-holders for any damages due to a breach of its obligations under IFA and the Depositary Agreement. The Depositary shall be liable to the Issuer or to the Unit-holders, for the loss of the Issuer's assets safe-kept by the Depositary or a third party to whom the custody of financial instruments held in custody has been delegated. In the case of such a loss of a financial instrument held in custody, the Depositary shall return a financial instrument of identical type or the corresponding amount to the Issuer or the Management Company acting on behalf of the Issuer without undue delay. The Depositary shall not be liable if it can prove that the loss has arisen as a result of an external event beyond its reasonable control, the consequences of which would have been unavoidable despite all reasonable efforts to the contrary.

For description of the fees payable to the Depositary on the account of the Issuer, see section 7.7 "Fees and Expenses".

10.4. FUND ADMINISTRATION

Fund administration services in relation to the Issuer are provided by the Management Company.

Certain supporting services of fund administration have been outsourced to Swedbank AS and Northern Horizon Capital UAB (registry code 300022971), Sporto Str 18, Business Centre PREMIUM, LT-09238 Vilnius, Lithuania. Swedbank AS is among other services providing the Management Company the service of calculating the net asset value and gross asset value of the assets and the unit of the Issuer. For the purpose of clarity, the Management Company has not delegated the function of determination of net asset value and gross asset value of the assets and the unit of the Issuer to Swedbank AS.

10.5. REGISTRAR

Nasdaq CSD SE Estonian branch, registered in the Estonian Commercial Register under the registry code 14306553 keeps the Register of the Units (the "Registrar"). In accordance with the Securities Register Maintenance Act of Estonia units of a fund that is registered in Estonia and the units of which are traded on a regulated securities market must be registered at the Register kept by the Registrar. The Register is kept in accordance with the Securities Register Maintenance Act of Estonia. Further information on the Registrar and the Register is available at the website of the Registrar – www.e-register.ee.

The Register and the registration of the Units is described in more detail in section 7.5 "Units and Rights of the Unit-holders".

10.6. EUROCLEAR SWEDEN

Euroclear Sweden AB, a public limited liability company registered with the Swedish Companies Registration Office with the registration number 556112-8074, is a central securities depositary in Sweden. Units Listed on Nasdaq Stockholm (the "Swedish Registered Fund Units") will be held by Euroclear Sweden. Euroclear Sweden is a subsidiary within the Euroclear group of companies and is authorised and regulated by the Swedish Financial Supervisory Authority (*Finansinspektionen*) as a central securities depository within the meaning of the Swedish Financial Instruments Accounts Act (1998:1497) and as a clearing organisation within the meaning of the Swedish Securities Markets Act (2007:528).

10.7. APPRAISER

In accordance with the Fund Rules, the Management Company, after consultation with the Supervisory Board, appoints a licensed and independent real estate appraiser. Only a person with high repute and sufficient experience in appraising similar property and operating in a country where any relevant real estate property is located may appraise the real estate belonging to the Issuer. The Management Company will assess different valuation service providers and carefully select the service provider for the Issuer prior to every valuation of the Issuer's property.

The most recent external property valuations were performed with the value date of 31 December 2017 for all 10 properties then held by the Issuer. Condensed valuation reports for each property are provided in Appendix B. All appraisals, except that of G4S Headquarters and Vainodes I, were performed by licensed appraisers at Colliers International Advisors while the valuation of G4S Headquarters and Vainodes I were carried out by licenced appraisers at Newsec.

For the purposes of appraising Lincona, Coca Cola Plaza and Piirita properties in Tallinn, the valuation reports were prepared by licensed appraisers of Colliers International Advisors OÜ, a private limited company registered in the Republic of Estonia under the registry code 11330404 on 13 December 2006. Colliers International Advisors OÜ is established and operates under the laws of the Republic of Estonia. The registered address of Colliers International Advisors OÜ is Lõõtsa 2a, Tallinn 11415, Estonia, and telephone number in the registered office is +372 6160 777. Colliers International Advisors OÜ has provided professional and independent real estate property valuation service in Estonia since 2006. For the purposes of appraising G4S Headquarters property in Tallinn, the valuation report was prepared by licensed appraisers of Newsec Valuations EE OÜ, a private limited company registered in the Republic of Estonia under the registry code 11930446. The registered address of Newsec Valuations EE OÜ is Roseni 7, Tallinn 10111, Estonia, and telephone number in the registered office is +372 6645 090.

For the purposes of appraising Upmalas Biroji and Sky Supermarket properties in Riga, the valuation reports were prepared by licensed appraisers of Colliers International Advisors SIA, a private limited company registered in the Republic of Latvia under the registry code 40103255403. For the purposes of appraising Vainodes I in Riga, the valuation report was prepared by licensed appraisers of SIA "NEWSEC VALUATIONS LV", a private limited company registered in the Republic of Latvia under the registry code of 40103216919.

For the purposes of appraising Europa SC, Domus Pro and Duetto I properties in Vilnius, the valuation reports were prepared by licensed appraisers of Colliers International Advisors UAB, a private limited company registered in the Republic of Lithuania under the registry code 302424118.

In May 2018, the Management Company entered into an agreement for valuation services with UAB Newsec Valuations. In accordance with the agreement UAB Newsec Valuations will provide valuation services in relation to properties of the Issuer. The valuation services for properties located in Estonia are provided by Newsec Valuations EE OÜ and for properties located in Latvia by SIA "NEWSEC VALUATIONS LV".

10.8. PROPERTY MANAGEMENT SERVICE

Successful management of properties with a property management partner is an important value driver for the Issuer as it maximises returns of owned real estate assets. Renting out vacant spaces and renegotiating expiring lease agreements result in higher rent revenue, cash flows and, in turn, property value. Therefore, the Management Company puts high emphasis on selecting a strong property management company to partner in managing day-to-day operations for its properties.

For the purposes of arranging the day-to-day management of the property investments of the Issuer, the Management Company has procured the property management service from the following persons:

- BPT Real Estate AS, a public limited company registered under the laws of the Republic of Estonia under the registry code 12203487, with a registered address at Rävala pst 5, Tallinn 10143, Estonia, and telephone number +372 6 309 420. As at the date of the Listing Prospectus, BPT Real Estate AS provides services to the following properties located in Tallinn: Lincona, Coca Cola Plaza, G4S Headquarters and Piirita.
- BPT Real Estate SIA, a private limited company registered under the laws of the Republic of Latvia under the registry code 40003674473, with a registered address at 21 K. Valdemara Street, Riga LV 1010, Latvia, and telephone number +371 6 735 7392. As at the date of the Listing Prospectus, BPT Real Estate SIA provides services to Sky Supermarket in Riga.
- BPT Real Estate UAB, a private limited company registered under the laws of the Republic of Lithuania under the registry code 302702539, with a registered address at Gediminas ave 20, LT-01103 Vilnius, Lithuania, and telephone number +370 5 268 3337. As at the date of the Listing Prospectus, BPT Real Estate UAB provides services to Domus Pro and Europa SC in Vilnius.
- Bauplan Nord SIA, a private limited company registered under the laws of the Republic of Latvia under the registry code 40003697298, with a registered address at 101 Mūkusalas street, Riga LV-1004, Latvia, and the telephone number +371 6 707 9223. As at the date of the Listing Prospectus, Bauplan Nord SIA provides services to Upmalas Biroji in Riga.
- YIT Kausta AB, a private limited company registered under the laws of the Republic of Lithuania under the registry code 133556411, with a registered address at Naglio st. 4A, 52600, Kaunas, Lithuania, and telephone number +370 374 52348. As at the date of the Listing Prospectus, YIT Kausta AB provides services to Duetto I in Vilnius.

BPT Real Estate companies have operated in the property management and administration field in the Baltics for more than ten years. BPT Real Estate was owned by the Management Company until September 2015 when its shareholding was fully sold to Baltcap, a Baltic private equity firm.

Property management service entails mostly the following services regarding the real estate property of the Issuer:

- managing tenant and owner relationships;
- marketing and letting activities management;
- organising lease agreement negotiations;
- coordination of services provided in the building (cleaning, security, maintenance, utilities, etc.);

- coordination of repair and construction works;
- arranging of utility agreements (water, electricity, gas, etc.);
- bookkeeping of property turnover and expenditures, invoice issuing and reporting;
- budgeting on a property level;
- arranging the good standing of respective SPV;
- property business planning.

Property management service providers for newly acquired properties will be selected via tenders on a property by property basis. The Management Company prioritizes property management firms with extensive experience in Baltic property markets, strong track record of managing properties and long term relationships with major tenants.

10.9. STATUTORY AUDITORS

Pursuant to the IFA, the Issuer shall have an auditor and the annual report of the Issuer must be audited. In accordance with the IFA, the Supervisory Council of the Management Company appoints the auditor of the Issuer.

The auditor of the Issuer is the audit company KPMG Baltics OÜ, Narva mnt 5, 10117 Tallinn, Estonia. KPMG Baltics OÜ is a member of the Estonian Board of Auditors.

The interim financial information of the Issuer for the 3-month period which ended 31 March 2018 has not been audited nor reviewed by auditors. The financial information of the Issuer for the years ending 31 December 2017 and 31 December 2016, the financial information of BOF for the year ending 31 December 2015 and the special purpose consolidated financial information of BOF for the year ending 31 December 2014 were audited by auditors of KPMG Baltics OÜ.

The interim financial information of Europa SPV for the 3-month period which ended 31 March 2018 has not been audited nor reviewed by auditors. The financial information of Europa SPV for the years ending 31 December 2017, 31 December 2016 and 31 December 2015 were audited by auditors of KPMG Baltics UAB. Certified auditors of audit firm KPMG Baltics UAB are members of Lithuanian Chamber of Auditors.

11. ESTONIAN TAXATION

The following information is of a general nature only and is based on the laws in force in the territory of Estonia at the date of this Listing Prospectus. The information provided below does not purport to be a complete analysis of the tax law and practice currently applicable in Estonia and does not address all the tax consequences applicable to all categories of investors, some of which (such as look-through entities, undertakings for collective investment in transferable securities or holders of the Bonds by reason of employment) may be subject to special rules. Prospective purchasers of the Bonds are advised to consult their own tax advisors as to the tax consequences, under the tax laws of the country in which they are resident, of a purchase of Bonds including, without limitation, the consequences of receipt of interest and premium, if any, on and sale or redemption of the Bonds or any interest therein.

The information contained within this section is limited to certain Estonian tax issues and prospective investors in the Bonds should therefore consult their own professional advisers as to the effects of state, local or foreign laws, including Estonian tax law, to which they may be subject.

Where in this summary English terms and expressions are used to refer to Estonian concepts, the meaning to be attributed to such terms and expressions shall be the meaning to be attributed to the equivalent Estonian concepts under the Estonian law. The expressions of resident/non-resident refer to tax residency. References to double tax treaties do not determine what tax rate is applicable in other jurisdictions besides Estonia but just describes the division of taxing rights between jurisdictions.

Overview on Estonian tax system

Rules on personal income taxation (in Estonian: *füüsilise isiku tulu maksustamine*), corporate income taxation applicable to legal entities and permanent establishments of non-residents (in Estonian: *tulumaksu maksmise erijuhud*) and taxation of non-residents' income (in Estonian: *mitteresidentide tulu maksustamine*) are provided in Estonian Income Tax Act of 15 December 1999 currently in force, as amended (in Estonian: *Tulumaksuseadus*, hereinafter "EITA"). Estonian tax residents are taxed under the principle of worldwide income, while only limited taxation is applied to non-residents.

The Estonian income tax system encompasses corporate income tax ("CIT") which is levied on a deferred basis. This means that the CIT falls due only at the moment of making a profit distribution or deemed profit distribution in the form of dividend payments and other profit distributions; non-business payments or costs; hidden profit distributions in the form of loans to related entity; fringe benefits; gifts and donations; costs related to entertainment of guests. No CIT is due on received, retained and reinvested business income. An exception applies to credit institutions which pay advance payments of CIT at the rate of 14 percent on a quarterly basis.

Special regulation applies to profits earned by contractual investment funds which are treated as tax payers in a number of limited cases. In case of making payments subject to withholding tax, the tax is withheld by the fund manager.

The CIT rate is 20 percent (of the gross amount). The reduced CIT rate of 14 percent (of the gross amount) is applicable to profit distributions that qualify as "regular profit distributions". This reduced rate will partially be available for payments made from January 1, 2019 onwards and will take full effect from January 1, 2021. The amount of "regular dividends" subject to reduced rate is calculated based on the taxable profit distributions made within last three years before the profit distribution under question (specific calculation method is applied during the transition period in 2019 and 2020).

An additional 7 percent personal income tax ("PIT") is applied (withheld) to regular profit distributions taxed under a reduced rate, provided the distribution was made to a natural person (both resident and non-resident). The applicable double tax treaty may limit such withholding for tax non-residents of Estonia. No additional 7 percent tax applies if the dividend is distributed to corporate shareholders.

Estonia applies transfer pricing rules that are based on the Organization for Economic Co-operation and Development ("OECD") Transfer Pricing Guidelines for Multinational Enterprises and Tax Administrations. Under this, transactions between related entities not made under the arm's length conditions may result in income tax liabilities.

Estonian tax resident individual taxpayers are generally subject to PIT at the flat rate of 20 percent, including tax on interests and capital gains. Yearly income tax allowance of $\leq 6,000$ is decreasing if the annual income exceeds $\leq 14,400$ and will be calculated under the formula of $6,000 - 6,000 / 10,800 \times$ (annual income - 14,400), while the allowance cannot be lower than zero.

A natural person is an Estonian tax resident for income tax purposes if his or her place of residence is in Estonia or if he or she stays in Estonia for at least 183 days over the course of a period of 12 consecutive calendar months. A legal person, excluding a trust fund, is a resident if it is established pursuant to Estonian law. European public limited companies (SE) and European associations (SCE) whose registered office is registered in Estonia are also residents. A non-resident is a natural or legal person which does not meet the definitions of residency above. The provisions concerning non-residents apply also to a foreign association of persons or pool of assets (excluding contractual investment fund) without the status of a legal person, which pursuant to the law of the state of the incorporation or establishment thereof is regarded as a legal person for income tax purposes. Please note that depending on the specific facts the double residency may emerge and application of double tax treaty may lead to allocation of residency regardless of meeting the definition above.

Value-added tax is regulated under the Estonian Value-Added Tax Act of 10 December 2003 currently in force, as amended (Käibemaksuseadus, or "EVTA"). EVTA is based on the European Council Directive 2006/112/EC of 28 November 2006 on the common system of value added tax.

Withholding Tax

Non-resident Holders

According to the EITA, interest payments made by the Issuer to Estonian non-resident Holders (both corporate entities and natural persons) will not be subject to withholding tax in Estonia. The permanent establishments of non-residents in Estonia share the same tax treatment as resident corporate entities (see "—Resident Holders" below).

Resident Holders

Pursuant to the EITA, interest payments made by the Issuer to Estonian resident corporate tax payer Holders will not be subject to withholding tax in Estonia.

Withholding tax at the rate of 20 percent will be levied on the taxable interest payments made by the Issuer to Estonian resident natural person Holders. However, the Issuer will not withhold income tax if the Estonian resident natural person Holder has notified the Issuer that the income tax liability on the interest income has been postponed due to using an investment account regime by the Holder as specified in Article 172 of the EITA.

No withholding tax is applicable to capital gains received by corporate and natural person residents of Estonia from the sale of the Bonds.

Income Taxation

Non-resident Holders

According to the EITA, interest payments made by the Issuer to Estonian non-residents Holders (corporate entities and natural persons) is not subject to income tax in Estonia. The interest income and capital gains received by non-resident Holders may be subject to taxation in their country of residence. As an exception from the above, income tax at the rate of 20 percent is charged on gains derived by a non-resident from a transfer of claim which is related to an immovable or a structure (building) as a movable, which is located in Estonia.

With regard to interest income received by a permanent establishment located in Estonia, see "-Resident Holders" below.

Resident Holders

Corporate residents

Interest income and capital gains received by resident legal entities and permanent establishments of non-residents is not subject to CIT in Estonia upon receiving the profit. Such income is included in their profits of the resident or a permanent establishment and taxed upon distribution of profit pursuant to the respective procedures. CIT is levied on a deferred basis upon distributing profits. Permanent establishments of non-residents of Estonia are taxed under the same rules as resident corporate entities, with some special rules. Profit attributed to permanent establishment is subject to CIT when it has been taken out of the permanent establishment in monetary or non-monetary form.

Resident individuals

The interest income received by Estonian tax resident individuals is subject to 20 percent PIT in Estonia which is withheld by the Issuer acting through a fund manager. Interest income covers all interest accrued from loans, leases and other debt obligations, as well as securities and deposits, including such amount calculated on the debt obligations by which the initial debt obligations are increased.

Capital gains earned by Estonian tax resident individuals from the sale or exchange of Bonds is taxed as profit from the transfer of property, which is subject to PIT at the rate of 20 percent. Pursuant to Section 37 (1) of the EITA, a the gains or loss derived from the sale of Bonds is the difference between the acquisition cost and the selling price of the Bonds. The gains or loss derived from the exchange of property is the difference between the acquisition cost and the sale price of the Bonds. The gains or loss derived from the exchange of property is the difference between the acquisition cost of the property subject to exchange and the market price of the property received as a result of the exchange. Additionally, the Holder has the right to deduct certified expenses directly related to the sale or exchange of property from the Holder's gain or to add such expenses to the Holder's loss.

Exclusively for natural person tax payers, EITA enables postponement of the taxation of income derived from the publicly offered securities by using an investment account regime specified in Section 172 of the EITA. This special regime applies strictly to the securities referred to in section 171 of the EITA. The moment of taxation of the financial income held on an investment account is postponed until such income is withdrawn from the investment account (i.e., the amount withdrawn from the account exceeds the amount which had been previously paid in to the account).

Other Taxes and Duties

Estonia does not apply any other taxes or state effected duties on transferring the Bonds. Estonia does not apply gift taxes, except making a gift by a corporate entity is taxable as deemed profit distribution at the rate of 20 percent (from the gross amount). Estonia does not apply inheritance tax and wealth taxes. Respective state fees are applicable in case of initiating a judicial procedures against debtor, subject to partial of full reimbursement in case of successful judicial procedure. In case of using notarized form for certain transactions, the notary fees may be applicable.

Value-added Tax

There is no Estonian value-added tax payable in respect of payments in consideration for the issue of the Bonds or in respect of the payment of a redemption amount or principal under the Bonds or the transfer of a Bond. Transactions and acts related to the issue, sales and purchase of securities are value-added tax exempt.

APPENDIX A

Fund Rules

The text of the Fund Rules included as Appendix A to the Listing Prospectus is an English translation of the original Estonian text. In the event of discrepancies between the original Estonian text and the English translation, the Estonian text shall prevail.



Baltic Horizon Fund

Fund rules (hereinafter "the Rules")

These Rules are in force as of 23 May 2016.

1. GENERAL

- 1.1. Baltic Horizon Fund is a closed-ended contractual investment fund (the "Fund") registered and acting in accordance with the Estonian Investment Funds Act (the "IFA"). The Fund is a real estate fund as defined in the IFA.
- 1.2. The Fund is managed by Northern Horizon Capital AS, a fund management company established and registered in the Republic of Estonia, with a register code 11025345 and its seat in Tallinn, Estonia (the "Management Company").
- 1.3. The Fund is situated at the registered address of the Management Company.
- 1.4. The Fund is established for an undetermined period.
- 1.5. The Fund is a public fund.
 - 1.5.1. The Management Company shall pursue for the units of the Fund (the "Units") to be admitted to trading on a regulated securities market in the European Economic Area within a reasonable time after the first capital raising of the Fund.
 - 1.5.2. The Management Company shall retain the Units traded on a regulated securities market or multilateral trading facility in the European Economic Area. In case the Units are de-listed for any reason, the Management Company shall immediately seek new admission to trading in the same or another market.
 - 1.5.3. The Management Company may seek simultaneous trading of Units on different trading venues.
- 1.6. The Rules have been registered by the Estonian Financial Supervision Authority (the "FSA"). The Rules set out the basis for the activities of the Fund and the Management Company, and relations between the unit-holders of the Fund (the "Investors") and the Management Company. The Fund is operating and managed under the laws of Estonia. In case specific provisions of the Rules conflict with mandatory provisions of legislation, the provisions of legislation will apply. In case different provisions of the Rules conflict with each other or in case the Rules include misleading provisions, such provisions will be interpreted in accordance with the best interests of the Investors.
- 1.7. The depositary of the Fund is Swedbank AS (the "Depositary") (as further described in section 13 below).

- 1.8. The register of the Units (the "Register") is kept by the AS Eesti Väärtpaberikeskus (the "Registrar") (as further described in section 14 below).
- 1.9. The exact contact details of the Management Company, the Depositary, and the Registrar, including relevant office addresses, e-mail addresses, and phone numbers, are disclosed on the website of the Fund, www.baltichorizon.com (the "Website").

2. THE BASIS AND OBJECTIVE OF THE FUND'S ACTIVITY

- 2.1. The Fund is a pool of money raised through the issue of Units, and of other assets acquired from investing this money that belongs collectively to the Investors and that is managed by the Management Company.
- 2.2. The objective of the Fund is to combine attractive income yields with medium to long-term value appreciation by identifying and investing primarily in real estate, portfolios of real estate, and/or real estate companies and successfully exiting from these investments. The objective of the Fund is to provide its Investors with consistent and above average risk-adjusted returns by acquiring high quality cash flow-generating commercial properties with the potential for adding value through active management, thereby creating a stable income stream of high yielding current income combined with capital gains. Although the objective of the Fund is to generate positive returns for the Investors, the profitability of the Fund is not guaranteed to the Investors.

3. THE FUND'S INVESTMENT POLICY

- 3.1. Subject to certain restrictions outlined in the Rules and the law, the focus of the Fund is to invest into real estate properties located in Estonia, Latvia, and Lithuania. Such investments may include real estate properties experiencing financial or economic distress.
- 3.2. Up to 100% of the assets of the Fund may be invested in real estate and securities related to real estate. The Fund will invest in all types of real estate properties, including retail, office, and logistics properties.
- 3.3. The Fund shall invest, directly or indirectly, in real estate located in Estonia, Latvia, and Lithuania, with a particular focus on the capitals Tallinn, Riga, and Vilnius and a preference for city centres within or near the central business districts.

4. INVESTMENT RESTRICTIONS

- 4.1. At least 80% of the Fund's gross asset value (as defined in section 6.1 below) shall be invested in real estate and securities relating to real estate. The following are securities relating to real estate:
 - 4.1.1. the units or shares of a fund which is deemed to be a real estate fund according to the legislation of Estonia or other states;
 - 4.1.2. the shares of special purpose vehicles whose main activity is direct or indirect (through subsidiaries) investment in real estate or management of real estate ("SPV");
 - 4.1.3. derivative instruments whose underlying assets are securities specified in subsections 4.1.1 and 4.1.2 above.

- 4.2. Up to 20% of the Fund's gross asset value (as defined in section 6.1 below) may be invested in the following assets not specified in section 4.1:
 - 4.2.1. deposits with credit institutions;
 - 4.2.2. shares and other similar tradable rights in companies investing directly or indirectly into real estate property;
 - 4.2.3. bonds, convertible bonds, and other tradable debt obligations issued;
 - 4.2.4. subscription rights and other tradable rights granting the right to acquire securities specified in subsections 4.2.2 and 4.2.3 above;
 - 4.2.5. money market instruments;
 - 4.2.6. tradable depositary receipts;
 - 4.2.7. derivative instruments.
- 4.3. The weighting of each asset class, type of issuer, region, and sector of the assets of the Fund shall be determined in the course of the everyday management of the Fund in compliance with the Rules.

4.4. **Investment in real estate and securities relating to real estate**

- 4.4.1. The assets of the Fund may be invested in real estate either directly or indirectly through SPV(s). Therefore, every reference made to investments in real estate properties in the Rules also means investments into SPVs.
- 4.4.2. The real estate assets into which the Fund directly or indirectly invests are located in Estonia, Latvia, and Lithuania. Although the Fund shall invest mainly into commercial real estate properties, such as retail and office properties, up to 20% of the Fund's gross asset value (as defined in section 6.1 below) may be invested into other types of properties.
- 4.4.3. Securities of investment vehicles (including, but not limited to, joint ventures, SPVs and other real estate funds) into which the Fund may invest under section 4.1 above may be registered in any jurisdiction provided that the investment strategy of those investment vehicles is not in conflict with the investment strategy of the Fund under these Rules. Shares of SPVs may only be registered in other countries than Estonia, Latvia or Lithuania with prior approval by the Depositary.
- 4.4.4. The Fund shall meet the following risk diversification requirements:
 - (a) up to 50% of the gross asset value (as defined in section 6.1 below) of the Fund may be invested in any single real estate property, or in any single real estate company or fund;
 - (b) the annual rental income from one single tenant shall not form more than 30% of the total annual net rental income of the Fund.
- 4.4.5. At least 80% of gross asset value (as defined in section 6.1 below) shall be allocated for projects which involve investment in real estate with a stabilised cash flow, and also into properties with the potential to add value through active asset management, refurbishment, and development. Up to 20% of gross asset value (as defined in section 6.1 below) may be allocated to investments of a more opportunistic nature such as participating in forward funding development projects and undeveloped land purchases.

4.4.6. The Fund may not invest in assets that to a significant degree are used for gambling, pornographic, or tobacco-producing activities. The Fund shall be considered as having invested into assets that to a significant degree are used for the above activities if the net rental income for the space (square meters) used for the above activities would exceed 10% of the total net rental income of that asset. The Fund shall not solicit new tenants proposing to use the assets for the above activities.

4.5. **Transactions with derivative instruments**

4.5.1. Transactions with derivative instruments may be performed on account of the Fund provided that the requirements set forth in legislation, the internal rules of the Management Company for transactions with derivative instruments, and the Rules are met. The assets of the Fund may be invested in derivative instruments only for the purpose of hedging the property loan risks. An agreement, which includes a right or an obligation of the Fund to acquire, swap, or sell real estate, such as forward financing or commitment arrangements, shall not be considered to be a derivative instrument.

4.6. Miscellaneous

- 4.6.1. The Management Company has, on account of the Fund, the right to guarantee an issue of securities, provide surety, take a loan, issue debt securities, enter into repurchase or reverse repurchase agreements, and conclude other securities-borrowing transactions. Subject to the discretion of the Management Company, the Fund aims to leverage its assets by borrowing an amount of up to 50% of the value of its assets. At no point in time may the Fund's leverage exceed 65% of the value of its assets. Loans may be taken for periods of up to 30 years.
- 4.6.2. The Fund may grant loans only to SPVs and may issue guarantees or provide surety only to secure the fulfilment of the obligations of SPVs.
- 4.6.3. As the purpose of the Fund is to invest in real estate property, the acquisition process of which may be time-consuming, the Management Company aims to invest any new capital raised for the Fund within a reasonable time period.
- 4.6.4. The investment restrictions set forth in sections 4.1 and 4.2 above do not apply for the first 12 months after the date the Rules are registered with the FSA and for the first 12 months after each additional capital raising for the Fund.
- 4.6.5. Risk diversification requirements provided for in these Rules may be temporarily exceeded for reasons outside the control of the Management Company. Exercising a right of pre-emption to acquire securities, a bonus issue, a change in the market value of securities, and other such reasons are deemed to be reasons outside the control of the Management Company if the objective of the transactions performed on account of the Fund is to observe the aforementioned requirements, taking into account the interests of the Investors.

5. UNITS AND THE RIGHTS AND OBLIGATIONS ATTACHED TO THE UNITS

- 5.1. A Unit represents the Investor's share in the assets of the Fund. The Fund has one class of Units. Units are held in the registered form and no Unit certificates will be issued.
- 5.2. Units are issued with no nominal value.

- 5.3. A Unit is divisible.
 - 5.3.1. The fractions of Units, if any, that emerge from dividing Units are rounded to three decimal points. The following rules are applied for rounding: numbers NNN.NNN0 until NNN.NNN4 are rounded down to NNN.NNN and numbers NNN.NNN5 to NNN.NNN9 are rounded up to NNN.NN(N+1).
 - 5.3.2. Trading in Units on any trading venue where the Units are admitted to trading may occur only in whole number of Units, unless fractions of Units can be traded under the rules of the trading venue.
- 5.4. Units acquired by an Investor shall be registered in the Investor's, or in a nominee holder's registry account in the Register, acting on the account of the Investor.
- 5.5. An Investor cannot request that the common ownership of the Fund be terminated or that the Investor's share be separated from the Fund's assets.
- 5.6. The Investors have the following rights deriving from the Units:
 - 5.6.1. to purchase, sell, pledge or otherwise dispose of the Units;
 - 5.6.2. to own the share of the Fund's assets corresponding to the number of Units owned by the Investor;
 - 5.6.3. to receive, when payments are made, pursuant to the Rules, the share of the cash flows of the Fund proportional to the number of Units owned by the Investor;
 - 5.6.4. to receive, pursuant to the Rules, the share of the assets remaining upon liquidation of the Fund proportional to the number of Units owned by the Investor;
 - 5.6.5. to convene a general meeting of Investors (the "General Meeting") in accordance with the Rules and the law;
 - 5.6.6. to participate and vote in the General Meeting pursuant to the number of votes provided for in section 10.10;
 - 5.6.7. to propose supervisory board (as defined in section 11, the "Supervisory Board") member candidates for election in the General Meeting;
 - 5.6.8. to request that the Registrar issue a certificate or an extract from the Register concerning the Units owned by the Investor;
 - 5.6.9. to demand that the Management Company compensate for any damage caused by a breach of its obligations;
 - 5.6.10. to access, at the registered address of the Management Company, the documents and information specified in section 16.1 and receive, upon respective request, copies of any of the documents specified in sections 16.1.1, 16.1.2, 16.1.4 and 16.1.12 without charge;
 - 5.6.11. to exercise other rights and take other action as prescribed by law or the Rules.
- 5.7. The exchange of Units with fund units of other funds managed by the Management Company is not allowed.
- 5.8. The rights and obligations attached to a Unit with respect to an Investor shall enter into force upon acquisition of a Unit and shall terminate upon disposal or redemption of a Unit. Each Investor acquiring a Unit or Units is deemed to have agreed to the Rules by subscribing for new Units or upon the Units being credited to the securities account of the Investor as

a result of a trade with a third person. A Unit is deemed issued upon registration thereof with the Register and a Unit is deemed redeemed upon cancellation thereof with the Register.

- 5.9. An Investor must exercise the rights attached to the Units in good faith and in accordance with legislation and the Rules. The objective of exercising the rights of an Investor may not be to cause damage to other Investors, to the Fund, to the Management Company, to the Depositary, or to third persons.
- 5.10. An Investor is not personally liable for the obligations of the Fund, obligations assumed by the Management Company on account of the Fund, or for obligations the performance of which the Management Company has the right to demand from the Fund pursuant to the Rules. The liability of an Investor for performance of such obligations is limited to the Investor's share in the assets of the Fund.
- 5.11. An Investor shall pay any transaction fees and service charges which may be demanded by brokers, custodians, or other intermediaries (including the Registrar) upon purchase or sale of Units.

6. ESTABLISHING GROSS PROPERTY VALUE, FUND NET ASSET VALUE, AND GROSS ASSET VALUE OF PROPERTY

- 6.1. The gross property value shall be determined based on the aggregate market value of all real estate properties belonging to the Fund (the "Gross Property Value"). The gross asset value shall be determined based on the aggregate of the Gross Property Value and the market value of all other consolidated assets of the Fund and the SPVs (excluding shares of SPVs holding real estate) (the "GAV"). The Gross Property Value and GAV shall be calculated in Euros as of the last banking day of each calendar month (the "Valuation Day"). A banking day shall mean any calendar day that is not Saturday, Sunday, a national or public holiday in Estonia, or another day which is considered to be a public holiday by a relevant payment system operator (a "Banking Day").
- 6.2. The net asset value of the Fund shall be determined based on the aggregate market value of the securities (including shares of SPVs), other property, and rights belonging to the assets of the Fund from which claims against the Fund are deducted (the "NAV").
- 6.3. The NAV of a Unit equals the NAV of the Fund divided by the number of Units issued and not redeemed as at the point of valuation (the "NAV of the Unit").
- 6.4. The NAV of the Fund shall be established in accordance with the relevant principles set forth in the internal rules of the Management Company and in legislation and shall be calculated on each Valuation Day. The NAV of the Fund and of a Unit shall be calculated in Euros.
- 6.5. If, after determining the NAV of the Fund, an event or circumstance occurs or appears which in the Supervisory Board's best professional opinion materially affects the NAV of the Fund, then the Supervisory Board may order a re-evaluation of the fixed market value and re-evaluate the NAV of the Fund or of a Unit provided that failure to carry out such re-evaluation would damage the interests of the Investors.
- 6.6. The NAV of a Unit shall be calculated as of each Valuation Day and as of each day when Units are issued. A Unit's NAV shall be rounded up to four decimal points. The NAV of the Fund and of a Unit as of each Valuation Day and issue price of a Unit shall be made available on the Website and at the registered office of the Management Company on the 15th day of the following month at the latest. If such day is not a Banking Day, then the above information shall be made available on the first Banking Day after such day.

6.7. The Management Company may suspend the determination of the NAV of the Fund during the existence of any state of affairs which constitutes an emergency as a result of which disposals or accurate valuation of a substantial portion of the assets owned by the Fund would be impracticable or when, for any other reason, the prices of any investments owned by the Fund cannot be promptly or accurately ascertained, provided the suspension is justified with regard to the interests of Investors. The suspension of the determination of the NAV of the Fund will be announced on the Website.

7. VALUATION OF REAL ESTATE

- 7.1. To determine the market value of real estate property belonging to the Fund, the Management Company shall ensure appraisal of such property at least once a year at the end of the financial year and prior to the auditing of the Fund's annual report. The Supervisory Board may propose the Management Company to undertake appraisal more often, if there are exceptional circumstances which in the Supervisory Board's opinion could have a material impact on the fair market value of the properties.
- 7.2. Any real estate belonging to the Fund shall be appraised by an independent real estate appraiser appointed from time to time by the Management Company after consultation with the Supervisory Board. Only a licensed independent real estate appraiser of high repute and sufficient experience in appraising similar property and operating in the country where any relevant real estate property is located may evaluate real estate belonging to the Fund.
- 7.3. The appraiser may not be an affiliate of the Management Company. The appraiser shall value only real estate properties for which it can act as independent expert, without any conflicts of interest arising due to other connections with the respective property.
- 7.4. The appraiser(s) appointed by the Management Company shall be disclosed in the annual report of the Fund for each year and the Management Company shall inform the FSA of the appointed appraiser and the criteria under which the appointment was decided.
- 7.5. The real estate appraiser shall prepare an appraisal report outlining the results of the appraisal. The appraisal reports shall be prepared in accordance with a recognised property valuation standard. If so provided in the internal rules of the Management Company, such appraisal report shall be accompanied by the Management Company's internal valuation statement in which case the overall valuation process of Fund's assets (including real estate) shall be considered internal. Real estate shall be reflected in the Fund's Gross Property Value, GAV, and NAV on the basis of the value of the real estate recorded in the appraisal report and, if relevant, the Management Company's internal valuation statement. The Management Company shall make a condensed form of the appraisal report regarding real estate belonging to the Fund available to Investors on the Website.

8. ISSUE, REDEMPTION, AND PURCHASE OF UNITS

- 8.1. Units are issued by the Management Company on behalf of the Fund.
- 8.2. The Management Company may issue and offer Units to the public or through a private placement in accordance with applicable laws and the Rules. Units are issued and offered only during specific times determined by the Management Company; Units are not available for subscription at all times.
- 8.3. The issue of new Units may be determined:

8.3.1. at the General Meeting, or

- 8.3.2. by the Management Company, if it has received approval from the Supervisory Board and if new Units will be issued at the most recent NAV.
- 8.4. New Units shall be issued in accordance with the Rules, applicable laws and regulations, and the terms and conditions of the specific issue. The terms and conditions of the first issue of the Units after the registration of the Rules shall be determined by the Management Company.
- 8.5. In order to acquire Units, an Investor must subscribe for the Units and pay the full issue price. By submitting the subscription order, an Investor agrees to the Rules and to the terms and conditions of the specific issue of Units and undertakes to adhere thereto.
- 8.6. An Investor shall be required to pay in full for the Units, and on the dates, as specified in the terms and conditions of the specific issue of Units. The Management Company shall not charge nor deduct any subscription fees from the paid in issue price.
- 8.7. The issue price of a Unit shall be determined by the Management Company. If the issue of new Units is resolved at the General Meeting in accordance with sections 8.3.1 and 10.3.1, the Management Company shall follow the terms and conditions set forth in the General Meeting resolution. If so determined at the General Meeting and provided that the IFA allows that, Units may be issued at discount or in excess of the NAV. The Management Company shall have the right to solely determine the issue price for the first issue of Units.
- 8.8. An investor can subscribe only for a whole number of Units without fractions, unless otherwise specified in the terms and conditions of the specific issue of Units. The allocation of Units shall be determined by the Management Company under the terms and conditions of the specific issue of Units.
- 8.9. Units shall be issued and registered in the Investor's securities account in the Register on the payment date specified in the terms and conditions of respective issue.
- 8.10. If an Investor fails to pay in the issue price in accordance with the terms and conditions of the issue, or is otherwise in violation of the terms and conditions of the issue or the Rules, no Units shall be issued to the Investor.
- 8.11. The Units are not redeemable at the request of the Investor. The Units shall be redeemed upon liquidation of the Fund.
- 8.12. The Management Company is entitled to purchase Units on account of the Fund, provided that:
 - 8.12.1. such transactions are, or the purchase plan is, approved by the General Meeting. After the Units have been admitted to trading, the Management Company has the right to decide the purchase of the Units on account of the Fund within 1 month for the purposes of stabilisation in accordance with European Commission Regulation (EC) No 2273/2003 of 22 December 2003 implementing Directive 2003/6/EC of the European Parliament and of the Council as regards exemptions for buy-back programmes and stabilisation of financial instruments;
 - 8.12.2. the aggregate number of Units bought back and held by the Fund shall not exceed 10% of the total number of Units at any time;
 - 8.12.3. Units held by the Fund shall not grant any unit-holder rights to the Fund or to the Management Company;
 - 8.12.4. any purchase shall be executed in accordance with applicable legislation and with the rules of the trading venue; and

8.12.5. the Management Company shall either cancel or sell the Units within 3 months after the purchase.

9. **DISTRIBUTIONS TO INVESTORS**

- 9.1. The Management Company intends to make distributions from the cash flow of the Fund at least annually in cash to the Investors on a pro rata basis.
- 9.2. A distribution shall be paid to Investors if all of the following conditions are met:
 - 9.2.1. the Fund has retained such reserves as required for the proper running of the Fund;
 - 9.2.2. the distribution does not endanger liquidity of the Fund;
 - 9.2.3. the Fund has made necessary follow-on investments in existing properties, i.e. investments into the development of existing properties of the Fund, and making new investments. The total of the Fund's annual net income that may be retained for making such investments is 20% of the Fund's annual net income of the previous year.
- 9.3. The Management Company shall disclose the Record Date (as defined in section 9.5) and the payment date of each distribution event on the Website and by a stock exchange release disclosed on the website of the trading venue where the Units are admitted to trading (the "Stock Exchange Release"), at least ten Banking Days prior to the Record Date.
- 9.4. Net disposal proceeds received, if any, shall either be reinvested or distributed to the Investors depending on whether the Management Company sees suitable investment opportunities in the market.
- 9.5. The Investors entitled to the distribution payments under this section 9 shall be determined two Banking Days prior to the payment date (the "Record Date").
- 9.6. Distributions will be made in cash to the current account of the Investor connected to the securities account in the Register.

10. GENERAL MEETING

- 10.1. Investors participate in the governance of the Fund through the General Meeting.
- 10.2. General Meetings shall be held at the seat of the Management Company unless otherwise prescribed in the notice convening the meeting.
- 10.3. The Investors at the General Meeting are entitled to resolve the following matters:
 - 10.3.1. issue new Units;
 - 10.3.2. amend the procedure for the making of distributions to Investors;
 - 10.3.3. approve and recall the members of the Supervisory Board and determine the remuneration of the members;
 - 10.3.4. change the Management Company at the initiative of the Investors;
 - 10.3.5. liquidate the Fund;
 - 10.3.6. amend the procedure for the redemption of Units;
 - 10.3.7. increase the Management Fee and Depositary Fee and other fees and charges payable on account of the Fund;

- 10.3.8. decide on the merger and transformation of the Fund unless otherwise provided by the IFA;
- 10.3.9. amend the fundamental principles of the investment policy of the Fund;
- 10.3.10. establish a term for the Fund and amending the term, if established;
- 10.3.11. amend the Rules;
- 10.3.12. purchase of Units on account of the Fund.
- 10.4. The Management Company shall convene the General Meeting at least once a year, after the Management Company has approved the annual report of the Fund. In addition to the annual meeting, the Management Company shall convene the General Meeting as often as there is a need to resolve issues specified in section 10.3. The Management Company shall convene the General Meeting within 6 months after the Units have been de-listed and the Management Company has not succeeded in having the Units re-admitted to trading.
- 10.5. The FSA or Investors whose Units represent at least 1/10 of the votes are entitled to request the Management Company convene the General Meeting and propose issues to be included in the agenda of the General Meeting. If the Management Company does not convene the General Meeting within one month after receipt of a request, the FSA or Investors have the right to convene the General Meeting themselves.
- 10.6. Notice of the General Meeting shall be published at least three weeks in advance. A notice convening a General Meeting is published on the Website and via the Stock Exchange Release. At the same time as the publication of a notice, if the IFA so stipulates, it also shall be published in at least one of the daily national (Estonian) newspapers.
- 10.7. The notice shall be accompanied with information related to the items in the agenda. Investor(s) requesting a change of the Management Company under section 10.3.4. shall submit to the Investors the consent of the new management company to undertake the duties of the management company.
- 10.8. The Investor, who is a registered unit-holder in the Register, or a representative of the Investor, who has been granted an authorisation document in writing, may participate in a General Meeting. The participation of a representative shall not deprive the Investor of the right to participate in the General Meeting.
- 10.9. A list of the Investors participating in a General Meeting including the names of the Investors, the number of votes attached to their Units, and the names of the representatives of the Investors, is prepared at the General Meeting. The list shall be signed by the chair of the General Meeting, the secretary of the meeting, and each Investor or his or her representative participating in the General Meeting. The authorisation documents of representatives shall be appended to the minutes of the General Meeting.
- 10.10. In order to adopt resolutions at the General Meeting, the proportion of votes belonging to the Investor is determined pursuant to the ratio of the number of votes arising from Units belonging to the Investor and the number of votes arising from all Units which have been issued as of ten days before the General Meeting is held. To participate in any General Meeting, an Investor is required to have Units registered in its name in the Register as of ten days before the date of the General Meeting.
- 10.11. At the General Meeting, Investors may adopt resolutions if more than 1/2 of the votes represented by the Units are present. If there are less than, or equal to, 1/2 of votes represented at the General Meeting, the Management Company may, within three weeks

but not earlier than after seven days, convene another General Meeting with the same agenda. The new General Meeting is permitted to adopt resolutions regardless of the number of votes represented at the meeting. Except for resolutions to be adopted under sections 10.14 and 10.15 below.

- 10.12. An issue which is initially not on the agenda of the General Meeting may be added to the agenda during the General Meeting with the consent of at least 9/10 of the Investors who participate in the General Meeting if their Units represent at least 2/3 of the votes.
- 10.13. A resolution of the General Meeting shall be adopted if more than 1/2 of the votes represented at the General Meeting are in favour, unless a greater majority requirement is prescribed under sections 10.14 or 10.15 below.
- 10.14. In order to adopt resolutions in matters specified in sections 10.3.2, 10.3.5, 10.3.6, 10.3.8, 10.3.9, 10.3.10, and 10.3.11 above, more than 3/4 of the votes represented by the Units shall be present and more than 4/5 of the votes represented at the General Meeting shall vote in favour to adopt those resolutions.
- 10.15. In order to adopt a resolution as specified in section 10.3.4, more than 3/4 of the votes represented by the Units shall be present and more than 4/5 of the votes represented at the General Meeting, excluding votes represented by the Management Company and its related parties (as defined in section 10.17 below), and also excluding votes represented by any Investor holding, directly or indirectly via its related persons (as defined in section 10.17 below for the Management Company), more than 50% of all units, shall vote in favour to adopt the resolution.
- 10.16. The General Meeting may adopt a resolution to amend the procedure for the redemption of Units (section 10.3.6) only together with a resolution on liquidation of the Fund (section 10.3.5).
- 10.17. The Management Company and its related parties who hold Units and are participating in the General Meeting shall abstain from voting in all issues where there is a potential conflict of interest between the Fund and the Management Company, including but not limited to voting on raising the Management Fee. Related parties shall mean companies belonging to the same consolidation group as the Management Company, shareholders of the Management Company and of the companies belonging to the same consolidation group as the Management bodies of the Management Company and of the companies belonging to the same consolidation group as the Management bodies of the Management Company and of the companies belonging to the same consolidation group as the Management bodies of the Management Company and of the companies belonging to the same consolidation group as the Management bodies of the Management Company.

11. SUPERVISORY BOARD

- 11.1. The Fund shall have a supervisory board consisting of three to five members (the "Supervisory Board"). The Supervisory Board acts solely in an advisory capacity and the Management Company shall remain responsible for making decisions related to the fund management.
- 11.2. The members of the Supervisory Board shall be appointed at the General Meeting for a period of at least two years. The Management Board shall appoint the first members of the Supervisory Board and determine their remuneration immediately after the registration of the Fund. The following principles shall be followed when appointing the Supervisory Board members:
 - 11.2.1. a member shall have recognized experience in the real estate market(s) in Estonia, Latvia, or Lithuania, an impeccable business reputation, and an appropriate education;

- 11.2.2. only one of the members may be related to the Management Company, i.e. the person is a member of the management board or supervisory council or shareholder of the Management Company or of any other company belonging to the same consolidation group with the Management Company, or is otherwise related to or appointed by the Management Company;
- 11.2.3. at least one of the members should represent Investors who are not related to the Management Company and are not related to the ten largest Investors in terms of Units held as of ten days before the date of the General Meeting, or be an independent member not related to any Investor.
- 11.3. The Supervisory Board and its members are not allowed to delegate their rights to other persons.
- 11.4. Supervisory Board members shall elect a chairman from among themselves in the first meeting after election of any new member(s).
- 11.5. The Management Company shall consult with the Supervisory Board on the following matters:
 - 11.5.1. the approval of an appraiser for the valuation of real estate in the Fund to be appointed by the Management Company;
 - 11.5.2. the approval of an auditor of the Fund to be appointed by the supervisory council of the Management Company;
 - 11.5.3. the approval of the depositary bank of the Fund to be chosen by the Management Company;
 - 11.5.4. the approval of the issue of new units under section 8.3.2;
 - 11.5.5. any issues that may involve conflicts of interest related to the Fund;
 - 11.5.6. any other issues in accordance with the Rules.
- 11.6. A meeting of the Supervisory Board shall be convened by the Management Company at least once per quarter. Each member of the Supervisory Board and the Fund Manager(s) (as defined in section 12.3 below) has the right to convene a meeting. The Supervisory Board has the right to pass decisions without convening a meeting in case all the Supervisory Board members agree not to convene a meeting. The meetings of the Supervisory Board shall be arranged by the chairman of the Supervisory Board.
- 11.7. The Supervisory Board is entitled to pass decisions if more than half of the members take part in the meeting.
- 11.8. A decision of the Supervisory Board shall be adopted if more than half of the members present at the meeting vote in favour of the decision. In case the Supervisory Board adopts decisions without convening a meeting a decision shall be adopted if more than half of the members vote in favour of the decision.
- 11.9. The minutes of the Supervisory Board meetings shall be recorded and sent to all Supervisory Board members. The minutes of the meeting shall be signed by all Supervisory Board members who participated in the meeting and the person who took the minutes. In case the Supervisory Board member does not agree with the passed decisions, the member's different opinions will be added to the minutes and that member of the Supervisory Board will confirm the opinion with a signature.
- 11.10. In order to pass decisions, the Supervisory Board may request reports and clarifications from the Management Company and the Fund Manager(s) (as defined in section 12.3 below) and give them reasonable time to prepare such reports.

11.11. Supervisory Board members are entitled to remuneration for their service. The amount of remuneration payable to the chairman and members of the Supervisory Board shall be decided at the General Meeting.

12. RIGHTS AND OBLIGATIONS OF THE MANAGEMENT COMPANY

- 12.1. The basis of the activities of the Management Company is set forth in the articles of association of the Management Company, the Rules, and legislation.
- 12.2. The Management Company has the right to dispose of and possess the assets of the Fund and other rights arising therefrom. The Management Company shall conclude transactions with the Fund's assets (including investing the Fund's assets) in its own name and on account of the Fund.
- 12.3. To manage the assets of the Fund, the management board of the Management Company shall appoint one or more fund managers whose duty it is to coordinate the investment of the Fund's assets and other activities related to management of the Fund and to monitor that the Fund is managed pursuant to the provisions of legislation and the Rules (the "Fund Manager"). The Management Company is responsible for making and implementing investment and divestment decisions in its own name and exclusively in the interests of and on joint account of the Investors.
- 12.4. The Management Company shall determine the Fund's investment policy and perform the duties specified in subsection 12.11, unless such duties have been delegated to third parties. The Management Company shall invest the Fund's assets in compliance with the investment policy specified in the Rules and observe the investment restrictions specified in the Rules and legislation. The Management Company shall obtain sufficient information about the assets it plans to acquire or has acquired on account of the Fund, monitor the financial and economic situation of the issuer whose securities it plans to acquire or has acquire or has acquired on account of the Fund, monitor the financial and economic situation of the issuer whose securities it plans to acquire or has acquired on account of the Fund, and obtain sufficient information about the solvency of counterparties with whom transactions are made on account of the Fund.
- 12.5. The Management Company shall manage the assets of the Fund separately from its own assets, assets of other funds, and pools of assets managed by the Management Company. The assets of the Fund do not form part of the bankruptcy estate of the Management Company and any claims of creditors of the Management Company shall not be satisfied out of the Fund's assets.
- 12.6. The Management Company shall arrange the maintenance and preservation of immovables directly or indirectly owned by the Fund. In arranging the maintenance and preservation of immovables, the Management Company shall observe the following principles: (i) immovables must be kept and maintained prudently, (ii) immovables must be insured, if possible, and (iii) in case of extraordinary 'wear and tear' of an immovable (including a building constituting an essential part of an immovable) or extraordinary deterioration in its condition, the immovable (including a building constituting an essential part of the immovable) must, if possible, be restored to its former condition, repaired, or improved.
- 12.7. The Management Company may (but is not obliged to) acquire and own Units. The Units owned by the Management Company may not exceed 5% of all Units. In cases addressed by legislation, the Management Company shall notify FSA of its acquisition of Units. Information on the size of the holding of the Management Company in the Fund shall be made available according to section 16.1.10.

- 12.8. The Management Company has the right and the duty to submit a claim in its own name on behalf of the Investors or the Fund against the Depositary or third parties if not submitting such a claim would or could result in significant damage to the Fund or the Investors. The Management Company is not required to submit such a claim if the Fund or the Investors have already submitted a claim.
- 12.9. The Management Company shall be liable for any damage caused to the Fund or the Investors due to a violation of its duties under the Rules and applicable laws.
- 12.10. The Management Company shall arrange the accounting of the Fund. The Management Company shall keep the accounting of the Fund separate from the accounting of the Management Company and the accounting of its other funds.
 - 12.10.1. The financial information of the Fund shall be prepared in accordance with the International Financial Reporting Standards (IFRS).
 - 12.10.2. The financial year of the Fund lasts from 1 January to 31 December.
- 12.11. The Management Company may delegate the following duties to third parties to the extent provided in the IFA and pursuant to the procedure set forth in the IFA:
 - 12.11.1. investing the Fund's assets, which means making of investment decisions upon investment of the Fund's assets;
 - 12.11.2. organising the issue and redemption of Units;
 - 12.11.3. issuing of documentation proving the registration of Units in the Register belonging to the Investor;
 - 12.11.4. arranging the sales and marketing of the Units;
 - 12.11.5. providing necessary information and other customer services to the Investors;
 - 12.11.6. keeping account of the Fund's assets and organising the accounting of the Fund;
 - 12.11.7. determining the Fund's NAV;
 - 12.11.8. organising of maintenance of the register of Units;
 - 12.11.9. calculating of the Fund's net income and arranging the distribution from the cash flows to the Investors;
 - 12.11.10. monitoring compliance of the activities of the Management Company and the Fund with legislation, including applying a relevant internal audit system;
 - 12.11.11. maintening and preserving of immovables and any related activities;

12.11.12. any of the activities directly related to the activities listed above.

- 12.12. In delegating the services related to the maintenance and preservation of immovables (section 12.11.11), respective service agreements may be entered into directly between a third party service provider and the SPV.
- 12.13. Any delegation of duties does not exempt the Management Company from liability related to the management of the Fund.
- 12.14. The duties of the Management Company in full may be transferred to a third party fund management company in accordance with the IFA. The change of the Management Company may be initiated by the Management Company in accordance with a resolution of the supervisory council of the Management Company, or by the Investor(s) in accordance with section 10.15 of the Rules.

- 12.15. The transfer of the fund management to another management company shall be arranged based on the approval by the FSA.
 - 12.15.1. The Management Company shall act in good faith in negotiating and signing the transfer agreement, obtaining FSA approval, and performing other tasks under the decision of the supervisory council of the Management Company or the resolution of the General Meeting to transfer the fund management to another management company. The costs of the transfer shall be borne by the new service provider, unless otherwise agreed in the transfer agreement.
 - 12.15.2. The duties of the Management Company shall be transferred to the new management company under the transfer agreement not earlier than one year from the approval by the FSA, unless shorter term is agreed in the transfer agreement.

13. ACTIVITIES OF THE DEPOSITARY

- 13.1. The Management Company shall enter into a depositary contract with the Depositary for the safekeeping of the Fund's money and assets, including financial instruments and other assets, with the Depositary, and for overseeing and monitoring of the Fund's activities.
- 13.2. The Depositary shall hold in custody all financial instruments of the Fund that can be registered in a financial instruments account opened in the Depositary's books (the "Safekept Instruments"). Assets that can be held in custody by the Depositary shall be determined in a depositary contract.
- 13.3. All other assets of the Fund that are not condsidered financial instruments, including cash, immovable and movable property, rights, and shares of SPVs not registered with central securities depositaries in Estonia, Latvia or Lithuania, shall be subject to verification of ownership and record keeping duties by the Depositary. The Management Company may execute transactions with the Fund's assets only through the Depositary or after prior notification of the Depositary.
- 13.4. In performing the monitoring and oversight of the Fund's activities, the Depositary shall be responsible for:
 - 13.4.1. ensuring that the sale, issue, repurchase, redemption, and cancellation of Units are carried out in accordance with the IFA and the Rules;
 - 13.4.2. ensuring that the NAV of the Units is calculated in accordance with the IFA and the Rules;
 - 13.4.3. carrying out the instructions of the Management Company, and assessing their compliance with the IFA, and with the Rules;
 - 13.4.4. ensuring that in transactions involving the Fund's assets, any consideration is remitted to the Fund in full and within the usual time limits;
 - 13.4.5. ensuring that the distributions from the Fund cash flow are made in accordance with the IFA and the Rules;
 - 13.4.6. ensuring that the cash flows of the Fund are properly monitored, and, in particular, that all payments made by or on behalf of Investors, upon the subscription of Units, have been received, and credited to the Fund account.
- 13.5. The functions, rights, obligations and liability of the Depositary with regard to the Fund and the Management Company derive from the Rules and the depositary contract between the

Management Company and the Depositary, IFA and other applicable regulations. The Depositary shall be liable to the Fund or to the Investors, for the loss of the Safekept Instruments held in custody by the Depositary or a third party to whom the custody of financial instruments held in custody has been delegated. In the case of such a loss of the Safekept Instruments, the Depositary shall return a financial instrument of identical type or the corresponding amount to the Fund or the Management Company acting on behalf of the Fund without undue delay. The Depositary shall not be liable if it can prove that the loss has arisen as a result of an external event beyond its reasonable control, the consequences of which would have been unavoidable despite all reasonable efforts by the Depositary to the contrary.

- 13.6. The Depositary has the right to enter into contracts with third parties for the delegation of its duties (including the duty to safekeep the Fund's assets) pursuant to the IFA and other applicable regulations and the depositary contract, provided that the following conditions are met:
 - 13.6.1 the intention of delegation is not to avoid the requirements of the IFA;
 - 13.6.2 there is an objective reason for the delegation;
 - 13.6.3 the Depositary has exercised all due skill, care, and diligence in the selection and the appointment of any third party to which it delegates duties, and continues to exercise all due skill, care and diligence in the periodic review and ongoing monitoring of any third party to whom it has delegated duties and of the third party's performance of those duties;
 - 13.6.4 the Depositary ensures that the third party has structures and expertise adequate and proportionate to the nature and complexity of the assets of the Fund, or the Management Company acting on behalf of the Fund, which have been entrusted to it, and the third party is subject to effective prudential regulation, including minimum capital requirements, and supervision in the relevant jurisdiction; and
 - 13.6.5 the third party is subject to an annual external periodic audit to ensure that the financial instruments are in its possession.

14. REGISTER OF UNITS

- 14.1. The Register is kept by the Registrar. The Registrar operates under the laws of Estonia applicable to the registration of securities and the settlement of securities trades.
- 14.2. The Units are deemed to belong to the person in whose name the securities account is held in the Register, except for the Units held in a nominee account, in which case the Units are deemed to belong to the client of the nominee holder. Despite the foregoing, only persons in whose name a securities account is held are entitled to exercise rights arising out of the Units under the Rules. A unit-holder has the right to rely on the entry in the Register when performing his/her rights and duties in relation to third parties. The Registrar shall issue a statement of Units owned by the unit-holder upon the unit-holder's request.
- 14.3. By subscribing for or purchasing Units, the Investor consents to the processing of their information (including personal data) by the Registrar and the Management Company to the extent necessary for keeping the Register and performing other duties under the Rules or applicable law.

- 14.4. The Registrar shall make entries in the Register on the basis of the transaction information related to the Units. Entries may also be based on court judgments or other grounds approved by the Registrar.
- 14.5. Information and documents submitted to the Registrar for an entry to be made shall be preserved by the Registrar for at least ten years from the date of the corresponding entry. Information shall be preserved in the form of documents or in a format which can be reproduced in writing.
- 14.6. The Registrar shall be liable for breach of its obligations arising from the law and agreement on keeping the Register, and it shall reimburse any damages caused, except when the breach did not occur because of the activities of Registrar.

15. FEES AND EXPENSES PAID OUT OF THE FUND

15.1. Management fee

- 15.1.1. The Management Company shall be paid a management fee on account of the Fund for managing the Fund (the duties of the Management Company are set forth in section 12 and in the IFA) (the "Management Fee"). The value added tax (if applicable) shall be added to the Management Fee and paid on account of the Fund.
- 15.1.2. The Management Fee shall be calculated as follows:
- (a) The Management Fee shall be calculated quarterly based on the 3-month average market capitalisation of the Fund. After each quarter, the Management Fee shall be calculated on the first Banking Day of the following quarter (the "Fee Calculation Date"). Quarters shall mean 3-month periods that start on 1 January, 1 April, 1 July, and 1 October;
- (b) Average market capitalisation shall mean the average closing prices of all days in the previous 3 month period multiplied with the respective daily number of the Units outstanding on the marketplace(s) where Units are admitted to trading (the "Market Capitalisation");
- (c) The Management Fee shall be calculated based on the following rates and in the following tranches:
 - (i) 1.50% of the Market Capitalisation below EUR 50 million;
 - (ii) 1.25% of the part of the Market Capitalisation that is equal to or exceeds EUR 50 million and is below EUR 100 million;
 - (iii) 1.00% of the part of the Market Capitalisation that is equal to or exceeds EUR 100 million and is below EUR 200 million;
 - (iv) 0.75% of the part of the Market Capitalisation that is equal to or exceeds EUR 200 and is below EUR 300 million;
 - (v) 0.50% of the part of the Market Capitalisation that is equal to or exceeds EUR 300 million.
- (d) The Management Fee shall be calculated after each quarter as follows:
 - (i) the Market Capitalisation as calculated on the Fee Calculation Date, split into the tranches and each tranche of the Market Capitalisation (MCap_t) multiplied by

- (ii) respective fee rate (F_n) applied to the respective tranche, then the aggregate of the fees from each tranches multiplied by
- (iii) the quotinent of the actual number of days in the respective quarter (Actual_q) divided by 365 days per calendar year, as also indicated in the formula below

 $((MCap_1 x F_1)+...+(MCap_5 x F_5)) x (Actual_q / 365)$

- (e) In case the Market Capitalisation is lower than 90% of the NAV of the Fund, the amount equal to 90% of the NAV of the Fund shall be used for the Management Fee calculation instead of the Market Capitalisation. In this case, the NAV of the Fund means the average quarterly NAV of the Fund and such Management Fee adjustments shall be calculated and paid annually after the annual report of the Fund for the respective period(s) has been audited.
- (f) For periods during which the Units are not traded on any marketplace, the Management Fee shall be calculated and paid quarterly based on the average NAVs over preceeding 3 months. Management Fee adjustments, if any, shall be made annually after the annual report of the Fund for the respective period(s) has been audited.
- 15.1.3. The Management Company shall be responsible for the calculation of the Management Fee.
- 15.1.4. The Management Fee calculated and accrued in accordance with section 15.1.2 above shall be paid to the Management Company quarterly within 5 Banking Days after the issue of the invoice by the Management Company.
- 15.1.5. The Management Fee shall be calculated and paid in Euros unless calculation or payment must be made in another currency under applicable mandatory law.

15.2. **Performance fee**

- 15.2.1. For each year, if the annual adjusted funds from operations of the Fund divided by the average paid in capital during the year (calculated on a monthly basis) exceeds 8% per annum, the Management Company is entitled to a performance fee in the amount of 20% of the amount exceeding 8% (the "Performance Fee"). The adjusted funds from operations shall mean the net operating income of properties less fund administration expenses, less external interest expenses and less all capital expenditures including tenant fit-out expenses invested into existing properties by the Fund. New investments and acquisitions and follow-on investments into properties are not considered to be capital expenditures.
- 15.2.2. The Performance Fee is calculated annually by the Management Company and is accrued to the Performance Fee reserve. Once the Performance Fee reserve becomes positive, the Performance Fee can be paid to the Management Company.
- 15.2.3. The Performance Fee for a year can be both positive and negative. However, the Performance Fee for the year shall not exceed 0.4% of the Fund's average NAV per year (upper Performance Fee limit). Negative Performance Fee shall not be less than -0.4% of the Fund's average NAV per year (lower Performance Fee limit).

- 15.2.4. A Performance Fee for the first year of the Fund (i.e. 2016) shall not be calculated.
- 15.2.5. The Performance Fee first becomes payable in the fifth year of the Fund (i.e. 2020) for the period of 2017, 2018, and 2019. After that, the Performance Fee shall be payable annually, depending on the accrued Performance Fee reserve over the period starting from the second year of the Fund (i.e. 2017).
- 15.2.6. The Performance Fee shall be paid to the Management Company within 8 calendar days after the issue of the invoice by the Management Company.
- 15.2.7. If the Performance Fee reserve becomes negative, the Management Company is not obliged to return any paid Performance Fee. However, the next Performance Fee becomes payable only after the Performance Fee reserve becomes positive.
- 15.2.8. The value added tax (if applicable) shall be added to the Performance Fee and paid on account of the Fund.

15.3. Depositary Fee

- 15.3.1. The Depositary shall be paid a depositary fee for the provision of depositary services (the "Depositary Fee"). The annual Depositary Fee is 0.03% of the GAV, but the Depositary Fee shall not be less than EUR 10,000.00 per annum. The value added tax specified by law shall be added to the Depositary Fee. The Depositary Fee plus value added tax shall be paid on account of the Fund. An Investor can access the effective rate of the Depositary Fee at the registered address of the Management Company.
- 15.3.2. In addition to the Depositary Fee, the Depositary shall be paid or reimbursed for fees and out-of-pocket expenses related to the transactions made on account of the Fund.
- 15.3.3. The Depositary Fee shall be calculated monthly from the GAV and paid to the Depositary on the basis of an invoice submitted by the Depositary.

15.4. Other Expenses

- 15.4.1. The following other expenses are payable on account of the Fund for the functioning of the Fund:
- (a) fees for property management services;
- (b) fees and costs related to the administration and maintenance of real estate properties belonging, directly or indirectly, to the Fund;
- (c) costs (including interest costs) relating to borrowing by the Fund or SPV;
- (d) costs for the valuation of real estate belonging, directly or indirectly, to the Fund (when related to the regular valuation pursuant to section 7);
- (e) costs and expenses related to set-up, restructuring, and liquidation of the Fund, including fees of external consultants;
- (f) the Registrar's fees for registering Units and for other services provided by the Registrar to the Investors (when not payable directly by the Investors);
- (g) remuneration payable to Supervisory Board members;
- (h) costs related to convening and holding General Meetings;
- (i) costs related to convening and holding Supervisory Board meetings;

- (j) costs for translating regular Investor notifications and reports that are required under legislation or the Rules;
- (k) costs for the Fund's and SPVs' tax planning/tax structuring and tax advice, unless related to a direct or indirect acquisition of real estate by the Fund;
- (1) fees for the auditing of the annual reports of the Fund and SPVs;
- (m) costs of accounting and preparing the quarterly, semi-annual, and annual reports of the Fund and SPVs, including tax statements and tax returns;
- (n) tenant brokerage fees related to real estate belonging, directly or indirectly, to the Fund;
- (o) insurance costs and property taxes related to real estate belonging, directly or indirectly, to the Fund;
- (p) fees for marketing services related to the Fund and real estate belonging, directly or indirectly, to the Fund, including expenses in relation to the marketing and distribution of the Fund;
- (q) costs and fees related to the listing of the Fund pursuant to section 1.5;
- (r) all other operational and financial expenses attributable to investments of the Fund, including but not limited to capital expenditures;
- (s) damages reimbursable in connection with the real estate investments of the Fund and with the management of such property;
- (t) other charges concerning the Fund and the SPVs associated with the sourcing, acquisition, managing, valuation (including by independent property appraisers), structuring, holding, and disposal of the investments, including costs and expenses related to the formation, maintenance, disposal and/or liquidation of SPVs, and costs and expenses related to contemplated but unconsummated investments (including in SPVs);
- (u) bank fees, commissions, fees associated with depositing or pledging securities, securities account management fees, state duties, advisory services, legal fees, adjudication fees, fees for address services, representation and publicity expenses, delivery of documents, translation, administration and management fees paid to persons not associated with the Management Company, provided that such costs are related to the activities of the Fund or SPVs;
- (v) salaries (to the extent employment is legally required) related to chief executive officers/directors of any SPV, as long as such salaries are set at the minimum required level;
- (w) the costs of reasonable directors' and officers' liability insurance on behalf of the members of the Supervisory Board and the members of the board of directors of the Fund's SPVs;
- (x) the costs incurred in connection with any litigation, arbitration, or other proceedings in relation to the Fund's assets, including any such proceedings in relation to assets held by SPVs;
- (y) all expenses related to entering and exiting investments (i.e. expenses related to the acquisition and disposal of real estate as well as shares of SPVs and other assets of the Fund as well as broken deal expenses), including, without limitation, state duties, notary fees, fees for real estate valuations by certified appraisers (when related to

entering and exiting investments), fees for legal, tax, and other due diligence investigations directly related to the acquisition of real estate;

- (z) taxes to be added to costs provided in subsections 15.4.1(a) 15.4.1(y) above.
- 15.4.2. For the purpose of clarity, the Fund covers also investment costs related to preserving the value of its real estate properties (including, without limitation, costs related to improvements and repair). Among others, such investment costs include construction costs, development costs and fees, brokerage fees, architects' fees, fees related to detail planning and other consultants' costs. Investment costs are not considered to be expenses, but rather as investments of the Fund.
- 15.5. For the purpose of clarification, fees and expenses that according to this section 15 are paid out of the Fund may also be directly paid out of the SPVs relative to which such fees or expenses have been incurred to the extent that is allowed under applicable legislation.
- 15.6. The fees (i.e. Management Fee, Performance Fee, and Depositary Fee) and other expenses paid out of the Fund (including out of SPVs) shall not exceed 30% of the NAV of the Fund per calendar year.

16. PUBLISHING INFORMATION

- 16.1. The Management Company shall make available at the registered address of the Management Company and on the Website at least the following information and documents:
 - 16.1.1. the Rules;
 - 16.1.2. the three most recent annual reports of the Fund;
 - 16.1.3. details of the Management Company, the Fund Manager, the Depositary, the Registrar, the auditor of the Fund, and any other third party to whom the fund management or safekeeping functions have been delegated;
 - 16.1.4. the most recent prospectus of the public offer of Units;
 - 16.1.5. the NAV of the Fund and of a Unit;
 - 16.1.6. internal rules and procedures of the Management Company for the determination of the NAV;
 - 16.1.7. the rules for the valuation of real estate;
 - 16.1.8. the rules for handling conflicts of interest;
 - 16.1.9. a description of the Fund's liquidity risk management;
 - 16.1.10. information on the size of the holding by the Management Company in the Fund;
 - 16.1.11. marketplaces where Units are admitted to trading, and the latest closing price of a Unit on each marketplace;
 - 16.1.12. the most recent semi-annual report of the Fund if this was approved after the most recent annual report;
 - 16.1.13. the three most recent annual reports of the Management Company;
 - 16.1.14. other information required under the laws, regulations, or guidelines by any competent authority.

- 16.2. The Management Company shall publish information about the circumstances and events that materially affect the operation or financial status of the Fund, the assets of the Fund or the Management Company, or the formation of the NAV, or which are otherwise likely to have a significant effect on the Unit price via the Stock Exchange Release. Any such information shall be published immediately after the circumstances have come into existence or are expected to come into existence or the event has occurred or is expected to occur.
- 16.3. The annual report of the Fund and the annual report of the Management Company shall be made available within 4 months after the end of the financial year of the Fund or the Management Company, respectively, and the semi-annual and quarterly financial reports of the Fund shall be made available within 2 months from the end of the corresponding period on the Website and via the Stock Exchange Release.

17. LIQUIDATION OF THE FUND

- 17.1. If Investors at the General Meeting decide to liquidate the Fund, the Management Company shall act as the liquidator.
- 17.2. To liquidate the Fund, the Management Company shall obtain the relevant approval from the FSA.
- 17.3. Upon obtaining approval for the liquidation of the Fund from the FSA, the Management Company shall without delay publish a notice regarding the liquidation of the Fund in at least one daily national (Estonian) newspaper, on the Website, and via the Stock Exchange Release, specifying in the notice the information required by law. From the day following the publication of the liquidation notice, no Units shall be issued or redeemed, trading in the Units shall be halted, and distributions to the Investors shall be suspended. Liquidation must be completed within a period of six months starting from the publication of the liquidation notice. The liquidation period may be extended with approval by the FSA if requested by the Management Company; however, as a result of the extension, the period of liquidation may not exceed 18 months.
- 17.4. Upon liquidation of the Fund, the Management Company shall transfer the assets of the Fund, collect the debts of the Fund, and satisfy the claims of the creditors of the Fund. Up to 2% of the NAV of the Fund, as of the day of adopting the liquidation decision, may be used to cover the expenses of liquidation of the Fund on account of the Fund. If the actual liquidation expenses exceed this amount, the Management Company or a third party operating as a liquidator shall be liable for the expenses exceeding that amount.
- 17.5. The Management Company shall distribute the assets remaining upon liquidation among the Investors in proportion to the number of Units owned by each Investor. Assets will be divided among Investors in cash unless otherwise authorised by the FSA.
- 17.6. The FSA may decide to liquidate of the Fund if within two months of the termination of the Management Company's right to manage the Fund (subject to provisions of the IFA), the General Meeting has not amended the Rules to appoint a new management company or decided to liquidate of the Fund. If the FSA decides to liquidate the Fund, the FSA shall appoint the liquidator and the limit on liquidation expenses set forth in section 17.4 shall not apply.

18. AMENDMENT OF THE RULES

- 18.1. The Rules may be amended by a resolution at the General Meeting.
- 18.2. After the amended Rules have been registered with the FSA, the Management Company shall publish the amended text of the Rules on the Website, and publish respective notice in at least one of the daily national (Estonian) newspapers and via the Stock Exchange Release, and shall immediately thereafter inform the FSA of the date of publication of the amendments.
- 18.3. Amendments enter into force one month after the publication of the notice under section 18.2 above in at least one of the daily national (Estonian) newspapers, unless the notice prescribes a later date for entry into force. The amendments to the Rules may enter into force earlier than the one month period if so decided at the General Meeting and allowed by the law.

APPENDIX B

Condensed Valuation Reports

In the following pages there are provided the latest condensed valuation reports for the properties owned by the Issuer. All the appraisals have a valuation date of 31 December 2017. Values estimated by the independent appraisers and values recognized on the Issuer's balance sheet as of 31 December 2017 are identical.

For 8 out of 10 properties at the Issuer's portfolio valuations were prepared by licensed independent appraisers at Colliers International Advisors while a valuation of G4S Headquarters and Vainodes I were performed by licensed independent appraisers at Newsec. For more information regarding the appraisers see section 10.7 "Appraiser".

VALUATION REPORT NO. VD/342-3/17

1. PROPERTY VALUE ESTIMATION CERTIFICATE (EXECUTIVE SUMMARY)

Customer: BH Duetto UAB (registry code 304443754), on behalf of **Baltic Horizon Fund** (ISIN code EE3500110244) and fund's management company **Northern Horizon Capital AS** (registry code 11025345).

Subject Property: Real estate complex – Duetto I Business Centre, which consists of BH Duetto UAB owned 2 (two) non-residential premises (the full property list, related to the Subject Property, is provided in the table below), address Spaudos St. 8-1, Spaudos St. 8-R1, Vilnius, Lithuania, located in the Administrative building, marked 13B11/t (unique No. 4400-4114-5994), address Spaudos Str. 8, Vilnius, which stands on the 1.5080 ha area State-owned land plot* (unique No. 0101-0030-0019; cadastral No. 0101/0030:19), address Virsuliskiu Lane 26, Vilnius.

TABLE 1

Property List, Related to the Subject Property

Property name, mark, main use, address	Unique No.	Area, sqm	Ownership
Non-residential premises - Administrative premises. Note: Premises marked in the plan from 1-1 to 1-21, from 2-1 to 2-15, from 3-1 to 3-15, from 4-1 to 4-15, from 5-1 to 5-22, from 6-1 to 6-15, from 7-1 to 7-4, from 8- 1 to 8-4, from 9-1 to 9-4, from 10-1 to 10-4, from 11-1 to 11-3. Main use: Administrative. Premises located in the building: 4400-4114-5994, 13B11/t. Address: Spaudos Street 8-1, Vilnius.	4400-4451-3439:7048	Total: 8,621.51 sqm Main: 7,994.26 sqm	Freehold. Owner: BH Duetto UAB, e.c. 304443754
Non-residential premises – Cars parking premises. Note: premises marked in the plan R-1, from R-4 to R-6, from R-13 to R-21, from R-25 to R-31, from R-33 to R-35. Main use: Garages. Premises located in the building: 4400-4114-5994, 13B11/t. Address: Spaudos Street 8: R1, Vilnius.	4400-4451-3428:7047	Total: 5,263.75 sqm Main: 5,033.07 sqm	

Annus. • According to the excerpts from the Central Data Bank of the Real Estate Register, reg. No. 44/2102738, 44/2102737, 1/27719, extracted on 2017-12-21, the Subject Property (real estate complex, which concist of Administrative premises and Cars parking premises) is located in the Building - Administrative building, marked 13B11/t, unique No. 4400-4114-5994, address Spaudos Street 8, Vilnius, which stands on the 1.5080 ha area State-owned land plot, unique No. 0101-0030-0019, cadastral No. 0101/0030:19, address Virsuliskiu Lane 26, Vilnius, The Owner of the land plot is The Republic of Lithuania, e.c. 111105555. The State-owned land plot is leased out to UAB "YIT Kausta būstas", e.c. 123959143 (the Leaseholder, leased area 1.5080 ha, lease period since 2005-05-23 until 2097-08-27). The Owner of the Subject Property (BH Duetto UAB, e.c. 304443754) doesn't have any registered ownership or leasehold rights to the 1.5080 ha area State-owned land plot No. 0101-0030-0019The State-owned land plot's identification data summary is presented in the table below.

TABLE 2

State-Owned Land Plot's Identification Data Summary

Property name, main use, address	Unique (cadastral) No.	Area, sqm (ha)	Ownership, leaseholder
Land plot.** Main use: Other. Ways of use: Multi-apartment residential buildings and dormitories territories / Commercial use objects territories. Address: Virsuliskiu Lane 26, Vilnius.	0101-0030-0019 (0101/0030:19)	15,080 sqm (1.5080 ha)	Owner: The Republic of Lithuania, e.c. 111105555. Leaseholder: UAB "VIT Kausta būstas", e.c. 123959143. Leased area: 1.508 ha. Lease period: 2005-05-23 till 2097-08-27.
in the plan 10A6/b, 11A6/b, 12A6/b,	and with Administrative t	ouilding, marked i	ilt up with 3 Multi-apartment residential buildings, marke n the plan 13B11/t, where the Subject Property is locate only under construction (BC Duetto II construction worl

(BC Duetto I). Also, on the land plot one more Administrative building is currently under construction (BC Duetto II construction works are in process). According to the Customer's provided copy of the Land plot's dividing plan M 1:1000 (not registered in RE Register, copy of the plan is presented in the annexes), the land plot is divided into 5 parts, marked A, B, C, D, E, Part A (2325 sqm), Part B (2085 sqm), Part C (2047 sqm) are built up with 3 Multi-apartment residential buildings, marked 10A6/b, 11A6/b, 12A6/b. Part D (4126 sqm) is built up with Administrative building 13B11/t, where the Subject Property is located (BC Duetto II). The Administrative building under construction (BC Duetto II) is being developed on the land plot's part E (4497 sqm).

VALUATION REPORT NO. VD/342-3/17

Case and Purpose of Valuation: Pursuant to the Valuation Services Provision Agreement No. VD/342-3/17 from December 4, 2017, the scope of this valuation has been agreed with the Customer as following: to estimate the <u>Market Value</u> of the Subject Property – **Duetto I Business Centre** (real estate complex, the full property list, related to the Subject Property, is provided in the table above), address **Spaudos St. 8-1, Spaudos St. 8-R1, Vilnius, Lithuania**, as per Customer's request (non-compulsory valuation), <u>for financial reporting purpose</u>.

Date of Property Inspection: December 22, 2017.Valuation Date: December 22, 2017².Valuation Report Issue Date: January 29, 2018.

Method of Valuation: The Market Value of the Subject Property estimate is prepared using the Income Approach, which is applied through the Discounted Cash Flow (DCF) method.

Special Assumption: the Market Value of the Subject Property estimated under the special assumption, that the Seller of the Subject Property (UAB "YIT Kausta būstas") has granted a 2-year guarantee (24 months term, starting from the acquisition date, i.e. 2017-03-22) of full-occupancy effective net operating income in the aggregate amount of **1,055,000 Eur** per annum, i.e. **87,916.67 Eur** per month, considering the statements of the **NOI Coverage Agreement** (2017-03-22) Agreement on coverage of net rental income), signed between the Seller (UAB "YIT Kausta būstas") and the Buyer (BH Duetto UAB) of the Subject Property, and secured by the **YIT Guarantee** (first demand guarantee, issued by YIT Corporation (YIT Oyj)).

Market Value of the Subject Property: as of the valuation date (December 22, 2017), the total estimated Market Value of the Subject Property is:

16,210,000 EUR (sixteen million two hundred ten thousand euro)

The Market Value is free of VAT (21%).

The estimated Market Value is the total Market Value of the Subject Property - whole real estate complex as an indivisible entirety. The Market Value includes the values of the real estate objects or their parts, related to the Subject Property.

The conditions, assumptions and limiting factors listed in further sections of this report are an integral part of the valuation report. The presented results, opinions and conclusions should be considered only in context of this report as a whole.

Additional information, including documents and information provided to the valuer that is not included in this report, as well as further explanations to calculations and conclusions are available

upon request.

² Valuers note, that if at the date of December 31, 2017 compared to the date of property inspection (December 22, 2017) there have not been any significant changes in the Subject Property's condition, legal status, planning solutions, lease contracts (income) and overall economic situation, that might influence the market value, the estimated Market Value is valid also as of December 31, 2017.

Condensed valuation report of Duetto I for the valuation date of 31 December 2017 (page 3 of 3)

VALUATION REPORT NO. VD/342-3/17 This conclusion has been prepared not in the case of contestation between the Customer and property or business valuation company or other persons over property value estimation. REPUB UBLIKA Stor oking AB collies International Advisors Director UAB Colliers International Advisors Valuation Department Director Centified Litbuanian Real Property Valuer's Assistant Certified Lithuanian Real Property Valuer NOS. INTERNRamune Askiniene Aleksej Kalev ADVISORS oint-stock comp (Signature) VILNIUS (Signature) Qualification Certificate of Real Property Valuer No. A 000356, dated June 2, 2006. Member of Lithuanian Association of Property Qualification Certificate of Real Property Valuer's Assistant No. A 001487, dated May 22, 2007. Company's certificate No. 000081 of the recording to the Valuers List of persons and entities, entitled to engage in external valuations of property or business, dated August 1, 2012.

COLLIERS LITHUANIA | P. 7

Condensed valuation report of Vainodes I for the valuation date of 31 December 2017 (page 1 of 1)





Valuation

Subject to the foregoing, and based on values current as at **31st December, 2017** (date of valuation), we are of the opinion that the **Market Value** of the property, as set out in Report, is the total sum of

EUR 21,870,000.00

In letters: EUR twenty one million eight hundred and seventy thousand 00/100

Distribution of Market Value:

- Existing Office building. Market Value EUR 18,600,000.
- Land plot area for extension. Market Value EUR 3,270,000.

Valuation is exclusive of any Value Added Tax.

The contents of this Valuation Report are intended to be confidential to the addressees and for the specific purpose stated. Consequently, and in accordance with current practice, no responsibility is accepted to any other party in respect of the whole or any part of its contents. Before the Valuation Report or any part of its contents are reproduced or referred to in any document, circular or statement or disclosed orally to a third party, our written approval as to the form and content of such publication or disclosure must first be obtained. For avoidance of doubt, such approval is required whether or not this firm is referred to by name and whether or not our Valuation Report is combined with others.

Signature(s)

Date of Report: 4th January, 20

Andris Pūtelis Valuer, Report Compiler SIA " NEWSEC VALUATIONS LV"

Linas Daukus, MRICS

Valuer, Report Inspector / Head of Valuations, Baltics SIA , NEW\$EC VALUATIONS LV

Authorized person SIA " NEWSEC VALUATIONS LV"

Page 11 of 50

Newsec | Lithuania, Latvia, Estonia, Finland, Sweden, Norway

Condensed valuation report of G4S Headquarters for the valuation date of 31 December 2017 (page 1 of 1)





Valuation

Subject to the foregoing, and based on values current as at **31st December, 2017**, we are of the opinion that the **Market Value** of the freehold interest in the property, as set out in Report, is the total sum of

EUR 16,130,000.00

In letters: EUR sixteen million one hundred thirty thousand 00/100

Subject to the foregoing, and based on values current as at **31st December, 2017**, we are of the opinion that the **Market Value** of the additional building rights (possible expansion) **under the special assumption** that adequate amount of parking spaces are available and provided to tenants in the close proximity to the property free of charge, as set out in Report, is the total sum of

EUR 440,000

In letters: EUR four hundred fourty thousand 00/100

Special Assumptions applied:

170 parking places will be available in neighboring land plot (Paldiski rd. 80a, Tallinn, Estonia). Land plot to be used free of charge, parking lot construction expenses to be covered by BH P80 OU.

The contents of this Valuation Report are intended to be confidential to the addressees and for the specific purpose stated. Consequently, and in accordance with current practice, no responsibility is accepted to any other party in respect of the whole or any part of its contents. Before the Valuation Report or any part of its contents are reproduced or referred to in any document, circular or statement or disclosed orally to a third party, our written approval as to the form and content of such publication or disclosure must first be obtained. For avoidance of doubt, such approval is required whether or not this firm is referred to by name and whether or not our Valuation Report is combined with others.

Signature(s)

Date of Report: 5th January, 2018

Rain Pints

Report compiler / Valuer (Certificate no 127179) OÜ "NEWSEC VALUATIONS EE"

Linas Daukus, MRICS

Valuer, Report/Inspector / Head of Valuations, Baltics OÜ "NEWSEC VALUATIONS EE

Authorized person OÜ "NEWSEC VALUATIONS EE"

Page 12 of 56

Newsec | Lithuania, Latvia, Estonia, Finland, Sweden, Norway

VALUATION REPORT NO.2095/VD/17(2): MUKUSAKAS IELA 101, RIGA, LATVIA

EXECUTIVE SUMMARY

Client	"Kontor" SIA		(reg. No. 4000377	1618)	
Valuer	Colliers International Advisors, SIA (reg. No. 40103255403)				
Agreement with client	No. 2095/VD/17(2)	signed on	September 06, 20	17	
Owner of Subject Property	"Kontor" SIA		(reg. No. 4000377	1618)	
Subject Property	Real property				
General description	Subject Property consists of the office building, two freehold adjacent land plots and one leasehold land plot used for parking in front of the building. Office building was built in 2007 and currently is in good technical condition. Office building has strong tenant mix consisting mostly of international companies. Contracted rents are reaching the highest level of market rental range for B1 class offices.				
Property units (freehold)	2				
Property brand name	Upmalas Biroji				
Address	Property cadastral number	Land Book fi	ile No.	Ideal parts	
Mukusalas Street 101, Riga	0100-052-0041		1805	1/1	
Bauskas Street w/o, Riga	0100-052-2125		100000496108	1/1	
Detailed property structure	Land tenure. Full description	on see Sectio	n 4 of this Report		
Mukusalas Street 101, Riga	freehold	0100-052-0	192		
Bauskas Street w/o, Riga	freehold 0100-052-0193				
Mukusalas Street w/o	leasehold	0100-052-0	038		
Type of use	Current use		Alternative use		
	Office		-		
Property key parameters	Land area (freehold), sqm	Interior area	(buildings), sqm	NLA (buildings), sqm	
	7 756		15 309.8	10 446	
Purpose of the valuation	financial reporting, secure	d lending, Lur	ninor Bank AS		
Intended users of report	Client and related entities				
Applied valuation standard	IVS 2017				
Special assumptions, instructions or departures	 - it is assumed that the rights and obligations arising from the land leasehold agreement regarding adjacent land plot concluded with the current owner of the building property in case of a hypothetical sale would be transferable with the building property; 				
Inspection date	December 07, 2017				
Value date	December 31, 2017				
Date report issued	December 31, 2017				
Results found					
Market Value	EUR 24 269 000	(twenty-four	million two hundre	d sixty-nine thousand <i>euro</i>)	
VAT	Stated values do NOT inclu	,		,	
Notes to results				y with strong tenant mix, the	
	liquidity can be rated as good. Selling period of comparable objects is currently estimated no more than 12 months.				
	The accuracy of the Marke		ate can be consider	ed average (±10%).	
Purp	ose (task) of Valuation: the	purpose of the	e valuation is to esti	mate the Market Value of the	

Purpose (task) of Valuation: the purpose of the valuation is to estimate the Market Value of the Subject Property for financial reporting and secured lending purposes. Valuation for financial reporting purposes should be done under International Financial Reporting Standards (IFRS) in accordance to IAS 40 Fair Value disclosure requirement. According to IVS Fair Value under IFRS is consistent with the concept of Market Value defined in IVS.

P. 3 | COLLIERS LATVIA

VALUATION REPORT NO.2095/VD/17(2): MUKUSAKAS IELA 101, RIGA, LATVIA

Method of Valuation: The Market Value estimate is estimated using the Income Approach, which is applied through the Discounted Cash Flow method.

The conditions, assumptions and limiting factors listed in further sections of this report are an integral part of the valuation report. The presented results, opinions and conclusions should be considered only in context of this report as a whole.

Additional information, including documents and information provided to the Valuer that is not included in this report, as well as further explanations to calculations and conclusions are available upon request.

Compiled:

Approved:

Jānis Kalniņš Senior Appraisal Consultant | Valuation Department Latvian certified real property valuer (cert. No.133) Deniss Kairāns Chairman of the Board

Jānis Ozols MRICS

Acting Director I Valuation Department Latvian certified real property valuer (cert. No. 98)

Kalniņš 29186656 / janis.kalnins@colliers.com

THIS DOCUMENT IS DIGITALLY SIGNED WITH SECURE DIGITAL SIGNATURE

For more on digital signature in Latvia visit: https://www.eparaksts.lv/

P. 4 | COLLIERS LATVIA

Condensed valuation report of Sky SC for the valuation date of 31 December 2017 (page 1 of 2)

VALUATION REPORT NO. 2095/VD/17 (1): BIĶERNIEKU IELA 120B, RIGA, LATVIA

EXECUTIVE SUMMARY

Client	BOF Sky, SIA		(reg. No. 401035385	571)
Valuer	Colliers International Advisors, SIA (reg. No. 40103255403)			
Agreement with client	No. 2095/VD/17	signed on	September 06, 2017	
Owner of Subject Property	BOF Sky, SIA		(reg. No. 401035385	571)
Subject Property	Real property			
General description	neighborhood shopping cer anchor tenant – food retail		Riga's residential mic	ro-districts (Mežciems);
Property units	3			
Property brand name	SKY			
Address	Property cadastral number	Land Book fi	ile No.	ldeal parts
Biķernieku iela 120B	0100-622-0133		30600	1/1
Vecā Biķernieku iela 1	0100-122-2047		25714	1/1
Hipokrāta iela 28	0100-122-2068		27543	1/1
Detailed property structure	see Section 4 of this Repor	-t		
Land tenure	freehold	0100-122-20	047	
	freehold	0100-122-20	068	
Type of use	Current use		Alternative use	
	Retail		2	
Property key parameters	Land area, sqm	Interior area	(buildings), sqm	NLA (buildings), sqm
	15 206		3 814.7	3 255.24
Purpose of the valuation	financial reporting and sec	ured lending		
Intended users of report	Client and related entities,	credit institu	tions	
Applied valuation standard	IVS 2017			
Special assumptions, instructions or	- estimations are based on	the rent roll	(contractual and actua	al rent rates, agreement
departures	expiry terms, indexation te	rms, additiona	al payments and reimb	oursable expenses) and
	property costs breakdown	as provided b	by the Client	
	The assignment has been of	carrie <mark>d out in</mark>	accordance with gene	eral definitions of Valuation
	Standards (IVS 2017). We	cannot take a	any responsibility for a	any losses, damages, costs
	and expenses incurred as a	a result of ina	ppropriate use of this	document
Inspection date	December 13, 2017			
Value date	December 31, 2017			
Date report issued	December 31, 2017			
Results found				
Market Value	EUR 5 448 000	(five million	four hundred forty eig	ght thousand euro)
VAT	Stated values do NOT inclu	ide value add	ed tax (VAT)	

Purpose (task) of Valuation: the purpose of the valuation is to estimate the Market Value of the Subject Property for financial reporting secured lending purposes. Valuation for financial reporting purposes should be done under International Financial Reporting Standards (IFRS) in accordance to IAS 40 Fair Value disclosure requirement. According to IVS Fair Value under IFRS is consistent with the concept of Market Value defined in IVS.

P. 3 | COLLIERS LATVIA

VALUATION REPORT NO. 2095/VD/17 (1): BIĶERNIEKU IELA 120B, RIGA, LATVIA

Method of Valuation: The Market Value estimate is estimated using the Income Approach, which is applied through the Discounted Cash Flow method.

The conditions, assumptions and limiting factors listed in further sections of this report are an integral part of the valuation report. The presented results, opinions and conclusions should be considered only in context of this report as a whole.

Additional information, including documents and information provided to the Valuer that is not included in this report, as well as further explanations to calculations and conclusions are available upon request.

Compiled:

Approved:

Jānis Kalniņš Senior Appraisal Consultant | Valuation Department Latvian certified real property valuer (cert. No.133) Deniss Kairāns Chairman of the Board

Janis Ozols MRICS Acting Director I Valuation Department Latvian certified real property valuer (cert, No. 98)

Kalniņš 29186656 / janis.kalnins@colliers.com

THIS DOCUMENT IS DIGITALLY SIGNED WITH SECURE DIGITAL SIGNATURE

For more on digital signature in Latvia visit: https://www.eparaksts.lv/

P. 4 | COLLIERS LATVIA

VALUATION REPORT NO. VD/342-1/17

1. PROPERTY VALUE ESTIMATION CERTIFICATE (EXECUTIVE SUMMARY)

Customer: BH Europa UAB (registry code 300059140), on behalf of **Baltic Horizon Fund** (ISIN code EE3500110244) and fund's management company **Northern Horizon Capital AS** (registry code 11025345).

Subject Property: real estate complex – Europa Shopping Centre (the full property list, related to the Subject Property, is provided in the table below), address Konstitucijos Ave. 7A-1, 7B, Europos Sq. 1, Vilnius, Lithuania.

TABLE 1

Property List, Related to the Subject Property

Property name, main use, address	Unique (cadastral) No.	Area, m ²	Ownership			
	Land plots					
Land plot (8235/10006 part of land plot).* Main use: Other. Address: Konstitucijos Ave. 7B, Vilnius.	0101-0032-0383 (0101/0032:383)	8,235* (8235/10006 part of 1.0006 ha)	Freehold. Owner: BH Europa UAB, e.c. 300059140. (8235/10006 part of 1.0006 ha land plot).			
Land plot (853/12800 part of land plot).** Main use: Other. Address: Europos Sq. 1, Vilnius.	0101-0032-0380 (0101/0032:380)	853** (853/12800 part of 1.2800 ha)	Freehold. Owner: BH Europa UAB, e.c. 300059140. (853/12800 part of 1.2800 ha land plot).			
	Buildings, pre	emises				
Non-residential premises - Shopping centre premises, located in the Shopping centre building 23E3/g. Main use: Retail. Address: Konstitucijos Ave. 7A-1, Vilnius.	4400-0206-3136:3213	22,596.63	Freehold. Owner: BH Europa UAB, e.c. 300059140.			
Building - Parking, 24G6t (½ part of building).*** Main use: Garages. Address: Konstitucijos Ave. 7B, Vilnius.	4400-0058-0682	12,316.89*** (½ part of 24,633.78 m²)	Freehold. Owner: BH Europa UAB, e.c. 300059140. (½ part of 24,633.78 m² Parking building 24G6t).			

* - BH Europa UAB owns 8235/10006 part (8,235 m²) of 1.0006 ha total area land plot (unique No. 0101-0032-0383). The rest 1771/10006 part (1,771 m²) of this 1.0006 ha total area land plot is owned by Atvirojo tipo informuotiesiems investuotojams skirta investicinė akcinė kintamojo kapitalo bendrovė "Prime Location Property Fund", e.c. 304110365.

** - BH Europa UAB owns 853/12800 part (853 m²) of 1.2800 ha total area land plot (unique No. 0101-0032-0380). The other parts: 832/12800 part (832 m²) of this 1.2800 ha total area land plot is owned by Atvirojo tipo informuotiesiems investuotojams skirta investicinė akcinė kintamojo kapitalo bendrovė "Prime Location Property Fund", e.c. 304110365, and 11115/12800 part (11,115 m²) of this 1.2800 ha total area land plot is State-owned (owner: The Republic of Lithuania, e.c. 111105555).
According to 2016-10-13 State-owned land plot lease Agreement No. 4952N-382-(14.49.57.), additionally 0.2154 ha area part (2,154 m²) of State-owned 11115/12800 part of 1.2800 ha total area land plot to total area land plot is leased out to the Owner of the Subject Property - BH Europa UAB, e.c. 300059140 (the Leaseholder; leased area 0.2154 ha; lease period since 2016-10-13 until 2083-10-12).

*** - BH Europa UAB owns 1/2 part (12,316.89 m²) of 24,633.78 m² total area parking building 24G6t (unique No. 4400-0058-0682). The other 1/2 part (12,316.89 m²) of 24,633.78 m² total area parking building 24G6t is owned by Atvirojo tipo informuotiesiems investuotojams skirta investicinė akcinė kintamojo kapitalo bendrovė "Prime Location Property Fund", e.c. 304110365.

Case and Purpose of Valuation: Pursuant to the Valuation Services Provision Agreement No. VD/342-1/17 from December 4, 2017, the scope of this valuation has been agreed with the Customer as following: to estimate the <u>Market Value</u> of the Subject Property – Europa Shopping Centre (real estate complex, the full property list, related to the Subject Property, is provided in the table above), address Konstitucijos Ave. 7A-1, 7B, Europos Sq. 1, Vilnius, Lithuania, as per Customer's request (non-compulsory valuation), <u>for financial reporting purpose</u>.

Condensed valuation report of Europa SC for the valuation date of 31 December 2017 (page 2 of 2)

VALUATION REPORT NO. VD/342-1/17

Date of Property Inspection: December 28, 2017.Valuation Date: December 28, 2017².Valuation Report Issue Date: January 26, 2018.

Method of Valuation: The Market Value of the Subject Property estimate is prepared using the Income Approach, which is applied through the Discounted Cash Flow (DCF) method.

Market Value of the Subject Property: as of the valuation date (December 28, 2017), the total estimated Market Value of the Subject Property is:

39,600,000 EUR (thirty nine million six hundred thousand euro).

The Market Value is free of VAT (21%).

The estimated Market Value is the total Market Value of the Subject Property - whole real estate complex as an indivisible entirety. The Market Value includes the values of the real estate objects or their parts, related to the Subject Property.

The conditions, assumptions and limiting factors listed in further sections of this report are an integral part of the valuation report. The presented results, opinions and conclusions should be considered only in context of this report as a whole.

Additional information, including documents and information provided to the valuer that is not included in this report, as well as further explanations to calculations and conclusions are available upon request.

This conclusion has been prepared not in the case of contestation between the Customer and property or business valuation company or other persons over property value estimation.

UAB Colliers International Advisors Valuation Department Director Certified Lithuanian Real Property Valuer UAB Colliers International Advisors Director REPUS

Aleksej Kalev

1

(Signature)

LIKA stoil akcine beramane Aškiniene COLLIERS 05 INTERNATIONAL (Signature)

Qualification Certificate of Real Property Valuer's Assistant No. A 000356, dated June 2, 2006. Member of Lithuanian Association of Property/LILIUC company's certificate No. 000081 of the recording to the Valuers Valuers List of persons and entities, entitled to engage in external valuations of property or business, dated August 1, 2012.

ADVISORS

² Valuers note, that if at the date of December 31, 2017 compared to the date of property inspection (December 28, 2017) there have not been any significant changes in the Subject Property's condition, legal status, planning solutions, lease contracts (income) and overall economic situation, that might influence the market value, the estimated Market Value is valid also as of December 31, 2017.

COLLIERS LITHUANIA | P. 6

VALUATION REPORT NO. VD/342-2/17

1. PROPERTY VALUE ESTIMATION CERTIFICATE (EXECUTIVE SUMMARY)

Customer: BH Domus PRO UAB (registry code 225439110), on behalf of **Baltic Horizon Fund** (ISIN code EE3500110244) and fund's management company **Northern Horizon Capital AS** (registry code 11025345).

Subject Property: Real estate complex – Domus Pro Retail and Business Park (Domus Pro Shopping Centre and Domus Pro Business Centre) (the full property list, related to the Subject Property, is provided in the table below), address Bieliunu St. 1, Bieliunu St. 1-1, Bieliunu St. 1-2, Vilnius, Lithuania.

TABLE 1

Property List, Related to the Subject Property

Property name, mark, main use, address	Unique (cadastral) No.	Area, m² / Length, m	Ownership	
Lai	nd Plot			
Land plot. Main use: Other. Address: Vilnius, Bieliunu St. 1.	4400-1141-0054 (0101/0100:1967)	23,527 (2.3527 ha)	Freehold. Owner: BH Domus PRO UAB, e.c. 225439110.	
Buildings, Premise	s, Structures, Networks			
Non-residential premises – Shopping centre, located in the Shopping centre building 1E1/g. Main use: Retail. Address: Vilnius, Bieliunu St. 1-1.	4400-2904-7090:7111	7,846.09		
Non-residential premises – Gambling salon, located in the Shopping centre building 1E1/g. Main use: Other. Address: Vilnius, Bieliunu St. 1-2.	4400-2904-7070:7110	112.58		
Building – Administrative building, marked 586/g. Main use: Administrative. Address: Vilnius, Bieliunu St. 1.	4400-4552-0970	6,072.44		
Building – Shopping centre, marked 3E1/g. Main use: Retail. Address: Vininus, Bieliunu St. 1.	4400-4189-6064	1,472.37		
Building – Sport club with swimming pool, saunas and public catering premises, marked 4U2/2. Main use: Sports. Address: Vilnius, Bieliunu St. 1.	4400-4189-6080	2,390.12	Freehold.	
Other engineering structures – Yard lot (marked b1-b13). Main use: Other engineering structures (yard constructions). Address: Vinius, Bieliumu St. 1.	4400-2823-6428		Owner: BH Domus PRO UAB, e.c. 225439110.	
Water supply networks – Cold water supply network (marked V, V1-V3). Main use: Water supply networks. Address: Vilnius, Bieliunu St. 1.	4400-2823-6446	703.58 m		
Wastewater networks – Rain wastewater collector (marked KL: KL, KL1, KL2, KL4, KL5). Main use: Wastewater networks. Address: Vilnius, Bieliunu St. 1.	4400-2823-6539	280.39 m	-	
Wastewater networks – Utility wastewater collector (marked KF, KF1-KF3). Main use: Wastewater networks. Address: Vilnius, Bieliunu St. 1.	4400-2823-6528	439.84 m		
Wastewater networks – Rain wastewater collector (marked KL3), Main use: Wastewater networks. Address: Vinius, Bieliunu St. 1.	4400-2825-2786	414.10 m		

COLLIERS LITHUANIA | P. 6

VALUATION REPORT NO. VD/342-2/17

Case and Purpose of Valuation: Pursuant to the Valuation Services Provision Agreement No. VD/342-2/17 from December 4, 2017, the scope of this valuation has been agreed with the Customer as following: to estimate the <u>Market Value</u> of the Subject Property – **Domus Pro Retail and Business Park (Domus Pro Shopping Centre and Domus Pro Business Centre)** (real estate complex, the full property list, related to the Subject Property, is provided in the table above), address Bieliunu St. 1, Bieliunu St. 1-1, Bieliunu St. 1-2, Vilnius, Lithuania, as per Customer's request (non-compulsory valuation), for financial reporting purpose.

Note: According to the Customer's request to estimate the separate Market Values of the parts of **Domus Pro Retail and Business Park**, we <u>conditionally divided the Subject Property into 2</u> <u>separate objects</u>: **Domus Pro Shopping Centre (Object No. 1)** and **Domus Pro Business Centre (Object No. 2)**. The total Market Value of the Subject Property is calculated as the sum of separately estimated Market values of the Object No. 1 and Object No. 2.

Date of Property Inspection: December 27, 2017.Valuation Date: December 27, 2017².Valuation Report Issue Date: January 29, 2018.

Method of Valuation: The Market Value of the Subject Property estimate is prepared using the Income Approach, which is applied through the Discounted Cash Flow (DCF) method..

Market Value of the Subject Property: as of the valuation date (December 27, 2017), the total estimated Market Value of the Subject Property (Domus Pro Retail and Business Park) is:

24,430,000 EUR (twenty four million four hundred thirty thousand euro), which consists of:

- Market Value of the Domus Pro Shopping Centre (Object No. 1) - 17,280,000 EUR (seventeen million two hundred eighty thousand euro);

- Market Value of the Domus Pro Business Centre (Object No. 2) - 7,150,000 EUR (seven million one hundred fifty thousand euro).

The Market Value is free of VAT (21%).

The property lists and separately estimated Market values, related to the Object No. 1 and Object No. 2, are provided in the tables below.

² Valuers note, that if at the date of December 31, 2017 compared to the date of property inspection (December 27, 2017) there have not been any significant changes in the Subject Property's condition, legal status, planning solutions, lease contracts (income) and overall economic situation, that might influence the market value, the estimated Market Value is valid also as of December 31, 2017.

VALUATION REPORT NO. VD/342-2/17

TABLE 2

Market Value of the Domus Pro Shopping Centre (Object No. 1)

Property name, mark, main use, address	Unique (cadastral) No.	Area, m² / Length, m	Market Value (Object No. 1), EUR
Land Plot's par			
Land plot's part. * Main use: Other. Address: Vilnius, Bieliunu St. 1.	4400-1141-0054 (0101/0100:1967)	22,532 * (part of 23,527 m² land plot)	
Buildings, Premises, Structi	ures, Networks		
Non-residential premises – Shopping centre, located in the Shopping centre building 1E1/g. Main use: Retail. Address: Vilnius, Bieliunu St. 1-1.	4400-2904-7090:7111	7,846.09	
Non-residential premises – Gambling salon, located in the Shopping centre building 1E1/g. Main use: Other. Address: Vilnius, Bieliunu St. 1-2.	4400-2904-7070:7110	112.58	
Building – Shopping centre, marked 3E1/g. Main use: Retail. Address: Vilnius, Bieliunu St. 1.	4400-4189-6064	1,472.37	
Building – Sport club with swimming pool, saunas and public catering premises, marked 4U2/ž. Main use: Sports. Address: Vilnius, Bieliunu St. 1.	4400-4189-6080	2,390.12	17.280.000
Other engineering structures – Yard lot (marked b1-b13). Main use: Other engineering structures (yard constructions). Address: Vilnius, Bieliunu St. 1.	4400-2823-6428		17,280,000
Water supply networks – Cold water supply network (marked V, V1-V3). Main use: Water supply networks. Address: Vilnius, Bieliunu St. 1.	4400-2823-6446	703.58 m	
Wastewater networks – Rain wastewater collector (marked KL: KL, KL1, KL2, KL4, KL5). Main use: Wastewater networks. Address: Vilnius, Bieliunu St. 1.	4400-2823-6539	280.39 m	
Wastewater networks – Utility wastewater collector (marked KF, KF1-KF3). Main use: Wastewater networks. Address: Vilnius, Bieliunu St. 1.	4400-2823-6528	439.84 m	
Wastewater networks – Rain wastewater collector (marked KL3), Main use: Wastewater networks. Address: Vilnius, Bieliunu St. 1.	4400-2825-2786	414.10 m	

* - the size of the Land Plot's part is specified by the Customer of valuation and the Owner of the Subject Property. At the time of valuation this part of the land plot (the major part of the land plot) is occupied by Domus Pro Shopping Centre buildings and structures. The remaining part of the land plot is occupied by Domus Pro Business Centre Administrative building 5B6/g.

TABLE 3

Market Value of the Domus Pro Business Centre (Object No. 2)

Property name, mark, main use, address	Unique (cadastral) No.	Area, m² / Length, m	Market Value (Object No. 2), EUR
Land Plot's Part	Land Plot's Part **		
Land Plot's part **, Main use: Other. Address: Vilnius, Bieliunu St. 1.	4400-1141-0054 (0101/0100:1967)	995 ** (part of 23,527 m² land plot)	7.150.000
Buildings, Premises, Structures, Networks			7,150,000
Building – Administrative building, marked 5B6/g. Main use: Administrative. Address: Vilnius, Bieliunu St. 1.	4400-4552-0970	6,072.44	

** - the size of the Land Plot's part is specified by the Customer of valuation and the Owner of the Subject Property. At the time of valuation this part of the land plot is occupied by Domus Pro Business Centre Administrative building 5B6/g. The remaining part of the land plot is occupied by Domus Pro Shopping Centre buildings and structures.

The conditions, assumptions and limiting factors listed in further sections of this report are an integral part of the valuation report. The presented results, opinions and conclusions should be considered only in context of this report as a whole.

Condensed valuation report of Domus Pro for the valuation date of 31 December 2017 (page 4 of 4)

VALUATION REPORT NO. VD/342-2/17 Additional information, including documents and information provided to the valuer that is not included in this report, as well as further explanations to calculations and conclusions are available upon request. This conclusion has been prepared not in the case of contestation between the Customer and property or business valuation company or other persons over property value estimation. UAB Colliers International Advisors UAB Colliers International Advisors Valuation Department Director Director Certified Lithuanian Real Property Valuer Certified Lithuanian Real Property Valuer's Assistant REPUBLRamuné Aškinienė Aleksej Kalev bendrove 1 5 OLLIER TIOTAL (Stonature) (Signature) No. 4001487, dated May 22, 2007. Joint : Company's certificate No. 000081 of the recording to the List of persons and entities, entitled to engage in external Qualification Certificate of Real Property Valuer: No. A 000356, dated June 2, 2006. No. A 000356, dated June 2, 2006. Member of Lithuanian Association of Property Valuers valuations of property or business, dated August 1, 2012.

COLLIERS LITHUANIA | P. 9

EXECUTIVE SUMMARY

Client	BH CC Plaza OÜ		(reg. No. 1	2399823)	
Valuer	Colliers International Advisors OÜ (reg. No. 11330404)				
	Within the framework of this assignment, Colliers International Advisors has a			dvisors has acted	
	for the Client as an external Va	aluer.			
Agreement with client	Written order by email	approved	September	9, 2016	
Owner of Subject Property	BH CC Plaza OÜ		(reg. No. 12	399823)	
Subject Property	Real property interests				
General description	Cinema building with supporting	ig commercial premise	es.		
Property units	1				
Property brand name	Coca Cola Plaza				
Address	Property cadastral number	Land Book Real Pro	perty No.	Legal share	
Hobujaama Str. 5, Tallinn	78401:114:0880	1131501		1/1	
Detailed property structure	See "Description of the Object	" Section of the valuat	ion report		
Land tenure	Freehold				
Type of use	Current use		Alternative	Alternative use	
	Entertainment / leisure / retai		-		
Property key parameters	Physical share of Land,	Net building area,		Net leasable	
	m²	<i>m</i> ²		area, m²	
	3,937	11,458		8,664	
Purpose of the valuation	Financial statement purposes				
Intended users of the report	Individual persons and entities	related to customer, a	auditors and :	financial	
	institutions				
Applied valuation standards	The Market Value is determine applied on the local market an Standards EVS - 875) prepar which based on the Internation methodology used in the Va Institution of Chartered Surve Book".	I the national valuation ed by the Estonian As al Valuation Standards uation Report corres	n standards (ssociation of s (IVS). The to ponds the p	Estonian Valuatior Valuators (EKHÜ) erms and valuatior rinciples of Roya	
Special assumptions, instructions or departures	-				
Inspection date	January 04, 2018 (interior and exterior)				
Date of valuation	December 31, 2017				
Date of the valuation report	January 09, 2018				
Results found					
Market Value	EUR 13,240,000 Thirt	en million two hundr	ed and forty	thousand Euros	
VAT	Stated value does NOT include	value added tax (VAT	Γ)		

Method of Valuation: The Market Value is determined using the Income Approach, which is applied through Discounted Cash Flow method. Another alternative approach to valuation - Sales Comparison Approach, is not used in current report due the lack of comparable respectable transactions with open rent-roll data that have occurred in the local markets recently.

The Market Value valuation is based on the analysis of the information provided by the Client. The contents of this Valuation Report are intended to be confidential to the addressees and for the specific purpose stated. Consequently, and in accordance with current practice, no responsibility is accepted to any other party in respect of the whole or any part of its contents. Before the Valuation Certificate or Report or any part of its contents are reproduced or referred to in any document, circular or statement or disclosed orally to a third party, our written approval as to the form and content of such publication or disclosure must first be obtained. For avoidance of doubt, such approval is required whether this firm is referred to by name and whether or not our Valuation Report is combined with others.

P. 5 | COLLIERS ESTONIA

VALUATION REPORT NO. 01/E/18

The conditions, assumptions and limiting factors listed in the valuation report are an integral part of the report. Presented results, opinions and conclusions should be considered only in the context of the valuation report as a whole.

Additional information, including documents and information provided to the Valuer that is not included in the report, as well as further explanations to calculations and conclusions are available upon request.

The property was inspected and report was prepared by Aleksander Sibul, MRICS, Certified Valuer No. 116137.

The valuation may not be used for needs of other legal or physical persons without our written approval.

Probability of changes

The value stated in the report was estimated as of the presumptive data. Constantly changing market situation, banks' lending and country's economic, social and political conditions, as well as properties physical conditions have varying effects on the real property value. Even after the passage of a relatively short or mid-term period of time, property value may change substantially and require a review based on differing market conditions.

Compiled by:

Verified by:

Maile Oia

Certified Valuer No. 095309

CEO.

Aleksander Sibul, MRICS Head of valuation Certified Valuer No. 116137

Member of the Estonian Association of Valuers Member of Royal Institute of Chartered Survivors Colliers International Advisors OÜ Member of the Estonian Association of Valuers Colliers International Advisors OÜ

Date of valuation report: January 09, 2018

P. 6 | COLLIERS ESTONIA

EXECUTIVE SUMMARY

Client	BH Lincona OÜ		(reg. No. 12127485)	
Valuer	Colliers International Advisors OÜ (reg. No. 11330404) Within the framework of this assignment, Colliers International Advisors has acted for the Client as an external Valuer.			
Agreement with client	Written order by email	approved	December 01, 2017	
Owner of Subject Property	BH Lincona OÜ		(reg. No. 12127485)	
Subject Property	Real property interests			
General description	Office building with supporting co	ommercial premis	es.	
Property units	1			
Property brand name	Lincona			
Address	Property cadastral number	Land Book Rea Property No.	al Legal share	
Pärnu road 139a, Tallinn	78401:118:0132	n/a 1	1/1	
Detailed property structure	See "Description of the Object" S	ection of the valu	ation report	
Land tenure	Freehold			
Type of use	Current use		Alternative use	
	Entertainment / leisure / retail		-	
Property key parameters	Physical share of Land, m ²	Net building ar m²	rea, Net leasable area, m²	
	8,008	22,996,7 ²	10,870	
Purpose of the valuation	Financial statement purposes			
Intended users of the report	Individual persons and entities related to customer, auditors and financial institutions			
Applied valuation standards	The Market Value is determined as applied on the local market Valuation Standards EVS - 875) p (EKHÜ), which based on the Inte and valuation methodology used ii of Royal Institution of Chartere Standards "Red Book".	and the national repared by the Es ernational Valuation In the Valuation Re	valuation standards (Estoniar stonian Association of Valuators on Standards (IVS). The terms port corresponds the principles	
Special assumptions, instructions or departures	It assumes that there are no physical changes were done with the property between the date of valuation and date of inspection.			
Inspection date	January 04, 2018 (interior and exterior)			
Date of valuation	December 31, 2017			
Date of the valuation report	January 05, 2018			
Results found				
Market Value	EUR 16,050,000 Sixteen m	illion and fifty the	ousand Euros	
VAT	Stated value does NOT include va	alue added tax (V)	AT)	
Notes to results	-			

Method of Valuation: The Market Value is determined using the Income Approach, which is applied through Discounted Cash Flow method. Another alternative approach to valuation - Sales Comparison Approach, is not used in current report due the lack of comparable respectable transactions with open rent-roll data that have occurred in the local markets recently.

The Market Value valuation is based on the analysis of the information provided by the Client. The contents of this Valuation Report are intended to be confidential to the addressees and for the specific purpose stated. Consequently, and in accordance with current practice, no responsibility is accepted to any other party in respect of the whole or any part of its contents. Before the Valuation Certificate or Report or any part of its contents are

¹ New cadaster unit has been composed in 2016, the property registration is under the process that is not yet finilized. Thus, the property registration / identification code is not yet issued.
 ² Includes parking house.

P. 5 | COLLIERS ESTONIA

VALUATION REPORT NO. 02/E/18

reproduced or referred to in any document, circular or statement or disclosed orally to a third party, our written approval as to the form and content of such publication or disclosure must first be obtained. For avoidance of doubt, such approval is required whether this firm is referred to by name and whether or not our Valuation Report is combined with others.

The conditions, assumptions and limiting factors listed in the valuation report are an integral part of the report. Presented results, opinions and conclusions should be considered only in the context of the valuation report as a whole.

Additional information, including documents and information provided to the Valuer that is not included in the report, as well as further explanations to calculations and conclusions are available upon request.

The property was inspected and report was prepared by Aleksander Sibul, MRICS, Certified Valuer No. 116137 and verified by Maile Oja, Certified Valuer No. 095309.

The valuation may not be used for needs of other legal or physical persons without our written approval.

Probability of changes

The value stated in the report was estimated as of the presumptive data. Constantly changing market situation, banks' lending and country's economic, social and political conditions, as well as properties physical conditions have varying effects on the real property value. Even after the passage of a relatively short or mid-term period of time, property value may change substantially and require a review based on differing market conditions.

Compiled by:

Verified by:

Aleksander Sibul, MRICS Head of valuation Certified Valuer No. 116137 Maile Oja CEO, Certified Valuer No. 095309

Member of the Estonian Association of Valuers Member of Royal Institute of Chartered Survivors Colliers International Advisors OÜ Member of the Estonian Association of Valuers Colliers International Advisors OÜ

Date of valuation report: January 09, 2018

P. 6 | COLLIERS ESTONIA

VALUATION REPORT NO. 03/E/18

EXECUTIVE SUMMARY

Client	Pirita Center OÜ	(re	g. No. 12992834)
Valuer	Colliers International Advisors Within the framework of this as for the Client as an external Va	signment, Colliers Interr	national Advisors has acte
Agreement with client	Written order by e-mail		cember 01, 2017
Owner of Subject Property	Pirita Center OÜ		g. No 12992834)
Subject Property	Shopping centre		
General description	Shopping center including hype	rmarket format grocerv	store, entertainment and
···· / ·	leasure, catering area, fitness o	- ,	
Property units	Apartment ownership (real pro		
Property brand name	Piirita Center		
Address	Property cadastral number	Land Book Real	Legal share
		Property No.	
Merivälja Rd. 24, Tallinn	78402:202:3080	6406050	64544/65742
Detailed property structure	See "Description of the Proper		ion report
Land tenure	Freehold	,	
Type of use	Current use	All	ernative use
Type of use	Retail/Entertainment/service	-	
Property key parameters	Physical share of Land,	Net building area,	Net leasable area.
rioperty key parameters	m^2	m²	m^2
	5,516	6.574.2	5.492
Purpose of the valuation	Financial statement purposes	0,014.2	0,772
Intended users of the report	Individual persons and entities	related to customer, au	litors and financial
intended users of the report	institutions	related to customer, aut	intors and interictat
	as applied on the local market Valuation Standards EVS - 875 (EKHÜ), which based on the Ir and valuation methodology used of Royal Institution of Chartet Standards "Red Book".) prepared by the Estonia hternational Valuation S I in the Valuation Report	an Association of Valuator tandards (IVS). The term corresponds the principle
Special assumptions, instructions or departures	 Valuation is based on tenancy schedule provided by Client; valuation is made with assumption that provided tenancy schedule is valid and there are no ongoing lease renegotiations on the date of valuation, except those which information were provided to Valuers. 		
Inspection date	January 05, 2018 (interior and exterior)		
Date of valuation	December 31, 2017		
Date of the valuation report	January 09, 2018		
Results found			
Market Value	EUR 11,630,000 Eleven	million six hundred and	thirty thousand Euros
VAT	Stated value does NOT include	value added tax (VAT)	
Notes to results accuracy	Due to nature and volume of the Subject Property and valuation approach, the accuracy class of the Market Value of the Subject Property can be considered as an average or ca +/- 10%.		
Notes to liquidity	Value level of the Subject Property is in Estonian real estate market context rather high, which has a lowering influence on the property's liquidity (limited range of potential investors). Still, considering the type and location of the property, the Property's liquidity is estimably currently average.		
Notes on time of exposition	Based on recent market tran discussion with market particip	sactions with commerc	and the second sec

P. 5 | COLLIERS ESTONIA

VALUATION REPORT NO. 03/E/18

stated opinion of Market Value would have required an exposure time of approximately up to 8 – 16 months. Furthermore, a marketing period of at least 6 months is currently warranted for Subject Property.

Method of Valuation: The Market Value is determined using the Income Approach, which is applied through Discounted Cash Flow method. Another alternative approach to valuation - Sales Comparison Approach, is not used in current report due the lack of comparable respectable transactions with open rent-roll data that have occurred in the local markets recently.

The Market Value valuation is based on the analysis of the information provided by the Client. The contents of this Valuation Report are intended to be confidential to the addressees and for the specific purpose stated. Consequently, and in accordance with current practice, no responsibility is accepted to any other party in respect of the whole or any part of its contents. Before the Valuation Certificate or Report or any part of its contents are reproduced or referred to in any document, circular or statement or disclosed orally to a third party, our written approval as to the form and content of such publication or disclosure must first be obtained. For avoidance of doubt, such approval is required whether this firm is referred to by name and whether or not our Valuation Report is combined with others.

The conditions, assumptions and limiting factors listed in the valuation report are an integral part of the report. Presented results, opinions and conclusions should be considered only in the context of the valuation report as a whole.

Additional information, including documents and information provided to the Valuer that is not included in the report, as well as further explanations to calculations and conclusions are available upon request.

The property was inspected, and report was prepared by Aleksander Sibul, MRICS, Certified Valuer No. 116137.

The valuation may not be used for needs of other legal or physical persons without our written approval.

Probability of changes

The value stated in the report was estimated as of the presumptive data. Constantly changing market situation, banks' lending and country's economic, social and political conditions, as well as properties physical conditions have varying effects on the real property value. Even after the passage of a relatively short or mid-term period of time, property value may change substantially and require a review based on differing market conditions.

Compiled by:

Verified by:

Aleksander Sibul, MRICS Head of valuation Certified Valuer No. 116137

Member of the Estonian Association of Valuers Member of Royal Institute of Chartered Survivors Colliers International Advisors OÜ Maile Oja CEO, Certified Valuer No. 095309

Member of the Estonian Association of Valuers Colliers International Advisors OÜ

Date of valuation report: January 09, 2018

P. 6 | COLLIERS ESTONIA

The Issuer
BALTIC HORIZON FUND

Tornimäe 2, 10145 Tallinn, Estonia www.baltichorizon.com

Management Company NORTHERN HORIZON CAPITAL AS

Tornimäe 2, 10145 Tallinn, Estonia www.nh-cap.com

Sole Bookrunner

Gedimino ave. 12, LT-01103 Vilnius, Lithuania www.seb.lt

Legal Advisor to the Management Company SORAINEN AS

Kawe Plaza, Pärnu mnt 15, 10141 Tallinn, Estonia www.sorainen.com

Agent INTERTRUST (SWEDEN) AB

Box 162 85, 103 25 Stockholm, Sweden www.intertrust.com